

Vonysha Goodwin

Jefferson County Treasurer

TREASURER'S CERTIFICATION

I, Vonysha Goodwin, Treasurer of Jefferson County, Arkansas, do hereby certify that the following report is true and correct to the best of my knowledge and belief.

Vonusha	Stodeven	, Subscribed and sworn to before me
this the <u>and</u>	day of <u>Jeb</u>	<u>ruary</u> , 2021.

JEFFERSON COUNTY TREASURER'S REPORT Financial Highlights

January, 2021

** NEW COLUMN

		1/1/2021	1/31/2021	1/31/2020	2021	2020	DIFF(-)+ AT A GLANCE
1	ALL FUNDS COMBINED						ATA GENTLE
2 3 4 5	EXPENDITURES	16,568,741.33	16,485,079.25 7,843,288.01 7,926,950.09	10,669,827.80 7,726,295.16 7,859,424.83	7,843,288.01 7,926,950.09	7,726,295.16 7,859,424.83	116,992.85 67,525.26
G							
8 9 10 11		3,498,583.94 10,517,712.00 9,140,367.35	3,160,325.83 10,517,712.00 9,140,367.35 868,916.47 1,207,174.58 386,257.38	2,464,797.84 9,613,112.00 8,305,318.61 739,792.80 839,200.85 346,482.19	868,916.47 1,207,174.58	739,792.80 839,200.85	129,123.67 367,973.73
	CO. ROAD FUND-2000						
16 17 18 19	BALANCE REVENUE PROJECTIONS APPROPRIATION RECEIPTS EXPENDITURES AVAILABLE FOR APPROPRIATION	2,246,693.85 6,307,100.00 5,228,426.93	2,326,094.01 6,307,100.00 5,228,426.93 365,060.38 285,660.22 447,963.07	1,198,511.69 5,266,800.00 4,497,366.61 415,092.75 525,865.73 242,753.39	365,060.38 285,660.22	415,092.75 525,865.73	(50,032.37) (240,205.51)
	CO. ADULT JAIL FUND-1813						
24 25	BALANCE REVENUE PROJECTIONS APPROPRIATION RECEIPTS	13,418.93 5,000,000.00 4,135,856.97	34,159.01 5,000,000.00 4,135,856.97 232,607.74	77,121.37 3,547,050.00 1,993,187.67 311,975.04	232,607.74	311,975.04	(79,367.30)
27	EXPENDITURES AVAILABLE FOR APPROPRIATION	,	211,867.66 364,143.03	249,531.38 1,199,157.33	211,867.66	249,531.38	(37,663.72)
	DISTRICT COURT FUND-1819)					
32 33 34	BALANCE REVENUE PROJECTIONS APPROPRIATION RECEIPTS EXPENDITURES	4.46 585,000.00 520,734.70	107,133.91 585,000.00 520,734.70 193,686.77 86,557.32	96,250.89 585,000.00 501,566.33 181,440.19 85,190.94	193,686.77 86,557.32	181,440.19 85,190.94	12,246.58 1,366.38
	AVAILABLE FOR APPROPRIATION		5,765.30	24,933.67		,	•
39	JUVENILE JUSTICE FUND-180	3					
41 42	BALANCE REVENUE PROJECTIONS APPROPRIATION	28,613.66 1,224,267.00 1,604,961.85	6.12 1,224,267.00 1,604,961.85	4.97 1,240,742.00 918,722.28			(50.00.00)
44	RECEIPTS EXPENDITURES AVAILABLE FOR APPROPRIATION		59,586.18 88,193.72 <i>0.00</i>	119,048.87 128,997.82 197,945.52	59,586.18 88,193.72	119,048.87 128,997.82	(59,462.69) (40,804.10)
	DETENTION FACILITIES M &	O FUND-3017					
49 50	BALANCE REVENUE PROJECTIONS APPROPRIATION RECEIPTS	2,720,836.80 4,633,000.00 4,135,856.97	2,864,648.71 4,633,000.00 4,135,856.97 .219,303.55	2,009,542.71 2,633,000.00 2,302,200.00 202,298.50	219,303.55	202,298.50	17,005.05
52	EXPENDITURES AVAILABLE FOR APPROPRIATION		75,491.64 33,843.03	4,045.97 <i>67500.00</i>	75,491.64	4,045.97	71,445.67
56	PUBLIC SAFETY SALES TAX FU BALANCE REVENUE PROJECTIONS	JND-1805 995,787.88 2,930,500.00	961,685.85 2,930,500.00	466,626.66 2,680,500.00			
58 59	APPROPRIATION RECEIPTS	2,458,133.94	2,458,133.94 265,602.16	2,285,633.45 205,587.80	265,602.16	205,587.80	60,014.36
61	EXPENDITURES AVAILABLE FOR APPROPRIATION		109,476.49 1 79,316.0 6	187,599.46 126,816.55	109,476.49	187,599.46	(78,122.97)
62 63	INTEREST EARNED-6011		8,800.87	16,481.37	8,800.87	16,481.37	(7,680.50)

Bank Ledger

Jefferson County Treasurer

Jefferson County Treasure Bank Name	Account Num	Last Transaction Date	Balance (1/31/2021)
5001 - Simmons Bank	5001	2/1/2021	4,784,321.81
5003 - Relyance Bank @ .8%	5003	1/29/2021	7,347,239.65
5005 - SFNB Federal Grants A	5005	2/1/2021	1,403,272.49
5021 - SFNB Check/Warrant A	5021	2/1/2021	245.30
5075 - SFNB T-Note; 2/26/202	5075		0.00
5076 - SFNB T-Note; 3/30/21	5076		0.00
5077 - SFNB T-Note; 3/30/21	5077		0.00
5078 - SFNB T-Note; 4/28/21	5078		0.00
5079 - SΓNΒ T-Note; 4/28/23	5079		0.00
5067 - SFNB T-Note; 7/26/24	5067		0.00
5080 - SFNB T-Note; 9/12/202	5080		0.00
5081 - SFNB T-Note; 9/3/2021	5081	1/1/2021	245,000.00
5082 - SFNB T-Note; 9/9/2021	5082		0.00
5083 - SFNB T-Note; 11/15/20	5083	1/1/2021	245,000.00
5084 - SFNB T-Note; 11/15/20	5084	1/1/2021	215,000.00
5085 - SFNB T-Note; 11/15/20	5085	1/1/2021	245,000.00
5086 - SFNB T-Note; 11/19/2	5086	1/1/2021	245,000.00
5087 - SFNB T-Note; 1/18/202	5087	1/1/2021	200,000.00
5088 - SFNB T-Note; 1/18/202	5088	1/1/2021	200,000.00
5089 - SFNB T-Note; 1/31/202	5089	1/1/2021	200,000.00
5090 - SFNB T-Note; 1/28/202	5090	1/1/2021	200,000.00
5091 - SFNB T-Note; 01/31/20	5091	1/1/2021	200,000.00
5092 - SFNB T-Note; 3/28/202	5092	1/1/2021	245,000.00
5093 - SFNB T-Note; 4/21/22	5093	1/1/2021	10,000.00
5094 - SFNB T-Note; 5/12/22	5094		0.00
5095 - SFNB T-Note; 5/16/22	5095	1/1/2021	200,000.00
5096 - SFNB T-Note; 5/19/22	5096	1/1/2021	55,000.00
5097 - SFNB T-Note; 12/2/202	5097	1/1/2021	245,000.00
			Tot: \$16,485,079.25

Page 1 of 1 Printed: 2/2/2021 10:58:29 AM

3001 *Collectors Auto Fund	3000 * Co. Treasurers Automation Fund	2003 County Wholesale Fuel Tax	2000 * County Road	1910 **Tri-Co Drug Task Force Seized Assets	1901 ** Fins & Truancy Grant Fund	1900 ** Tri-Co Drug Task Force Grant Fund	1819 * District Court Fund	1818 * Jeff Co Unemploy Insurance	1817 * Jeff Co Workers Comp	1816 Stop-Loss Insurance	1815 * Jeff Co Hosp Insurance	1814 Jeff Co Emergency Reserve Fund	1813 * Jeff. Co. Adult Jail Fund	1812 * Solid Waste	1811 * Postage Fund	1810 * Jury Fees Fund	1809 * FINS & Truancy Fund	1808 * Environmental Enforcement Officer	1807 RMC - District Court	1806 * Jeff Co Adult Jail Medical Fund	1805 * Sales Tax/Public Safety Fund	1804 * Solid Waste Contract Fund	1803 * Juvenile Justice Center	1802 County Casino Revenue	1801 Mtg Revenue Bond	1006 **Coronavirus Relief Cares ACT	1005 *Coronavirus Relief Fund	1000 * County General Fund	Fund - Revenue Code	Parameters: Date Range:	(
	und			d Assets		it Fund						ind						Officer		ď.						7				1/1/2021-1/31/2021	
290,456.83	107,954.16	240,019.07	2,246,693.86	111,032.57	1,723.01	57,941.91	4,46	464.15	17,552.84	2,436.21	12,635.38	404,234.36	13,418.93	170,000.14	3,940.88	3,056.14	77,158.13	4,667.85	0.00	49,621.02	995,787.88	0.18	28,613.66	0.00	13,615.44	1,171,331.90	13,608.35	5,498,583.94	Beginning Balance		
0.00	0.00	19,389.49	241,747.71	0.00	100,000.00	4,088.64	119,296.00	0.00	0.00	0.00	4,909.78	132.40	33,823.78	235,388.59	0.00	0.00	4,729.94	43,000.00	23,206.65	0.00	223,800.02	0.00	11,183.22	72,672.00	0.00	0.00	0.00	148,094.26	Cash Receipts	Selected Funds:	•
0.00	0.00	0.00	0,00	0.00	0.00	0.00	728.75	0.00	0.00	0.00	0.00	0.00	63.24	0.00	0.00	250.00	0.00	0.00	0.00	0.00	0.00	0.00	0.00	0.00	0.00	0.00	0.00	64,353.15	Void Checks	: 141	
165.10	55,33	0.00	1,329.82	0.00	0.00	0.00	134,038.77	0.27	10.11	0.00	8.08	53,413.92	198,783.96	117.35	0.00	0.90	41.28	21.78	0.00	28.59	528.30	0.00	48,402.96	0.00	0.00	0.00	0.00	230,524.99	Transfer In	Summary	
0.00	0.00	0.00	128,779.34	0.00	0.00	0.00	0.00	0.00	0.00	0.00	0,00	0.00	0.00	0.00	0.00	0.00	0.00	0.00	0.00	0,00	0.00	0.00	0.00	0.00	0.00	0,00	0.00	490,769.10	Transfer Tax Transfer In In	Ą	•
0.00	0.00	0.00	0.00	0.00	0.00	0.00	0.00	0.00	0.00	0.00	0.00	0,00	0.00	0.00	0.00	0.00	0.00	0.00	0.00	0.00	0.00	0.00	0.00	0.00	0.00	0.00	0.00	0.00	Com Earned		,
0.00	0.00	0.00	(6,796.49)	0.00	0.00	0.00	(59,648.00)	0.00	0.00	0.00	(357.18)	0.00	0.00	0.00	0.00	0.00	0.00	0.00	0.00	0.00	0.00	0.00	0.00	0.00	0.00	0.00	0.00	(471.88)	Void Receipts V		
(8,298.55)	(20,610.14)	0.00	(278,463.44)	0.00	(1,921.92)	(1,777.39)	(87,285.23)	0.00	0.00	0.00	(1,842.70)	0.00	(211,213.57)	(23,196.04)	0.00	(2,275.00)	(13,667.95)	(4,410.92)	0.00	0.00	(137,508.13)	0.00	(88,051.10)	0.00	0.00	(45,511.29)	0.00	(1,218,311.41)	Void Receipts Warrants Paid		
0.00	0.00	0.00	0.00	0.00	0.00	0.00	0.00	0.00	0.00	0.00	0.00	0.00	0.00	0,00	0.00	0.00	0.00	0.00	0.00	0.00	(116,435.65)	0.00	0.00	(71,218.56)	0.00	0.00	0.00	(42,004.00)	Transfer Out		
0.00	0.00	0.00	0.00	0.00	0.00	0.00	0.00	0.00	0.00	0.00	0,00	0,00	0.00	0.00	0.00	0.00	0.00	0.00	0.00	0,00	0.00	0.00	0.00	0.00	0.00	0.00	0.00	0.00	Tax Transfer Out		
(3.30)	(1.11)	(387.79)	(7,164.00)	0.00	0.00	0.00	(0.84)	(0.01)	(0.20)	0.00	(0.16)	0.00	(677.33)	(4,710.12)	0.00	(0.02)	(0.83)	(0.44)	0.00	(0.57)	(4,486.57)	0.00	(142.62)	(1,453,44)	0.00	0.00	0.00	(11,103.07)	Com Charged		
0.00	0.00	0.00	(32.78)	0.00	0.00	0.00	0.00	0.00	0.00	0.00	0.00	0.00	(40.00)	0.00	0.00	0,00	0.00	0.00	(23,206.65)	0.00	0,00	0,00	0.00	0.00	0.00	0.00	0.00	(109.25)	Other Checks		
282,320.08	87,398.24	259,020.77	2,326,094.01	111,032.57	99,801.09	60,253,16	107,133.91	464.41	17,562.75	2,436.21	15,353.20	457,780.68	34,159.01	377,599.92	3,940.88	1,032.02	68,260.57	43,278.27	0.00	49,649.04	961,685.85	0.18	6.12	0.00	13,615.44	1,125,820.61	13,608.35	3,160,325.83	Ending Balance		

2/1/2021 11:22 AM Report Code: 3 - Full

3412 1st Div Crt Ct Jury Assess Fee	3411 * Economic Development Sales Tax	3410 Judicial Enhancement	3409 Jail Operation Fund	3406 * Insurance Reimbursement Fund	3405 9-1-1 CMRS Fund	3404 9-1-1 Emergency Sys Reserve	3403 * MECA (Metro Emer Comm Assn)	3402 * Reserve Fund-Rural Fire Protection	3401 * Juvenile Justice Education	3042 Assessor's Late Assessment Fee Fund	3039 Circuit Clerk Commission Fund	3036 *Recycling Fund	3032 Juvenile Ct Representation	3031 Circuit Ct Juve Div/Juve Pro Fee Fund	3028 * Adult Drug Ct Fund	3027 District Court Cost	3026 *Indigent Criminal Defense Fund	3025 * Pros Atty Victim Witness	3022 * Emergency Vehicle Fund	3020 * Emergency 9-1-1 Fund	3019 * Boating Sity & Enforcement	3017 Detention Facilities M & O Fund	3012 Child Support Cost Fund	3008 * Co Library	3006 *Recorders Cost Fund	3005 County Clerks Cost Fund	3004 Assessor's Amendment 79 Fund	3002 * Circuit Court Automation Fund	Fund - Revenue Code	Parameters: Date Range: 1/1/2021-1/31/2021	
0.00	0.00	0.00	-27,559.79	9,671.59	858,583.86	13,882.67	58,790.14	60,010.00	582,575.13	7,499.78	3,489.56	50,051.37	4,904.6C	455.33	39,175.18	63,446.78	226,079.92	208,396.94	4,760.94	1,876.61	8,698.82	2,720,836.8C	5,711.82	1,293,856.72	331,118.83	14,637.71	66,758.72	3,098.79	Beginning Balance		
0.00	0.00	0.00	10,527.23	0.00	0.00	0.00	0.00	0.00	0.00	0.00	193.00	2,531.21	0.00	1,993.75	115.00	1,189.82	4,369.73	1,938.71	345.00	27,469.98	254.24	217,734.88	32.00	0,00	28,139.00	866.05	20,151.89	886.25	Cash Receipts	Selected Funds:	,
0.00	0.00	0.00	0.00	0,00	0.00	0.00	2,267.20	0.00	0.00	0.00	0.00	740.00	0.00	0.00	0.00	0.00	0,00	20.30	0.00	0.00	0.00	0.00	0.00	0.00	0.00	0.00	0.00	0.00	Void Checks	141	
0.00	0.00	0.00	110.25	0.00	466.03	8.00	144,155.72	0.00	324.69	0.00	2.10	26.63	0.00	1.17	22.60	2,526.95	337.54	2,631.79	2.85	5.42	4.99	1,568.67	0.00	751.71	146.33	8.83	45.31	2.19	Transfer In	√Summary	
0.00	0.00	0.00	0.00	0.00	0.00	0.00	0,00	0.00	0,00	183.50	0.00	0.00	0.00	0.00	0.00	0.00	0.00	0.00	0.00	0.00	0.00	0.00	0.00	45,179.86	0.00	0.00	0.00	0.00	Transfer Tax Transfer	ą	
0.00	0.00	0.00	0.00	0.00	0.00	0.00	0.00	0.00	0.00	0.00	0.00	0.00	0.00	0,00	0.00	0.00	0.00	0.00	0.00	0.00	0.00	0.00	0.00	0.00	0.00	0,00	0.00	0.00	Com Earned		
0.00	0.00	0.00	0.00	0,00	0.00	0.00	0.00	0.00	0.00	0.00	0.00	0.00	0.00	0.00	0.00	0.00	0.00	0.00	0.00	0.00	0.00	0.00	0.00	0.00	0.00	0.00	0.00	0.00	Void Receipts W		
0.00	0.00	0.00	0.00	0.00	0.00	0.00	(198,374.78)	0.00	(54,736.60)	0.00	0.00	(12,740.75)	0.00	0.00	(171.31)	0.00	(4,167.19)	(1,107.95)	0.00	0.00	(349.65)	0,00	0.00	0.00	(7,885.44)	0.00	0.00	0.00	Void Receipts Warrants Paid		
0.00	0.00	0.00	(127,635.96)	0.00	(73,333.37)	0.00	0.00	0.00	0.00	(568.54)	0.00	0,00	0.00	0.00	0.00	(65,957.89)	0.00	0.00	0.00	(28,797.19)	0.00	(71,105.57)	0.00	0.00	(150,039.00)	0.00	(9,288.03)	0.00	Transfer Out		
0.00	0.00	0,00	0.00		0.00					0.00								0.00					0.00			0.00	0.00	0.00	Tax Transfer Out		
0.00	0.00	0 0.00	(2)	_				_		(3.67)																	_	(17.70)	Com Charged		
0.00	0.00	0.0	0.00								0,00			0.00						0.00				0.00					Other Checks	! :	
0.00	0.00	0.00								7,111.07														-		_	_		Ending Balance		

2/1/2021 11:22 AM Report Code: 3 - Full

6407 Delinquent Lot Clearance	6400 Advance Tax Collector	6017 Co Sheriff's Office Fund	6016 County Fire Protection Premium Tax Fund	6013 Common School - Unapportioned	6011 Interest Earned	6010 Jefferson Co. Admin Of Justice	6009 * Law Library	6007 State Land Redemption	6005 Delinquent Real Estate Tax	6004 Delinquent Personal Tax	6003 Property Tax Relief Fund	6002 10% Holdback	6000 Treasurer's Commission	5800 Co Library - Capt Imp	4801 * Jeff Co Courthouse Bldg	4800 * Jeff Co Construction	3520 * Tucker Community Grant Fund	3519 *Coronavirus Emergency Supp Funding (C	3512 *E-Waste Grant Fund	3510 * Recycling Res Recovery Grant Fund	3509 *Justice Equitable Sharing Program Grant	3508 * Organized Crime Enf (Old LLEBG)	3507 *Treasury Equitable Sharing Grant [⇔] rogram	3506 **Fire Prevention & Safety Fund	3505 ** JC Drug Ct Accountability Grnt Fund	3502 * Victims Of Crime Fund	3501 * Courthouse Sec Fund	3414 Waste Tire Folty Closure Cost Fund	Fund - Revenue Code	Parameters: Date Range: 1/1.2021-	1
0.00	0.00	0.00	0.00	0.00	0.00	2,576.66	103,929.21	0.00	0.00	0.00	0.00	0.00	0.00	0.00	530.85	8.71	2,917.00	0.00	0.00	6,739.93	13,846.50	91,152.73	m 0.00	0.68	4,642.95	28,460.99	9.49	3,740.00	Beginning Balance	1/1.'2021-1/31/2021	
0.00	3,397,127.70	20,244.05	3,613.05	354,65	8,800.87	11,441.00	5,491.40	42,218.40	0.00	0.00	120,142.35	0.00	0.00	0.00	0,00	0.00	0.00	0.00	0.00	63,225.93	5,115.26	152.94	0.00	0.00	1,721.43	16,782.33	0.00	0.00	Cash Receipts	Selected Funds:	,
0.00	0.00	0.00	0.00	0.00	0.00	0.00	0.00	0.00	0.00	0.00	0.00	0.00	0.00	0.00	0.00	0.00	0.00	0.00	0.00	0.00	0.00	0.00	0.00	0.00	0.00	0.00	0.00	0.00	Void Checks	:: 141	
0.00	0.00	0.00	0.00	0.00	0.00	0.00	378.71	0.00	0.00	0.00	0.00	0.00	0.00	0.00	0.31	0.01	0.00	0.00	0.00	0.00	0.00	0.00	0.00	0.00	0.00	0.00	0.01	0.00	Transfer T	☑ Summary	
13.92	0.00	0.00	0.00	0.00	0.00	0.00	0.00	0.00	241,260.32	261,801.47	0.00	0.00	0.00	8,027.77	0,00	0.00	0.00	0.00	0.00	0.00	0.00	0.00	0.00	0.00	0.00	0.00	0.00	0.00	Transfer Tax Transfer	7	
0.00	0.00	0.00	0.00	0.00	0.00	0.00	0.00	0.00	0.00	0.00	0.00	0.00	45,190.13	0.00	0.00	0.00	0.00	0.00	0.00	0.00	0.00	0.00	0.00	0.00	0.00	0.00	0.00	0.00	Com Earned		
0.00	0.00	0.00	0.00	0.00	(543.28)	0.00	0.00	0.00	0.00	0.00	0.00	0.00	0.00	0.00	0.00	0.00	0.00	0.00	0.00	0.00	0.00	0.00	0.00	0.00	0.00	0.00	0.00	0.00	Void Receipts Warrants Paid		
0.00	0.00	0.00	0.00	0.00	0.00	0.00	(4,742.83)	0.00	0.00	0,00	0.00	0.00	0.00	0.00	0.00	0,00	0.00	0.00	0.00	0.00	0.00	0.00	0.00	0.00	0.00	(19,146.26)	0.00	0.00	arrants Paid		
0.00	0.00	0.00	0.00	0.00	(8,257.59)	(11,280.04)	0.00	0.00	0.00	0.00	0.00	0.00	(45,190.13)	0.00	0.00	0.00	0.00	0.00	0.00	0.00	0,00	0.00	0.00	0.00	0.00	0.00	0.00	0.00	Transfer Out		
(13.92)	(3,397,127.70)							(42,218.40)																		0.00	0.00	0.00	Tax Transfer Out		
0.00	0.00	0.00	0.00	0.00	0.00	(228.82)	(111.04)	0.00	0.00	0.00	0.00	0.00	0.00	(160.56)	(0.01)	0.00	0.00	0.00	0.00	0.00	0.00	0.00	0.00	0.00	0.00	0.00	0.00	0.00	Com Charged		
0.00	0.00	(20,244.05)	(3,613.05)	0.00	0.00	(2,508.80)	0.00	0,00	0.00	0.00	0.00	0.00	0,00	(7,867.21)	0.00	0.00	0.00	0.00	0.00	0.00	0.00	0.00	0.00	0.00	0.00	0.00	0.00	0.00	Other Checks		
0.00	0.00	0.00	0.00	0.00	0.00	0.00	104,945.45	0.00	0.00	0.00	0.00	0.00	0.00	0.00	531.15	8.72	2,917.00	0.00	0.00	68,965.86	18,961.76	91,305.67	0.00	0.68	6,364.38	26,097.06	9.50	3,740.00	Ending Balance		


Parameters: Date Range: 1/1/2021-1/31/2021 General Ledger Balances by Fund -- Month 1 (FY2021) Selected Funds: 141 Summary

2/1/2021 11:22 AM Report Code: 3 - Full

6802 Drainage District #7	6801 Drainage District #4	6800 Cousart Bayou	6760 Arkansas Co SD 1	6750 Humphrey-DeWitt SD	6740 White Hall SD 27	6730 Watson Chapel SD 24	6720 Altheimer Unified SD 22	6710 Dollarway SD 2	6700 Pine Bluff SD 3	6661 White Hall - Road	6660 White Hall - General	6650 Wabbaseka - General	6640 Sherrill - General	6631 Redfield - Road	6630 Redfield - General	6620 Humphrey - General	6611 Altheimer - Road	6610 Altheimer - General	6606 Pine Bluff Lib - Capt Imp	6605 Pine Bluff - Bonds	6604 Pine Bluff - Firemen	6603 Pine Bluff - Policemen	6602 Pine Bluff - Library	6601 Pine Bluff - Road	6600 Pine Bluff - General	6410 Tax Protest Fund	6409 Delinquent Improvement Tax	6408 Delinquent Utility Tax	Fund - Revenue Code
0.00	0.00	9,00	0.00	0.00	0.00	0.00	0.00	0.00	0.00	0.00	0.00	0.00	0.00	0.00	0.00	0.00	0.00	0.00	0.00	0.00	0.00	0.00	0.00	0.00	0.00	0.00	0.00	0.00	Beginning Balance
0.00	0.00	0.00	0.00	38,693.03	1,258,908.75	605,760.70	0.24	504,389.59	1,481,455.21	0,00	0.00	0.00	0.00	0.00	0.00	0.00	0.00	0.00	0.00	0.00	0.00	0.00	0.00	0.00	0.00	0.00	0.00	0.00	Cash Receipts
0,00	0.00	0.00	0.00	0.00	126,399.50	0.00	0.00	0.00	0.00	0.00	0.00	0.00	0.00	0.00	0.00	0.00	0.00	0.00	0.00	0.00	0.00	0.00	0.00	0.00	0.00	0.00	0.00	0.00	Void Checks
0.00	0.00	0.01	0.00	5.29	24.22	10,11	0.01	10.77	37.91	0.33	1.09	0.00	0.01	0.03	0.11	0.03	0.02	0.08	0.00	0.00	1.29	1.29	2.13	1.95	6.59	0.00	0.00	0.00	Transfer 1
7.28	0.00	24.78	0.00	32,266,26	646,545.93	499,078.95	22.27	290,576.34	961,672.32	9,818.99	32,729.60	613.46	283.25	2,199.82	7,332.58	1,042.35	839.97	2,799.66	87,633.29	0,00	29,817.85	29,817.85	48,058.12	44,831.44	149,797.07	0.00	10,635.65	0,00	Tax Transfer In
0.00	0.00	0.00	0.00	0.00	0.00	0.00	0.00	0.00	0.00	0.00	0.00	0.00	0.00	0.00	0.00	0.00	0.00	0.00	0.00	0.00	0.00	0.00	0,00	0.00	0.00	0.00	0.00	0.00	Com Earned
0.00	0.00	0.00	0.00	(15,448.99)	(453,882.46)	(134,708.84)	(0.12)	(176,395.55)	(498,298.30)	0.00	0.00	0.00	0.00	0.00	0.00	0.00	0.00	0.00	0.00	0.00	0.00	0.00	0.00	0.00	0.00	0.00	0.00	0.00	Void Receipts W
0.00	0,00	0.00	0.00	(23,244,04)	(805,026.29)	(471,051.86)	(0.12)	(327,994.04)	(983,156.91)	0,00	0.00	0.00	0.00	0.00	0.00	0.00	0.00	0,00	0,00	0.00	0.00	0.00	0.00	0.00	0.00	0.00	0.00	0.00	Void ceipts Warrants Paid Transfer Out
0.00	0.00	0.00	0.00	0,00	0.00	0.00	0.00	0.00	0.00	0.00	0.00	0.00	0,00	0.00	0.00	0.00	0.00	0.00	0.00	0.00	0.00	0,00	0.00	0.00	0.00	0.00	0.00	0.00	Transfer Out
0.00	0.00	0.00	0.00	0.00	0.00	0.00	0.00	0.00	0.00	0.00	0.00	0.00	0.00	0.00	0.00	0.00	0.00	0.00	0.00	0.00	0.00	0.00	0,00	0.00	0.00	0.00	(10,635.65)	0.00	Tax Transfer Out
(0.01)	0.00	(0.03)	0.00	(80.68)	(1,616.41)	(1,247.72)	(0.05)	(726.47)	(2,404.28)	(24.55)	(81.83)	(1.53)	(0.71)	(5.50)	(18.33)	(2.60)	(2.10)	(7.00)	(219.09)	0.00	(74.54)	(74.54)	(120.16)	(112.08)	(374.52)	0.00	0.00	0.00	Com Charged
0.00	0.00	(24.75)	0.00	(32,185.59)	(771,329.08)	(497,831.26)	(22.22)	(289,849.90)	(959,268.13)	(9,794.44)	(32,647.77)	(611.93)	(282.54)	(2,194.32)	(7,314.25)	(1,039.75)	(837.87)	(2,792.66)	(87,414.20)	0.00	(29,743.31)	(29,743.31)	(47,937.97)	(44,719.36)	(149,422.57)	0.00	0.00	0.00	Other Checks
7.27	0.00	0.01	0.00	5.28	24.16	10.08	0.01	10.74	37.82	0.33	1.09	0.00	0.01	0.03	0,11	0,03	0.02	0.08	0.00	0.00	1.29	1.29	2.12	1.95	6.57	0.00	0.00	0.00	Ending Balance

2/1/2021 11:22 AM Report Code: 3 - Full

	Totals for All Emile	6829 Southeast FD Commercial	6828 Southeast FD Residential	6827 Linwood Moscow FD Commercial	6826 Linwood Moscow FD Residential	6825 Long Lake Drn Dst	6824 Village At Redfield Project	6823 Sewer Improvement Dst #39	6822 Country Estates POI Dist	6821 Bayou Meto Water Mgmt Imp Dist	6820 Waterloo Drainage Dst	6819 Timber Tax	6818 Suburbia Sewer Imp #11	6817 Sub Dst 1 - Bradley Slough	6815 Sait Bayou Drainage Dst	6814 Plum Bayou Irrigation Dst	6813 Plum Bayou Levee Dst	6812 Pinewood Sewer Imp Dst	6811 New Gascony Levee Dst	6810 Levee District #3	6808 Harding Drainage Imp Dst	6807 Grady-Gould Watershed	6806 Frenchtown-Auburn Levee	6805 Flat Bayou Drainage Dst	6804 Five Forks Drainage Dst	6803 Farrelly Lake Levee Dst	Fund - Revenue Code	Parameters: Date Range: 1
16,568,741.33		0.00	0.00	0.00	0.00	0.06	0.00	0.00	0.00	0.00	0.00	0.00	8,703.98	0.00	0.00	0.00	0.00	0.00	0.00	0,00	0.00	0.00	0.00	0.00	0.00	0.00	Beginning Balance	1/- '2021-1/31,2021
	\$9,189,839.10	0.00	0.00	0.00	0.00	0.00	0.00	0.00	0.00	0.00	0.00	0.00	0.00	0.00	0.00	0.00	0.00	0.00	0.00	0,00	0.00	0.00	0.00	0.00	0.00	0.00	Cash Receipts	Selected Funds:
\$198,229.48		0.00	0.00	0.00	0.00	0.00	0,00	0.00	0.00	3,407.34	0.00	0.00	0.00	0.00	0,00	0.00	0.00	0.00	0.00	0.00	0.00	0.00	0.00	0.00	0.00	0.00	Void Checks	141
€9	\$821,111.52	0.00	0.00	0.00	0.00	0.00	0,00	0.00	0.00	1.52	0.00	0.08	5.08	0.01	0.43	0.00	0.64	0.00	0.00	0.00	0.09	0.00	0.06	0.01	0.00	0.01	Transfer Tax Transfer In in	Summary
\$4,073,554.46		200.00	120.00	0.00	140.00	0.00	0.00	0.00	0.00	3,410.63	8.22	294.60	172.25	19.89	1,659.34	0.00	2,454.62	0,00	0.00	0.00	349.68	0,00	212.21	26.02	0,00	26.64	ax Transfer in	У
(\$1,	\$45,190.13	0.00	0.00	0.00	0.00	0.00	0.00	0.00	0.00	0.00	0.00	0.00	0.00	0.00	0.00	0,00	0,00	0,00	0.00	0.00	0.00	0,00	0.00	0.00	0,00	0.00	Com Earned	
(\$1,346,551.09)	(\$5	0.00	0.00	0.00	0.00	0.00	0.00	0.00	0.00	0.00	0.00	0.00	0.00	0.00	0.00	0.00	0.00	0.00	0.00	0.00	0.00	0.00	0.00	0.00	0.00	0.00	Void Receipts Warrants Paid	
	(\$5,058,240.80)	0.00	0.00	0.00	0,00	0.00	0.00	0.00	0.00	0.00	0.00	0.00	0,00	0.00	0.00	0.00	0.00	0.00	0.00	0.00	0.00	0.00	0.00	0.00	0.00	- 1		
(\$821,111.52)	_	0.00	0.00	0.00	0.00	0.00	0.00	0.00	0.00	0.00	0.00	0.00	0,00	0.00	0.00	0.00	0.00	0.00	0.00	0.00	0.00	0.00	0.00	0.00	0.00	0.00	Transfer Out	
	(\$4,073,554.46)	0.00	0.00	0.00	0.00	0.00	0.00	0.00	0.00	0.00	0.00	0.00	0.00	0.00	0.00	0.00	0.00	0.00	0.00	0.00	0.00	0.00	0.00	0.00	0.00	0.00	Tax Transfer Out	
(\$45,190.13)	72	(0.26)	(0.16)	0.00	(0.18)	0.00	0.00	0.00	0.00	(4.26)	(0.01)	(0.38)	(0.23)	(0.02)	(2.07)	0.00	(3.07)	0.00	0.00	0.00	(0.44)	0.00	(0.27)	(0.03)	0.00	(0.03)	Com Charged	
	(\$3,066,938.77)	(199.74)	(119.84)	0.00	(139.82)	0.00	0.00	0.00	0.00	(6,813.71)	0.00	(294.22)	0.00	(19.87)	(1,657.27)	0.00	(2,451.55)	0.00	0.00	0.00	(349.24)	0.00	(211.94)	(25.99)	0.00	(26.61)	Other Checks	
16,485,079.25		0.00	0.00	0.00	0.00	0.00	0.00	0.00	0.00	1.52	8.21	0.08	8,881.08	0.01	0.43	0.00	0.64	0.00	0.00	0.00	0.09	0.00	0.06	0.01	0.00	0.01	Ending Balance	



Vonysha Goodwin

Jefferson County Treasurer

TREASURER'S CERTIFICATION

I, Vonysha Goodwin, Treasurer of Jefferson County, Arkansas, do hereby certify that the following report is true and correct to the best of my knowledge and belief.

Vonusho	Goodwen	_, Subscr	ibed and	sworn to	before me
this the 15t	day of <u>M</u> w	1ch	_, 2021.		

101 West Barraque – P.O. Box 6645 – Pine Bluff, AR – 71611

PHONE: 870-541-5302 – FAX: 870-541-5303 E-MAIL: jeffersontrevgoodw@sbcglobal.net

JEFFERSON COUNTY TREASURER'S REPORT Financial Highlights

February, 2021

** NEW COLUMN

		1/1/2021	2/28/2021	2/29/2020	2021	2020	DIFF(-)+
	ALL ELINIDE COMPINICO						AT A GLANCE
	ALL FUNDS COMBINED	16 860 741 99	10011 159 30	10.364.419.96			
3	RALANCE RECEIPTS	16,468,741 33	16,011,1 53 78 3,105,116.23	10,764,418 86 2,836,053.61	10.948.404.24	10,562,348.77	386,055.47
4	EXPENDITURES		3,576,606.18	3,241,462.55	11,503,556.27	11,100,887.38	402,668.89
5							
в							
7		3,498,583.94	2,896,259.70	2,070,896.09			
8 9		10,517,712.00 9,140,367.35	10,517,712.00 9,168,545.85	9,613,112.00 8,609,028.71			
_	RECEIPTS	3,170,307.33	283,272.05	388,441.80	1,152,188.52	1,128,234.60	23,953.92
	EXPENDITURES		547,338.18	782,343.55	1,754,512.76	1,621,544.40	132,968.36
	AVAILABLE FOR APPROPRIATION	٧	358,078.88	103,456.02			
13	50 BG 40 51111 5000						
14	CO. ROAD FUND-2000 BALANCE	2 246 602 05	2 462 642 62	1 100 000 03			
	REVENUE PROJECTIONS	2,246,693.85 6,307,100.00	2,162,642.93 6,307,100.00	1,180,906.82 5,266,800.00			
	APPROPRIATION	5,228,426.93	5,228,426.93	4,497,366.61			
18	RECEIPTS		273,539.47	276,334.62	638,599.85	691,427.37	(52,827.52)
_	EXPENDITURE\$		436,990.55	293,939.49	722,650.77	819,805.22	(97,154.45)
20 21	AVAILABLE FOR APPROPRIATION	V	447,963.07	242,753.39			
	CO. ADULT JAIL FUND-1813						
	BALANCE	13,418.93	16.32	30.17			
	REVENUE PROJECTIONS	5,000,000.00	5,000,000.00	3,547,050.00			
	APPROPRIATION	4,135,856.97	4,135,856.97	1,993,187.67			
	RECEIPTS		194,711.06	209,036.41	427,318.80	521,011.45	(93,692.65)
27 28	EXPENDITURES AVAILABLE FOR APPROPRIATION	ı.	228,853.75 364,143.03	286,127.61 <i>1,199,157.33</i>	440,721.41	535,658.99	(94,937.58)
29	AVAILABLE TOR ALT ROLLMATION	•	304,143.03	1,100,107.00			
30	DISTRICT COURT FUND-1819	9					
31	BALANCE	4.46	80,027.69	61,512.33			
	REVENUE PROJECTIONS	585,000.00	585,000.00	585,000.00			
	APPROPRIATION RECEIPTS	520,734.70	520,734.70 36.58	501,566.33 243.48	193,723.35	181,683.67	12,039.68
	EXPENDITURES		27,142.80	34,982.04	113,700.12	120,172.98	(6,472.86)
	AVAILABLE FOR APPROPRIATION	ı	5,765.30	24,933.67	,		,-,,
37							
38							
39	JUVENILE JUSTICE FUND-180		4.50				
	BALANCE REVENUE PROJECTIONS	28,613.66 1,224,267.00	4.69 1,224,267.00	1.44 1,240,742.00			
	APPROPRIATION	1,604,961.85	1,604,961.85	918,722.28			
	RECEIPTS	-,,	78,887.26	113,307.77	138,473.44	232,356.64	(93,883.20)
	EXPENDITURES		78,888.69	113,311.30	167,082.41	242,309.12	(75,226.71)
	AVAILABLE FOR APPROPRIATION	<i>!</i>	0.00	197,945.52			
46 47	DETENTION FACILITIES M &	O FI IND-2017					
	BALANCE	2,720,836.80	3,036,945.17	2,127,996.78			
	REVENUE PROJECTIONS	4,633,000.00	4,633,000.00	2,633,000.00			
50	APPROPRIATION	4,135,856.97	4,135,856.97	2,302,200.00			
	RECEIPTS		239,147.52	235,124.18	458,451.07	437,422.68	21,028.39
	EXPENDITURES AVAILABLE FOR APPROPRIATION	1	66,851.06	116,670.11 <i>67500.00</i>	142,342.70	120,716.08	21,626.62
54	AVAILABLE FUR APPRUPRIATION		33,843.03	67300.00			
	PUBLIC SAFETY SALES TAX F	UND-1805					
	BALANCE	995,787.88	1,094,617.36	550,046.46			
	REVENUE PROJECTIONS	2,930,500.00	2,930,500.00	2,680,500.00			
	APPROPRIATION	2,458,133.94	2,511,066.27	2,285,633.45	F40 44 1 TT	640.004.40	## 400 40
	RECEIPTS EXPENDITURES		247,812.37 114,880.86	243,333.63 159,913.83	513,414.53 224,357.35	448,921.43 347,513.29	64,493.10 (123,155.94)
	AVAILABLE FOR APPROPRIATION	1	126,383.73	125,816.55	227,331,33	J-1,J1J.29	(±23,±33.34)
62				,			
63	INTEREST EARNED-6011		5,396.38	6,304.04	14,197.25	22,785.41	(8,588.16)

Bank Ledger

Jefferson County Treasurer

Jefferson County Treasures Bank Name	Account Num	Last Transaction Date	Balance (2/28/2021)
5001 - Simmons Bank	5001	3/1/2021	5,283,903.98
5003 - Relyance Bank @ .8%	5003	3/1/2021	6,668,237.14
5005 - SFNB Federal Grants Ac	5005	2/26/2021	1,127,596 11
5021 - SFNB Check/Warrant Ac	5021	3/1/2021	0.00
5075 - SFNB T-Note; 2/26/2021	5075		0.00
5076 - SFNB T-Note; 3/30/21@	5076		0.00
5077 - SFNB 1-Note; 3/30/21@	5077		0.00
5078 - SFNB T-Note; 4/28/21 @	5078		0.00
5079 - SFNB T-Note, 4/28/23 1	5079		0.00
5067 - SFNB T-Note; 7/26/24 @	5067		0.00
5080 - SFNB T-Note; 9/12/2021	5080		0.00
5081 - SFNB T-Note; 9/3/2021	5081	1/1/2021	245,000.00
5082 - SFNB T-Note; 9/9/2021	5082		0.00
5083 - SFNB T-Note; 11/15/202	5083	1/1/2021	245,000.00
5084 - SFNB T-Note; 11/15/202	5084	1/1/2021	215,000.00
5085 - SFNB T-Note; 11/15/202	5085	1/1/2021	245,000.00
5086 - SFNB T-Note; 11/19/202	5086	1/1/2021	245,000.00
5087 - SFNB T-Note; 1/18/2022	5087	1/1/2021	200,000.00
5088 - SFNB T-Note; 1/18/2022	5088	1/1/2021	200,000.00
5089 - SFNB T-Note; 1/31/2022	5089	1/1/2021	200,000.00
5090 - SFNB T-Note; 1/28/2022	5090	1/1/2021	200,000.00
5091 - SFNB T-Note; 01/31/202	5091	1/1/2021	200,000.00
5092 - SFNB T-Note; 3/28/2022	5092	1/1/2021	245,000.00
5093 - SFNB T-Note; 4/21/22 @	5093	1/1/2021	10,000.00
5094 - SFNB T-Note; 5/12/22 @	5094		0.00
5095 - SFNB T-Note; 5/16/22 @	5095	1/1/2021	200,000.00
5096 - SFNB T-Note; 5/19/22 @	5096	1/1/2021	55,000.00
5097 - SFNB T-Note; 12/2/2020	5097	1/1/2021	245,000.00
			Tot : \$16,029,737.23

Page 1 of 1 Printed: 3/1/2021 12:55:33 PM

General Ledger Balances by Fund -- Month 2 (FY2021)

Parameters: Date Range: 2/1/202	2/1/2021-2/28/2021	Selected Funds:	: 143	✓ Summary	>								
Fund - Revenue Code	Beginning	Cash	Void		Tax Transfer	Com	Void			Tax Transfer	Сош	Other	Ending
The state of the s	Balance	Receipts	Checks	드	п	Earned	Receipts M	_!	Transfer Out	Out	Charged	Checks	Balance
1000 * County General Fund	3,160,325.83	110,842.93	100.00	39,748.79	133,822.94	0.00	(1,142,61)	(538,576.72)	(4,519.01)	0.00	(4,235.72)	(106.73)	2,896,259.70
1005 *Coronavirus Relief Fund	13,608,35	0.00	0.00	0.00	0.00	0.00	0.00	0.00	0.00	00.00	0.00	0.00	13,608.35
1006 **Coronavirus Relief Cares ACT	1,125,820.61	4,000.00	0.00	0.00	0.00	00.00	(2,000.00)	(290,431.68)	0.00	0.00	0.00	0.00	837,388.93
1801 Mtg Revenue Bond	13,615,44	00:0	0.00	0.00	0.00	00.00	0.00	00'0	0.00	00.00	0.00	0.00	13,615.44
1802 County Casino Revenue	00.00	87,881.12	00:00	0.00	0.00	00:00	0.00	0.00	0.00	00.00	(1,757.62)	0.00	86,123.50
1803 * Juvenile Justice Center	6.12	49,829.31	87.95	29,057.95	0.00	00.00	0.00	(77,448.92)	(626.04)	0.00	(901.68)	0.00	4.69
1804 * Solid Waste Contract Fund	0.18	00:00	0.00	218,937.26	0.00	00:00	0.00	(218,937.26)	0.00	0.00	0.00	0.00	0.18
1805 * Sales Tax/Public Safety Fund	961,685.85	492,089.28	0.00	367.76	0.00	0.00	(244,644.67)	(80,927.05)	(29,053.16)	00.00	(4,900.65)	0.00	1,094,617.36
1806 * Jeff Co Adult Jail Medical Fund	49,649.04	0.00	0.00	19.16	0.00	00:00	0.00	0.00	0.00	00.00	(338)	0.00	49,667.82
1807 RMC - District Court	00'0	20,085.02	00'0	0.00	0.00	00'0	0.00	0.00	0.00	00.0	0.00	(20,085.02)	0.00
1808 * Environmental Enforcement Officer	43,278.27	0.00	00'0	15.92	0.00	0.00	0.00	(4,715.25)	0.00	00.00	(2:32)	00'0	38,578.62
1809 * FINS & Truancy Fund	65,824.55	6,201.31	00'0	24.13	0.00	00'0	0.00	(11,328.58)	0.00	0.00	(3.48)	0.00	60,720.93
1810 * Jury Fees Fund	1,032.02	0.00	0.00	0.40	0.00	00:0	0.00	0.00	0.0C	00.00	(10.0)	0.00	1,032.41
1811 * Postage Fund	3,940.88	0.00	0.00	0.00	0.00	00.00	0.00	0.00	0.00	00.00	0.00	0,00	3,940.88
1812 * Solid Waste	377,599.92	8,753.12	0.00	60.70	00.00	0.00	0.00	(18,870.57)	(218,937.26)	Ø.00	(175.27)	0.00	148,429.64
1813 * Jeff, Co. Adult Jail Fund	34,159.01	132,626.30	1,713.49	62,084.76	00.00	0.00	0.00	(226,979.07)	(599.32)	00'6	(2.652.85)	(336.00)	16.32
1814 Jeff Co Emergency Reserve Fund	457,780.68	00'0	0.00	00.0	00:00	0.00	0.00	0.00	0.00	9.00	00.00	0.00	457,780.68
1815 * Jeff Co Hosp Insurance	15,353,20	2,475.55	0.00	6.05	00'0	0.00	0.00	(136.28)	0.00	9.00	(0.12)	0.00	17,698.40
1816 Stop-Loss Insurance	2,436.21	0.00	0.00	00.0	00'0	0.00	0.00	0.00	0.00	00.00	0.00	0.00	2,436.21
1817 * Jeff Co Workers Comp	17,562.75	00'0	0.00	6.78	00'0	0.00	0.00	00.00	0.00	3.00	(0.14)	0.00	17,569.39
1818 * Jeff Co Unemploy Insurance	464.41	00:0	00'0	4,583.52	00'0	0.00	0.00	(4,583.34)	20.0	3.00	0.00	00'0	464.59
1819 * District Court Fund	107,133.91	0.00	0.00	36.58	00'0	0.00	0.00	(27,142.07)	0.00	2.00	(0.73)	00'0	80,027.69
1900 ** Tri-Co Drug Task Force Grant Fund	60,253.16	3,800.29	0.00	0.00	00:0	0.00	0.00	(183.07)	0.00	3.00	0.00	00'0	63,870.38
1901 ** Fins & Truancy Grant Fund	99,801.09	10,000.00	0.00	0.00	0.00	00'0	0.00	(1,921.92)	0.00	00.0	0.00	0.00	107,879.17
1910 **Tri-Co Drug Task Force Seized Assets	111,032.57	1,060.00	0.00	00.00	00.00	0.00	0.00	0.00	0.00	0.00	00.0	0.00	112,092.57
2000 * County Road	2,326,094.01	242,765.36	00'0	873.36	29,900.75	0.00	0.00	(431,855.95)	20.0	00.0	(5,102.58)	(32.02)	2,162,642.93
2003 County Wholesale Fuel Tax	259,020.77	19,382.14	00'0	00.0	00.00	0.00	0.00	0.00	0.00	00.0	(387.64)	0.00	278,015.27
3000 * Co. Treasurers Automation Fund	87,398.24	0.00	0.00	4,554.21	00'0	0.00	00'0	(294.95)	0.00	0.00	(07.0)	00'0	91,656.80
3001 *Collectors Auto Fund	282,320.08	0.00	0.00	108.52	0.00	0.00	0.00	(3,596.61)	0.00	0.00	(71.2)	0.00	278,829.82

Parameters; Date Range: 2/1/2021-2/28/2021	/28/2021	Selected Funds:	: 143	✓ Summany	>								
Fund - Revenue Code	Beginning Balance	Cash Receipts	Void Checks	Transfer T	Tax Transfer In	Com	Void Receipts W	Void Receipts Warrants Paid	Transfer Out	Tax Transfer Out	Charged	Other Checks	Ending Balance
3002 * Circuit Court Automation Fund	3,969.46	327.00	0.00	1.65	00.0	00'0	0.00	0.00	0.00	00.0	(5.57)	0.00	4,291.54
3004 Assessor's Amendment 79 Fund	77,263.94	0.00	0.00	29.82	00'0	0.00	0.00	00'0	0.00	00.0	(0.60)	0.00	77,293.16
3005 County Clerks Cost Fund	15,495.09	1,545.00	0.00	6.25	0.00	0.00	(772.50)	00'0	0.00	0.00	(15.58)	0.00	16,258.26
3006 *Recorders Cost Fund	200,914.01	26,742.50	0.00	85.87	0.00	0.00	0.00	(6,395.45)	0.00	0.00	(538.57)	00:00	220,810.36
3008 * Co Library	1,338,869.67	00.0	0.00	519.51	10,003.55	0.00	0.00	00'0	0.00	00.0	(210.45)	00.00	1,349,182.28
3012 Child Support Cost Fund	5,743.18	46.00	0.00	0.00	00.0	0.00	0.00	00.00	0.00	0.00	(0.92)	00.00	5,788.26
3017 Detention Facilities M & O Fund	2,864,648.71	238,034.09	00'0	1,113.43	0.00	0.00	0.00	0.00	(62,068.11]	00.0	(4,752.95)	00'0	3,036,945.17
3019 * Boating Sfty & Enforcement	8,608.30	0.00	00'0	3.32	00.0	00'0	0.00	00'0	0.00	0.00	(70.07)	0.00	8,611.55
3020 * Emergency 9-1-1 Fund	5.31	824.49	0.00	0.23	0.00	0.00	0.00	0.00	0.00	00'0	(16.49)	00.00	813.54
3022 * Emergency Vehicle Fund	5,101.83	766.50	00'0	2.18	00.0	00'0	0.00	00.00	0.00	0.00	(15.37)	00.00	5,855.14
3025 * Pros Atty Victim Witness	211,838.59	1,938.71	0.00	4,528.29	0.00	0.00	00'0	(1,322.80)	0.00	00.0	(40.44)	0.00	216,942.35
3026 *Indigent Criminal Defense Fund	226,530.01	4,369.73	0.00	454.96	0.00	0.00	0.00	(4,172.51)	00:0	00.0	(89.15)	0.00	227,093.04
3027 District Court Cost	1,181.54	1,189.82	0.00	4,448.34	0.00	0.00	00.0	0.00	0.00	9.00	(23.85)	00:00	6,795.85
3028 * Adult Drug Ct Fund	39,138.72	44.90	0.00	15.02	0.00	0.00	0.00	(436.55)	0.00	9.00	(1.20)	00:00	38,760.89
3031 Circuit Ct Juve Div/Juve Pro Fee Fund	2,410.34	507.50	0.00	1.07	0.00	0.00	0.00	0.00	0.00	00'C	(\$0.17)	00'0	2,908.74
3032 Juvenile Ct Representation	4,904.60	00.00	0.00	00'0	0.00	0.00	0.00	0.00	00.00	00.0	0.00	0.00	4,904.60
3036 *Recycling Fund	40,557.31	00:0	0.00	10.80	0.00	0.00	0.00	(16,281.72)	(2,666.561	00'6	.0.22)	00.00	21,619.61
3039 Circuit Clerk Commission Fund	3,680.76	00:0	0.00	1.42	00'0	0.00	0.00	00.00	00.00	00'C	.0.03)	0.00	3,682.15
3042 Assessor's Late Assessment Fee Fund	7,111.07	0.00	0.00	0.00	143.00	0.00	0.00	0.00	0.00	00.0	2.86)	00.00	7,251.21
3401 * Juvenile Justice Education	528,156.73	00.0	0.00	196.87	0.00	0.00	0.00	(40,860.15)	0.00	0.00	(3.94)	00'0	487,489.51
3402 * Reserve Fund-Rural Fire Protection	60,010.00	00.00	0.00	0.00	00'0	00'0	00'0	0.00	0.00	00.0	0.00	00'0	60,010.00
3403 * MECA (Metro Emer Comm Assn)	6,837.86	61,865.00	00'0	440,113.82	0.00	0.00	00'0	(108,187.51)	(691.42)	00.0	2.28)	0.00	399,935.47
3404 9-1-1 Emergency Sys Reserve	13,890.51	0.00	0.00	5.36	0.00	0.00	0.00	00.00	0.00	00.0	0.11)	0.00	13,895.76
3405 9-1-1 CMRS Fund	785,707.20	0.00	0.00	180.92	0.00	0.00	0.00	0.00	(439,999.98)	00.0	3.62)	0.00	345,884.52
3406 * Insurance Reimbursement Fund	9,671.59	0.00	0.00	00.0	0.00	0.00	0.00	00.00	0.00	00.0	0.00	0.00	9,671.59
3409 Jail Operation Fund	10,350.09	10,527.23	0.00	141.75	0.00	0.00	0.00	00.00	0.00	00.0	(210.68)	00'0	20,808.39
3410 Judicial Enhancement	0.00	0.00	0.00	0.00	0.00	0.00	00'0	00.0	0.00	00.0	0.00	0.00	0.00
3411 * Economic Development Sales Tax	0.00	00.0	0.00	0.00	00'0	0.00	00'0	0.00	0.00	00.0	0.00	0.00	0.00
3412 1st Div Crt Ct Jury Assess Fee	0.00	0.00	0.00	0.00	0.00	0.00	0.00	0.00	0.00	00.0	0.00	0.00	0.00

Parameters: Date Range: 2/1/2021-2/28/2021	28/2021	Selected Funds:	143	✓ Summary	>-								
Fund - Revenue Code	Beginning	Cash	Void	Transfer Ta	Tax Transfer	Com	Void			Tax Transfer	Com	Other	Ending
	Balance	Receipts	Checks	l	ul	Earned	Receipts W	Receipts Warrants Paid	Transfer Out	Out	Charged	Checks	Balance
3414 Waste Tire Folty Closure Cost Fund	3,740.00	0.00	0.00	00'0	0.00	00'0	00'0	00.00	0.00	00'3	00'0	00.0	3,740.00
3501 * Courthouse Sec Fund	9.50	0.00	0.00	00:00	00.00	0.00	0.00	0.00	0.00	C.00	00.0	00:00	9.50
3502 * Victims Of Crime Fund	26,097.06	18,583.95	0.00	0.00	00.00	0.00	0.00	(14,841.66)	0.00	C:00	00'0	0.00	29,839.35
3505 ** JC Drug Ct Accountability Grnt Fund	6,364.38	0.00	00.00	0.00	0.00	0.00	0.00	0.00	0.00	00:0	0.00	0.00	6,364.38
3506 **Fire Prevention & Safety Fund	0.68	0.00	0.00	00:00	00.00	0.00	0.00	0.00	0.00	00°0	00.00	0.00	0.68
3507 *Treasury Equitable Sharing Grant Program	00.00	0.00	0.00	00:0	00'0	0.00	0.00	0.00	0.00	6.00	0.00	00'0	0.00
3508 * Organized Crime Enf (Old LLEBG)	91,305.67	407.84	0.00	00:00	00'0	0.00	0.00	0.00	0.00	6.00	00'0	0.00	91,713.51
3509 *Justice Equitable Sharing Program Grant	18,961.76	742.23	0.00	0.00	0.00	0.00	0.00	(1,483.90)	0.00	6 .00	00.00	0.00	18,220.09
3510 * Recycling Res Recovery Grant Fund	68,965.86	0.00	0.00	0.00	00'0	0.00	0.00	(10,010.92)	0.00	0.00 0.00	0.00	0,00	58,954.94
3512 *E-Waste Grant Fund	00:00	00:0	0.00	00:00	00'0	0.00	0.00	0.00	0.00	0.00	00.00	00'0	0.00
3515 **Hazard Mitigation Grant Program	0.00	0.00	00'0	00.00	00'0	0.00	0.00	00:00	0.00	0.00	00'0	0.00	0.00
3516 **Flood Mitigation Assistance Grant	0.00	0.00	0.00	00:00	00.00	0.00	0.00	0.00	0.00	00.0	00'0	0.00	00.00
3519 *Coronavirus Emergency Supp Funding (C	0.00	00.0	0.00	0.00	0.00	0.00	0.00	00:00	0.00	0.00	0.00	0.00	0.00
3520 * Tucker Community Grant Fund	2,917.00	00'0	0.00	0.00	00'0	0.00	0.00	00'0	0.00	00'0	00'0	0.00	2,917.00
4800 * Jeff Co Construction	8.72	300,000.00	00.0	72.46	00'0	0.00	0.00	(133,833.61)	0.00	0.00	(1.45)	0.00	166,246.12
4801 * Jeff Co Courthouse Bidg	531.15	0.00	00.00	0.20	00'0	0.00	00'0	00:00	0.00	0.00	00'0	0.00	531.35
5800 Co Library - Capt Imp	0.00	0.00	00'0	0.00	1,784.90	0.00	0.00	00:00	0.00	00.00	(35.70)	(1,749.20)	00:00
6000 Treasurer's Commission	0.00	0.00	0.00	0.00	0.00	28,539.38	00'0	0.00	(28,539.38)	0.00	0.00	0.00	00.0
6002 10% Holdback	0.00	0.00	0,00	00.00	0.00	0.00	0.00	0.00	0.00	0.00	0.00	0.00	0.00
6003 Property Tax Relief Fund	0.00	20,752.85	0.00	00.00	0.00	0.00	0.00	0.00	0.00	(20,752.85)	0.00	0.00	0.00
6004 Delinquent Personal Tax	0.00	00.0	0.00	00'0	219,717.70	0.00	0.00	00.00	0.00	(219,717 70)	00'0	00.00	00'0
6005 Delinquent Real Estate Tax	00'0	0.00	0.00	00'0	105,683.62	0.00	0.00	00'0	0.0C	(105,683 62)	00'0	0.00	00'0
6007 State Land Redemption	00'0	12,388.98	0.00	0.00	0.00	0.00	0.00	00.00	0.00	(12,388.98)	00'0	0.00	0.00
6009 * Law Library	104,945,45	5,491.40	0.00	605.06	00.00	0.00	0.00	(4,368.44)	0.00	9.00	(112.66)	00'0	106,562.81
6010 Jefferson Co. Admin Of Justice	00'0	28,909.35	0.00	00.0	0.00	0.00	(2,650.00)	00'0	(19,971.76)	2.00	(525.19)	(5,762.40)	00.00
6011 Interest Earned	00.00	5,396.38	0.00	00.00	0.00	0.00	00'0	00'0	(5,396,38)	0.00	0.00	00.00	0.00
6013 Common School - Unapportioned	0.00	27,302.48	00.00	00'0	0.00	0.00	00.0	00.00	0.00	(27,302,48)	00:00	0.00	0.00
6016 County Fire Protection Premium Tax Fund	0.00	0.00	0.00	0.00	0.00	0.00	0.00	0.00	0.00	00.0	00.0	0.00	0.00
6017 Co Sheriff's Office Fund	0.00	9,406.59	00'0	0.00	0.00	0.00	0.00	0.00	0.0¢	00'0	0.00	(9,406.59)	0.00


General Ledger Balances by Fund -- Month 2 (FY2021)

Parameters: Date Range:	2/1/2021-2/28/2021	Selected Funds:	143	✓ Summary	>								
Fund - Revenue Code	Beginning Balance	Cash Receipts	Void Checks	Transfer T	Tax Transfer In	Com	Void Receipts W	Void Receipts Warrants Paid	Transfer Out	Tax Transfer Out	Com	Other	Ending Balance
6400 Advance Tax Collector	00.00	824,387.26	0,00	0.00	00'0	0.00	00.0	ı	0.00	(824,387.26)	0.00	0.00	0.00
6407 Delinquent Lot Clearance	0.00	00.0	0.00	0.00	12.10	0.00	0.00	0.00	00'0	(~2 10)	0.00	0.00	0.00
6408 Delinquent Utility Tax	00'00	0.00	0.00	00.00	0.00	0.00	0.00	0.00	0.00	C.00	0.00	0.00	00:00
6409 Delinquent Improvement Tax	00'0	00'0	0.00	00:00	905.40	0.00	0.00	0.00	00'0	(905 40)	0.00	0.00	00.0
6410 Tax Protest Fund	0.00	00.00	0.00	0.00	00'0	0.00	0.00	00.0	00'0	00.0	0.00	00.0	0.00
6600 Pine Bluff - General	6.57	0.00	0.00	2.41	39,788.38	0.00	0.00	0.00	0.00	C.00	(99.46)	(39,695.50)	2.40
6601 Pine Bluff - Road	1.95	0.00	0.00	0.68	11,147.35	0.00	00.00	0.00	0.00	C.00	(27.86)	(11,121.44)	0.68
6602 Pine Bluff - Library	2.12	0.00	0.00	0.72	11,888.22	0.00	0.00	0.00	0.00	00:0	(29.71)	(11,860.63)	0.72
6603 Pine Bluff - Policemen	1.29	0.00	0.00	0.45	7,421.56	0.00	0.00	0.00	0.00	00:0	(18.54)	(7,404.31)	0.45
6604 Pine Bluff - Firemen	1.29	00'0	0.00	0.45	7,421.56	0.00	00'0	0.00	00'0	00'0	(18.54)	(7,404.31)	0.45
6605 Pine Bluff - Bonds	0.00	0.00	0.00	00:00	0.00	0.00	0.00	0.00	000	C.00	0.00	00'0	0.00
6606 Pine Bluff Lib - Capt Imp	0.00	00'0	21,598.90	00:0	21,717.01	0.00	0.00	0.00	0.00	C:00	(54.28)	(43,261.63)	0.00
6610 Aitheimer - General	0.08	0.00	0.00	0.04	664.77	0.00	00.0	0.00	0.00	C.00	(1.66)	(663.19)	0.04
6611 Altheimer - Road	0.02	0.00	0.00	0.01	199.49	0.00	0.00	0.00	0.00	C.00	(0.50)	(199.01)	0.01
6620 Humphrey - General	0.03	0.00	0.00	0.01	247.08	0.00	0.00	0.00	0.00	C.00	(0.63)	(246.48)	0.01
6630 Redfield - General	0.11	00.00	0.00	0.09	1,704.40	0.00	0.00	0.00	00'0	C.00	(4.26)	(1,700.25)	0.09
6631 Redfield - Road	0.03	0.00	0.00	0.03	511.38	0.00	00'0	0.00	0.00	C.00	(1.28)	(510.13)	0.03
6640 Sherrill - General	0.01	0.00	0.00	00.00	52.77	0.00	00'0	0.00	0.00	C.00	(0.13)	(52.65)	00'0
6650 Wabbaseka - General	0.00	0.00	0.00	0.01	205.42	0.00	0.00	00:00	0.00	C.00	(0.51)	(204.91)	0.01
6660 White Hall - General	1.09	00:00	0.00	0.32	6,574.38	0.00	00'0	0.00	0.00	C.00	(15.44)	(6,559.03)	0.32
6661 White Hall - Road	0.33	00'0	0.00	0.10	1,972.50	0.00	00.0	0.00	00'0	C.00	(4.94)	(1,967.89)	0.10
6700 Pine Bluff SD 3	37.82	230,997.20	0,00	15.19	247,114.56	0.00	00'0	(230,997.20)	0.00	00'3	(617.82)	(236,709.27)	9,840.48
6710 Dollarway SD 2	10,74	67,942.05	0.00	4.25	71,408.42	00'0	00:00	(67,942.05)	0.00	00'3	(178.53)	(68,476.32)	2,768.56
6720 Altheimer Unified SD 22	0.01	6.48	0.00	0.10	1,057.42	00.00	0.00	(6.48)	0.00	00'3	(3.65)	(2.07)	1,052.81
6730 Watson Chapel SD 24	. 10.08	118,412.33	0.00	7.45	129,332.89	0.00	0.00	(118,412.33)	0.00	00'0	(323.34)	(122,539.28)	6,487.80
6740 White Hall SD 27	24.16	147,667.57	0.00	7.96	144,748.63	00:00	0.00	(147,667.57)	0.00	C.00	361.88)	(137,299.43)	7,119.44
6750 Humphrey-DeWitt SD	5.28	15,594.82	0.00	0.20	3,370.14	00'0	0.00	(15,594.82)	0.00	C.00	(3.43)	(3,366.99)	0.20
6760 Arkansas Co SD 1	0.00	0.00	0.00	00'0	0.00	0.00	0.00	0.00	0.00	00'3	0.00	0,00	0.00
6800 Cousart Bayou	0.01	0.00	0.00	0.00	9.00	0.00	0.00	0.00	0.00	00'3	(5.01)	(9:00)	0.00

Jefferson County Treasurer

General Ledger Balances by Fund -- Month 2 (FY2021)

Parameters: Date Range:	2/1/2021-2/28/2021	Selected Funds:	143	✓ Summary									
Fund - Revenue Code	Beginning Balance	Cash Receipts	Void Checks	Transfer Tax	Tax Transfer In	Com	Void Receipts Warrants Paid		Transfer Out	Tax Transfer	Charged	Other	Ending Balance
6801 Drainage District #4	00'0	0.00	00.0	0.00	0.00	0.00	0.00	1	0.00	2000	00.0	0.00	0.00
6802 Drainage District #7	7.27	0.00	0.00	0.00	0.00	0.00	0.00	0.00	0.00	00 C	00.0	(7.27)	0.00
6803 Farrelly Lake Levee Dst	0.01	0.00	0.00	0.00	27.48	0.00	0.00	0.00	0.00	00 C	(0.03)	(27.46)	00'0
6804 Five Forks Drainage Dst	0.00	0.00	0.00	0.00	00'0	0.00	0.00	00'0	0.00	00 C	00.0	00.00	00:00
6805 Flat Bayou Drainage Dst	0.01	00'0	0.00	0.00	00'0	00'0	0.00	0.00	0.00	00 C	00.0	00.00	0.01
6806 Frenchtown-Auburn Levee	0.08	0.00	0.00	0.01	53.33	0.00	0.00	0.00	0.00	00 C	(0.07)	(53.32)	0.01
6807 Grady-Gould Watershed	0.00	00.0	0.00	0.00	0.00	0.00	0.00	0.00	0.00	00 C	00.0	0.00	0.00
6808 Harding Drainage Imp Dst	0.09	0.00	0.00	0.01	127.74	0.00	00'0	00'0	0.00	00 C	(C.16)	(127.67)	0.01
6810 Levee District #3	0.00	0.00	0.00	0.00	4.80	0.00	00.00	0.00	00.00	00 C	(C.01)	00.00	4,79
6811 New Gascony Levee Dst	0.00	0.00	00:0	0,00	0.00	0.00	00'0	0.00	00.00	00°C	2.00	00.00	0.00
6812 Pinewood Sewer Imp Dst	0.00	0.00	0.00	0.00	0.00	0.00	00'0	0.00	00.00	00 C	00.0	0.00	0.00
6813 Plum Bayou Levee Dst	0.64	0.00	00'0	0.00	24.58	0.00	00'0	0.00	00.00	00 C	(C.03)	(25.19)	0.00
6814 Plum Bayou Irrigation Dst	0.00	0.00	0.00	0.00	0.00	0.00	0.00	00'0	0.00	00 C	00.0	0.00	0.00
6815 Salt Bayou Drainage Dst	0.43	0.00	0.00	0.00	0.00	0.00	0.00	0.00	0.00	00 C	00.0	00.00	0.43
6817 Sub Dst 1 - Bradley Slough	0.01	0.00	0.00	0.00	12.51	0.00	0.00	0.00	0.00	00 C	(C.02)	(12.50)	0.00
6818 Suburbia Sewer Imp #11	8,881.08	00.00	0.00	3.43	00'0	0.00	0.00	0.00	0.00	0000	00'C	00.0	8,884.51
6819 Timber Tax	0.08	0.00	0.00	0.01	114.00	0,00	0.00	00.0	0.00	00 C	(C.15)	(113.93)	0.01
6820 Waterloo Drainage Ost	8.21	0.00	0.00	0.00	9.66	0.00	0.00	00'0	0.00	00 C	(0.01)	(17.86)	0.00
6821 Bayou Meto Water Mgmt Imp Dist	Dist 1.52	0.00	0.00	0.00	0.00	0.00	0.00	0.00	0.00	000	00.0	0.00	1.52
6822 Country Estates POI Dist	0.00	0.00	0.00	0.00	0.00	0.00	0.00	0.00	0.00	0.00	00.0	00.00	0.00
6823 Sewer Improvement Dst #39	0.00	0.00	0.00	0.00	00'0	0.00	0.00	00'0	0.00	0000	0.00	00.00	0.00
6824 Village At Redfield Project	0.00	0.00	0.00	0.00	0.00	00'0	0.00	00'0	0.00	000	00.0	0.00	0.00
6825 Long Lake Drn Dst	00'0	0.00	0.00	0.00	0.00	0.00	0.00	0.00	00'0	000	00.0	0.00	0.00
6826 Linwood Moscow FD Residential	ntial 0.00	0.00	0.00	0.00	35.00	0.00	0.00	0.00	00.00	000	(2.05)	(34.95)	0.00
6827 Linwood Moscow FD Commercial	ercial 0.00	00'0	00:00	0.00	0.00	0.00	0.00	0.00	00.00	00:0	00.0	0.00	0.00
6828 Southeast FD Residential	00'0	00:0	00.00	0000	210.00	0.00	0.00	0.00	00.00	00 0	(5.27)	(209.73)	0.00
6829 Southeast FD Commercial	0.00	00'0	00.00	0.00	0.00	0.00	0.00	0.00	00.0	000	00°C	0.00	0.00
Totals for All Errado		\$3,374,909.96		\$813,068.38		\$28,539.38	(\$2,860	(\$2,860,744.96)	• •	(\$1,211,150.39)		(\$739,361.56)	
Lotals for All Futius	16,482,643.23		\$23,500.34	\$1,	\$1,211,150.39	83	\$251,209.78)	•	(\$813,068.38)		(\$28,538.38)	•	16,029,737.23
1													



Vonysha Goodwin Jefferson County Treasurer

TREASURER'S CERTIFICATION

I, Vonysha Goodwin, Treasurer of Jefferson County, Arkansas, do hereby certify that the following report is true and correct to the best of my knowledge and belief.

Vonesh Goodwa	_, Subscribed and sworn to before me
this the 1st day of Apr	

101 West Barraque – P.O. Box 6645 – Pine Bluff, AR – 71611 **PHONE:** 870-541-5302 – **FAX:** 870-541-5303

 $\textbf{E-MAIL:}\ \underline{jeffers on trev goodw@sbcglobal.net}$

JEFFERSON COUNTY TREASURER'S REPORT Financial Highlights

March, 2021

** NEW COLUMN

		1/1/2021	3/31/2021	3/31/2020	2021	2020	DIFF(-)+ AT A GLANCE
1	ALL FUNDS COMBINED						,,,,,,,,,,,,,,,,,,,,,,,,,,,,,,,,,,,,,,,
	BALANCE	16,568,741.33	16,059,209.35	8,566,391.04			
	RECEIPTS		4,889,992.41	2,987,874.52	15,856,980.60	11,913,563.35	3,943,417.25
4 5			4,860,549.44	3,582,210 02	16,364,105 71	17,778,340 68	3,635,765 03
6							
	BALANCE	3,498,583.94	2,378,287.00	1,213,259.73			
8		10,517,712.00	10,517,712.00	9,639,312.00			
9	APPROPRIATION	9,140,367.35	9,168,807.59	8,488,897.40			
	RECEIPTS		314,675.25	505,344.23	1,466,863.77	1,318,032.78	148,830.99
	EXPENDITURES	va i	832,647.95	1,014,097.83	2,587,160.71	2,617,323.70	(30,162.99)
13	AVAILABLE FOR APPROPRIATIO	/IV	357,817.14	186,483.40			
14	CO. ROAD FUND-2000						
15	BALANCE	2,246,693.85	2,053,079.70	836,940.11			
16	REVENUE PROJECTIONS	6,307,100.00	6,307,100.00	5,264,300.00			
	APPROPRIATION	5,228,426.93	5,228,426.93	4,314,384.46			
	RECEIPTS		291,334.92	235,982.60	929,934.77	771,966.14	157,968.63
	EXPENDITURES AVAILABLE FOR APPROPRIATIO	181	400,898.15	394,331.41	1,123,548.92	1,047,314.32	76,234.60
21	AVAICABLE FOR AFFROFRIATIO	74	447,963.07	423,485.54			
22	CO. ADULT JAIL FUND-1813	}					
23	BALANCE	13,418.93	13.86	0.67			
	REVENUE PROJECTIONS	5,000,000.00	5,000,000.00	3,674,765.88			
	APPROPRIATION	4,135,856.97	4,135,856.97	3,340,340.09			
	RECEIPTS EXPENDITURES		301,792.72	255,508.31	729,111.52	787,896.55	(58,785.03)
		N	301,795.18 364,143.03	255,520.48 1 03,744.30	742,516.59	769,911.37	(27,394.78)
29		.•	304,243.03	203,744.30			
30	DISTRICT COURT FUND-181	9					
31	BALANCE	4.46	39,931.85	37,571.29			
	REVENUE PROJECTIONS	585,000.00	585,000.00	544,316.00			
	APPROPRIATION	520,734.70	520,734.70	544,316.00			
	RECEIPTS EXPENDITURES		43.30 40,139.14	5.77 41,382.64	193,766.65	142,050.70	51,715.95
	AVAILABLE FOR APPROPRIATION	N	5,765.30	41,362.64 0.00	153,839.26	148,929.17	4,910.09
37			-,	5.55			
38							
	JUVENILE JUSTICE FUND-18	03					
	BALANCE	28,613.66	4.53	0.56			
	REVENUE PROJECTIONS APPROPRIATION	1,224,267.00 1,604,961.85	1,224,267.00	1,344,267.00			
	RECEIPTS	1,004,901.63	2,505,719.17 124,432.78	1,289,804.30 143,649.41	262,906.22	364,679.32	(101,773.10)
	EXPENDITURES		124,432.94	143,649.82	291,515.35	419,898.61	(128,383.26)
45	AVAILABLE FOR APPROPRIATION	v	0.00	0.00	•	••	(,,
46							
	DETENTION FACILITIES M &						
	BALANCE DEVENUE DROJECTIONS	2,720,836.80	3,008,467.80	1,280,035.23			
	REVENUE PROJECTIONS APPROPRIATION	4,633,000.00 4,135,856.97	4,633,000.00 4,135,856.97	2,558,000.00 2,302,200.00			
	RECEIPTS	4,155,656.57	220,775.05	199,227.45	679,226.12	610,775.73	68,450.39
52	EXPENDITURES		249,252.42	170,111.98	391,595.12	288,537.94	103,057.18
	AVAILABLE FOR APPROPRIATION	v	33,843.03	0.00	•	•	,
54							
	PUBLIC SAFETY SALES TAX F		4.00 / 105				
	BALANCE REVENUE PROJECTIONS	995,787.88	1,094,192.25	223,283.72			
	APPROPRIATION	2,930,500.00 2,458,133.94	2,930,500.00 2,511,884.09	3,443,074.55 2,832,128.29			
	RECEIPTS	2,100,100,0	2,311,864.03	204,666.67	738,987.29	627,830.84	111,156.45
	EXPENDITURES		225,997.87	235,774.87	450,355.22	519,699.84	(69,344.62)
	AVAILABLE FOR APPROPRIATION	ı	125,565.91	266,638.81			
62	INTERECT FARMER CO.4						
೮೨	INTEREST EARNED-6011		9,435.06	827.19	23,632.31	5,014.68	18,617.63

Bank Ledger

Jefferson County Treasurer

Bank Name	Account Num	Last Transaction Date	Balance (3/31/2021)
5001 - Simmons Bank	5001	3/31/2021	5,500,728.11
5003 - Relyance Bank @ .8%	5003	3/31/2021	6,670,219.34
5005 - SFNB Federal Grants Ac	5005	3/30/2021	938,261.90
5021 - SFNB Check/Warrant Ac	5021	3/31/2021	0.00
5075 - SFNB T-Note; 2/26/2021	5075		0.00
5076 - SFNB I-Note; 3/30/21@	5076		0.00
5077 - SFNB T-Note; 3/30/21@	5077	Annual and the second s	0.00
5078 - SFNB T-Note; 4/28/21	5078		0.00
5079 - SFNB T-Note; 4/28/23 1	5079		0.00
5067 - SFNB T-Note; 7/26/24	5067		0.00
5080 - SFNB T-Note; 9/12/2021	5080		0.00
5081 - SFNB T-Note; 9/3/2021	5081	1/1/2021	245,000.00
5082 - SFNB T-Note; 9/9/2021	5082		0.00
5083 - SFNB T-Note; 11/15/202	5083	1/1/2021	245,000.00
5084 - SFNB T-Note; 11/15/202	5084	1/1/2021	215,000.00
5085 - SFNB T-Note; 11/15/202	5085	1/1/2021	245,000.00
5086 - SFNB T-Note; 11/19/20	5086	1/1/2021	245,000.00
5087 - SFNB T-Note; 1/18/2022	5087	1/1/2021	200,000.00
5088 - SFNB T-Note; 1/18/2022	5088	1/1/2021	200,000.00
5089 - SFNB T-Note; 1/31/2022	5089	1/1/2021	200,000.00
5090 - SFNB T-Note; 1/28/2022	5090	1/1/2021	200,000.00
5091 - SFNB T-Note; 01/31/202	5091	1/1/2021	200,000.00
5092 - SFNB T-Note; 3/28/2022	5092	1/1/2021	245,000.00
5093 - SFNB T-Note; 4/21/22	5093	1/1/2021	10,000.00
5094 - SFNB T-Note; 5/12/22	5094		0.00
5095 - SFNB T-Note; 5/16/22	5095	3/31/2021	0.00
5096 - SFNB T-Note; 5/19/22	5096	1/1/2021	55,000.00
5097 - SFNB T-Note; 12/2/2020	5097	1/1/2021	245,000.00
5098 - SFNB T-Note; 3/25/2021	5098	3/31/2021	200,000.00
			Tot: \$16,059,209.35

Page 1 of 1

Parameters; Date Range: 3/1/2021-3/31/2021	/31/2021	Selected Funds:	s: 146	✓ Summary	~								
Fund - Revenue Code	Beginning	Cash	Void		Tax Transfer	Com	pio/			Tax Transfer	Com	Other	Ending
1000 * County General Fund	2 RGS 288 85	118 838 24	4 807 58	10 02 044 10	116 660 06	Earned	Keceipts W	_l_	Transfer Out	Ö	Charged	Checks	Balance
4004 *Caramination Dallace	13 608 35	1 0 0	00.100,	25,041.10	00'000'01	00.0	(ec.10e,21)	(00'100'50')	(45,643,64)	0.00	(3,520.19)	0.00	2,378,287.00
TOTAL COLOURANTES REHEI FUND	13,508,35	nn'n	0.00	0.00	0.00	0.00	0.00	(9,293.00)	0.00	0.00	0.00	0.00	4,315,35
1006 **Coronavirus Relief Cares ACT	837,388.93	0.00	0.00	0.00	0.00	0.00	00:00	(185,151.63)	0.00	0.00	000	0.00	652,237.30
1801 Mfg Revenue Bond	13,615,44	0.00	0.00	0.00	0.00	00.00	00:00	0.00	0.00	0.00	00'0	0.00	13,615.44
1802 County Casino Revenue	86,123.50	108,047.20	0.00	00'0	0.00	0.00	0.00	0.00	(192,009.76)	D'0C	(2,160.94)	00.00	0.00
1803 * Juvenile Justice Center	4,69	13,588.54	0.00	110,844.24	0.00	00'0	0.00	(124,236.35)	0,00	0.00	(196,59)	0.00	4,53
1804 * Solid Waste Contract Fund	0.18	00'0	0.00	227,998.81	0.00	0.00	0.00	(227,998.99)	00'0	0.00	0.00	0.00	0.00
1805 * Sales Tax/Public Safety Fund	1,094,617.36	224,858.11	287.16	714.65	0.00	0.00	0.00	(110,933.96)	(110,839.62)	0.00	(4,511,45)	00'0	1,094,192.25
1806 * Jeff Co Adult Jail Medical Fund	49,667.82	0.00	0.00	33.63	0.00	00'0	0.00	00:00	00'0	0.00	(0.67)	0.00	49,700.78
1807 RMC - District Court	0.00	17,593.85	13,936.94	0.00	0.00	0.00	0.00	0.00	0.00	0.00	0.00	(31,530.79)	0.00
1808 * Environmental Enforcement Officer	38,578.62	0.00	00'0	24.94	0.00	0.00	00'0	(5,068.45)	0.00	D.0C	(0.50)	0.00	33,534.61
1809 * FINS & Truancy Fund	60,720.93	26,703.73	291.40	43.78	0.00	0.00	00.00	(18,281.34)	0.00	D.0C	(0.88)	0.00	69,477.62
1810 * Jury Fees Fund	1,032.41	0.00	0.00	0.70	0.00	0.00	0.00	00:00	0.00	0.00	(0.01)	0.00	1,033.10
1811 * Postage Fund	3,940.88	0.00	0.00	0.00	0.00	0.00	0.00	00'0	0.00	0.00	0.00	00'0	3,940.88
1812 * Solid Waste	148,429.64	152,628.44	0.00	109.30	0.00	0.00	0.00	(24,779.65)	(227,998.81)	0.00	(3,054.76)	00.0	45,334,16
1813 * Jeff. Co. Adult Jail Fund	16,32	56,941.67	2,757.72	244,851.05	0.00	0.00	00:00	(303,377,78)	00.00	0.00	(1,139,12)	(36.00)	13.86
1814 Jeff Co Emergency Reserve Fund	457,780.68	5,258.07	0.00	144,007.32	0.00	0.00	00.00	0.00	(28,178.50)	0.00	0.00	0.00	578,867.57
1815 * Jeff Co Hosp Insurance	17,698.40	5,155.55	0.00	11.41	0.00	0.00	0.00	(8,091.94)	0.00	0.00	(0.23)	0.00	14,773.19
1816 Stop-Loss Insurance	2,436.21	0.00	0.00	00'0	0.00	0.00	0.00	0.00	0.00	0.00	00'0	0.00	2,436.21
1817 * Jeff Co Workers Comp	17,569.39	0.00	0.00	11.90	0.00	00'0	0.00	00.00	0.00	0.00	(0.24)	0.00	17,581.05
1818 " Jeff Co Unemploy Insurance	464.59	0.00	0.00	0.31	00'0	0.00	00.0	00.0	0.00	0.00	(0.01)	0.00	464.89
1819 * District Court Fund	80,027.69	00'0	11,294.80	43.30	00.0	0.00	00'0	(51,433.07)	0.00	0.00	(0.87)	0.00	39,931.85
1900 ** Tri-Co Drug Task Force Grant Fund	63,870.38	1,814.29	00'0	0.00	0.00	0.00	00:00	(4,074.95)	0.00	0.00	0.00	0.00	61,609.72
1901 ** Fins & Truancy Grant Fund	107,879.17	0.00	0.00	00:00	0.00	0.00	0.00	(1,921.92)	0.00	0.00	0.00	0.00	105,957.25
1910 **Tri-Co Drug Task Force Seized Assets	112,092.57	0.00	0.00	0.00	0.00	0.00	0.00	0.00	0.00	0.00	0.00	0.00	112,092.57
2000 * County Road	2,162,642.93	236,277.68	815.42	29,705.49	26,528.18	0.00	(1,176.43)	(397,328.27)	0.00	0.00	(4,385.30)	0.00	2,053,079,70
2003 County Wholesale Fuel Tax	278,015.27	17,772,30	0.00	00.00	00.00	0.00	0.00	00:00	0.00	00'0	(355.45)	0.00	295,432.12
3000 * Co. Treasurers Automation Fund	91,656.80	00'0	0.00	2,915.93	0.00	00'0	00'0	(379.36)	0.00	00'C	(1.24)	0.00	94,192.13
3001 *Collectors Auto Fund	278,829.82	0.00	00'0	185.15	00'0	00'0	0.00	(11,449.78)	0.00	00.0	(3.70)	0.00	267,561.49

Jefferson County Treasurer

Page 1 of 6

ange:	3/1/2021-3/31/2021	Selected Funds:	146	✓ Summary	>-								
Fund - Revenue Code	Beginning Balance	Cash Receipts	Void Checks	Transfer Tax Transfer In In	ax Transfer In	Com	Void Receipts W	Warrants Paid	Tranefor O:+	Tax Transfer	Charmod	Other	Ending
3002 * Circuit Court Automation Fund	4,291.54	703.26	0.00	3.34	0.00	0.00	00.0	0.00	0.0	C.00	(14.14)	0.00	4,984.00
3004 Assessor's Amendment 79 Fund	77,293.16	00'0	0.00	52.34	00:00	00.0	0.00	0.00	0.00	0.00	(1.05)	0.00	77,344.45
3005 County Clerks Cost Fund	16,258.26	853.68	0,00	11.54	0.00	00.00	0.00	0.00	0.00	0.00	(17.30)	0.00	17,106.18
3006 *Recorders Cost Fund	220,810.36	23,770.00	0.00	161.67	00:00	00.00	0.00	(9,807.59)	0.00	00.00	(478.63)	0.00	234,455.81
3008 * Co Library	1,349,182.28	00:00	0.00	917.90	9,004.74	00.00	0.00	0.00	0.00	0.00	(198.46)	0.00	1,358,906.46
3012 Child Support Cost Fund	5,788.26	16.00	00:00	00'00	0.00	00'0	00:00	0.00	0.00	00.0	(0.32)	00'0	5,803.94
3017 Detention Facilities M & O Fund	3,036,945.17	218,764.29	0.00	2,010.76	0.00	00:00	0.00	00'0	(244,836.91)	00'0	(4,415.51)	0,00	3,008,467.80
3019 * Boating Sfty & Enforcement	8,611,55	0.00	0.00	5.83	0.00	00:00	0.00	00'0	0.00	0.00	(0.12)	00'0	8,617.26
3020 * Emergency 9-1-1 Fund	813,54	24,758.60	0.00	6.41	0.00	00:00	0.00	0.00	(25,076.97)	0.00	(495.30)	0.00	6.28
3022 * Emergency Vehicle Fund	5,855.14	500.00	00'0	4.18	0.00	00'0	0.00	0.00	0.00	00'0	(10.08)	00:0	6,349.24
3025 * Pros Atty Victim Witness	216,942.35	1,938.71	0.00	3,286.35	0.00	00.00	0.00	(1,387,63)	0.00	00.3	(41.75)	0.00	220,738.03
3026 *Indigent Criminal Defense Fund	227,093.04	8,484.85	0.00	414.79	00'0	00.0	0.00	(3,424.27)	0.00	00.0	(90.51)	0.00	232,477.90
3027 District Court Cost	6,795.85	1,189.82	0.00	3,144.98	0.00	0.00	0.00	0.00	0.00	00.3	(23.94)	0.00	11,106.71
3028 * Adult Drug Ct Fund	38,760.89	204.90	0.00	26.37	00:00	0.00	0.00	0.00	0.00	0.00	(4.63)	00'0	38,987.53
3031 Circuit Ct Juve Div/Juve Pro Fee Fund	d 2,908.74	733.75	0.00	2.39	0.00	0.00	00.00	0.00	0.00	00:0	(14.74)	00.0	3,630,14
3032 Juvenile Ct Representation	4,904.60	00.00	0.00	00.00	0.00	00'0	0.00	0.00	00'0	00.0	0.00	00'0	4,904.60
3036 *Recycling Fund	21,619.61	27,760.00	00.00	13.42	00:00	0.00	0.00	(24,348.92)	0.00	00'0	(555.47)	0.00	24,488.64
3039 Circuit Clerk Commission Fund	3,682.15	0.00	00'0	2.49	0.00	00'0	00.0	0.00	0.00	00:0	(0.05)	00'0	3,684.59
3042 Assessor's Late Assessment Fee Fund	id 7,251.21	0.00	0.00	0.00	102.00	00'0	00'0	0.00	(989.97)	0.00	(2.04)	0.00	6,361.20
3401 * Juvenile Justice Education	487,489.51	151,977.69	0.00	412.11	0.00	00.00	0.00	(54,325.04)	0.00	00.00	(8.24)	0.00	585,546.03
3402 * Reserve Fund-Rural Fire Protection	60,010.00	00'0	00.0	0.00	0.00	00'0	00.00	0.00	0.00	00.0	0.00	00'0	60,010.00
3403 * MECA (Metro Emer Comm Assn)	399,935.47	120,224.08	0.81	384,332.18	0.00	00'0	00.0	(174,409.23)	0.00	00:0	(7.53)	00.00	730,075.78
3404 9-1-1 Emergency Sys Reserve	13,895.76	00'0	0.00	9.41	0.00	0.00	0.00	0.00	0.00	00.0	(0.19)	00'0	13,904.98
3405 9-1-1 CMRS Fund	345,884.52	305,661,85	0.00	189.24	00'0	0.00	0.00	0.00	(337,876.52)	00'0	(6,137.02)	00:0	308,722.07
3406 * Insurance Reimbursement Fund	9,671.59	00:00	0.00	00'0	0.00	00'0	0.00	0.00	0.00	00.0	0.00	0.00	9,671.59
3409 Jail Operation Fund	20,808.39	10,527.23	0.00	113.85	0.00	00'0	0.00	0.00	0.60	0.00	(210.91)	0.00	31,238.56
3410 Judicial Enhancement	00'0	0.00	0.00	00'0	0.00	00'0	00'0	0.00	0.00	00'0	0.00	0.00	0.00
3411 * Economic Development Sales Tax	00.00	0.00	0.00	0.00	0,00	0.00	0.00	0.00	0.05	00.0	0.00	00.00	00.00
3412 1st Div Crt Ct Jury Assess Fee	0.00	0.00	0,00	00'0	0.00	00'0	0.00	0.00	0.69	0.00	0.00	0.00	00'0

Fund - Revenue Code Beginning Balance 3414 Waste Tire Felly Closure Cost Fund 3,740.00 3801 * Counthouse See Fund 3,740.00 3802 * Victims of Crime Fund 3,505 ** JC Drug Ct Accountability Grnt Fund 3,506 **Fire Prevention & Safety Fund 3,506 **Justice Equitable Sharing Grant Program 3,707 **Iressury Equitable Sharing Program Grant 3,709.00	Cash Receipts 0.00 16,868.21 0.00 0.00 892.15 0.00 110,685.42 0.00 0.00	Checks 0.00 0.00 0.00 0.00 0.00 0.00 0.00 0.	Transfer Tax Transfer In	Ear	Void Receipts Warrants Paid 0.00 0.00	- 1	Transfer Out	Tax Transfer Out	Com Charged 0.00	Other Checks 0.00	Ending Balance
	0.00 16,868.21 0.00 0.00 0.00 110,685.42 0.00 0.00 0.00	0.00			0.00	1	100 000	0.00	0.00	0.00	Datailee
29,83 6,36 91,71	0.00 16,868.21 0.00 0.00 882.15 0.00 110,685.42 0.00 0.00	000000000000000000000000000000000000000					0.00		6	6	3,740.00
	16,868.21 0.00 0.00 892.15 110,685.42 0.00 0.00	000000000000000000000000000000000000000			0.00	0.00	0.00	0.00	0.00	00.0	9.51
6,36 ram 91,71 nt 18,22	0.00 0.00 0.00 892.15 0.00 0.00 0.00 0.00	000000000000000000000000000000000000000		0.00	0.00	(20,575.46)	0.00	00'0	00'0	00'0	26,132.10
91,71 18,22	0.00 0.00 892.15 0.00 110,685.42 0.00 0.00	00.0		0.00 0.00	0.00	0.00	0.00	0.00	00:00	00:00	6,364.38
91,7.	0.00 892.15 0.00 110,685.42 0.00 0.00	0.00 0.00 0.00 0.00 0.00 0.00		0.00 0.00	0.00	0.00	00:00	0.00	00.0	00'0	0.68
	892.15 0.00 110,685.42 0.00 0.00	0.00 0.00 0.00 0.00 0.00 0.00	0.00	0.00 0.00	00'0	00'0	00:00	0.00	00'0	0.00	00'0
	0.00 110,685.42 0.00 0.00 0.00	0.00 0.00 0.00 0.00 0.00	0.00	0.00 0.00	00'0	0.00	00:0	0.00	00:00	00'0	92,605.66
	110,685.42 0.00 0.00 0.00 0.00	0.00 00.0 00.0 00.0	0.00	0.00 0.00	0.00	0.00	00:0	0.00	0.00	00'0	18,220.09
3510 * Recycling Res Recovery Grant Fund 58,954.94	0.00 0.00 00.0	0.00 0.00 0.00	0.00	0.00 00.00	0.00	(2,060.14)	00.00	00:00	0.00	0.00	167,580.22
3512 *E-Waste Grant Fund 0.00	0.00	0.00 0.00 0.00	0.00	0.00 0.00	0.00	0.00	00.00	0.00	0.00	00.0	00'0
3513 **Opioid Program Category 2	0.00	0.00	21,708.54 0	0.00 00.00	00'0 .	(21,708.54)	00.00	00:00	0.00	00.00	00'0
3514 **Opiod Program Category 4 0.00	0.00	0.00	0,00	0.00 00.00	00.00	0.00	0.00	00:00	0.00	0.00	00'0
3515 **Hazard Mitigation Grant Program 0.00			0,00	0.00 0.00	0.00	0.00	0.00	00:0	0.00	00.00	00'0
3516 **Flood Mitigation Assistance Grant 0.00	0.00	0.00	79.36 0	0.00 0.00	00'0	(79.36)	00'0	00 0	0.00	0.00	0.00
3517 **Flood Mitigation Buy-Out Grant 0.00	0.00	0.00	0.00	0.00 0.00	00:0	00'0	00:00	00 0	0.00	0.00	00.00
3519 *Coronavirus Emergency Supp Funding (C 0.00	0.00	00:00	0.00	0.00 0.00	00'0	0.00	00'0	00 0	00:00	00'0	00'0
3520 * Tucker Community Grant Fund 2,917.00	00:00	00'0	0.00	0.00 0.00	00:00	00'0	00:00	00 0	00:00	00'0	2,917.00
4800 * Jeff Co Construction 166,246.12	00'0	0.00	112.57 0.	0.00 0.00	0.00	00'0	00:00	00 0	(2.25)	0.00	166,356.44
4801 * Jeff Co Courthouse Bidg 531.35	00:00	0.00	0.36 0.	0.00 0.00	0.00	0.00	00'0	00 0	(0.01)	00:00	531.70
5800 Co Library - Capt Imp 0.00	0.00	0.00	0.00 1,596,64	64 0.00	0.00	0.00	00'0	0 0	(31.93)	(1,564.71)	00'0
6000 Treasurer's Commission 0.00	0.00	00'0	0.00	0.00 34,100.40	0.00	0.00	(34,100.40)	000	00'0	00:00	00.00
6002 10% Holdback 0.00	0.00	0.00	0.00	0.00 00.00	0.00	0.00	00'0	00 0	00'0	00:00	00.0
6003 Property Tax Relief Fund 0.00	19,076.00	0.00	0,00	0.00 0.00	0.00	0.00	0.00	(19,076.30)	00.0	00'0	00'0
6004 Delinquent Personal Tax 0.00	0.00	0.00	0.00 194,838.69	00.00	00:00	0.00	0.00	(194,838.59)	0.00	0.00	00:00
6005 Delinquent Real Estate Tax 0.00	0.00	0.00	0.00 74,447.37	37 0.00	00:00	00:00	0.00	(74,447.37)	0.00	0.00	00.0
6007 State Land Redemption 0.00	20,341.76	0.00	0.00	0.00 0.00	00'0	00'0	0.00	(20,341.76)	00'0	0.00	00:00
6009 * Law Library 106,562.81	5,491,40	00'0	470.89 0.	0.00 0.00	00:00	(3,857.63)	0.00	00 0	(1-1.29)	00'0	108,556.18
6010 Jefferson Co. Admin Of Justice 0.00	18,144.75	0.00	0.00	0.00 0.00	0.00	0.00	(14,097.05)	000	(362,90)	(3,684.00)	08'0
6011 Interest Earned 0.00	9,435.06	0.00	0.00	0.00 0.00	0.00	0.00	(9,435.06)	30 O	0.00	00.00	00'0

Jefferson County Treasurer


ange:	3/1/2021-3/31/2021	Selected Funds:	s: 146	✓ Summary	Ž								
Fund - Revenue Code	Beginning Balance	Cash	Void	Transfer In	Tax Transfer In	Com	Void Receints W	Void Receints Warrants Daid	Transfer Out	Tax Transfer	Chargod	Other	Ending
6013 Common School - Unapportioned			00.0	0.00	0.00	00'0	00'0	1	0.00	0.00	0.00	0.00	0.00
6016 County Fire Protection Premium Tax Fund	Tax Fund 0.00	00:00	00'0	0.00	0.00	00'0	0.00	0.00	0.00	0.00	0.00	0.00	000
6017 Co Sheriff's Office Fund	00'0	34,168.10	00'0	0.00	0.00	0.00	00'0	0.00	0.00	0.00	0.00	(34,168.10)	0.00
6400 Advance Tax Collector	00'0	1,187,290.15	0.00	00'0	0.00	0.00	0.00	0.00	00.00	(727,290.15)	0.00	0.00	460,000.00
6407 Delinquent Lot Clearance	0.00	0.00	0.00	0.00	6.72	0.00	0.00	00'0	00'0	(6.72)	0.00	0.00	0.00
6408 Delinquent Utility Tax	00'0	00'0	0.00	0.00	00'0	00'0	00.00	0.00	00.00	0.00	0.00	0.00	0.00
6409 Delinquent Improvement Tax	00'0	00:00	0.00	0.00	173.40	00'0	00'0	0.00	00'0	(173.40)	0,00	0.00	0.00
6410 Tax Protest Fund	0.00	0.00	0.00	0.00	00'0	00:0	0.00	00'0	0.00	0.00	0.00	0.00	00'0
6600 Pine Bluff - General	2.40	00'0	0.00	2.11	36,072.32	00'0	0.00	0.00	0.00	0.00	(90.18)	(35,984,55)	2.10
6601 Pine Bluff - Road	0.68		0.00	0.60	9,977.31	00'0	0.00	0.00	00.00	0.00	(24.94)	(9,953,05)	0.60
6602 Pine Bluff - Library	0.72		0.00	0.63	10,627.59	0.00	0.00	0.00	0.00	0.00	(26.57)	(10,601,74)	0.63
6603 Pine Bluff - Policemen	0.45	0.00	0.00	0,40	6,639.10	0.00	0.00	0.00	0.00	0.00	(16.59)	(6,622.95)	0.40
6604 Pine Bluff - Firemen	0.45	00.00	0.00	0.40	6,639.10	0.00	0,00	0.00	0.00	00'0	(16.59)	(6,622.96)	0.40
6605 Pine Bluff - Bonds	00'0	00'0	0.00	0.00	0.00	0.00	0.00	0.00	00'0	0.00	0.00	0.00	0.00
6606 Pine Bluff Lib - Capt Imp	0,00		00'0	0.00	19,145,98	0.00	0.00	0.00	0.00	0.00	(47.86)	(19,098.12)	00.0
6610 Altheimer - General	0.04	00'0	0.00	0.05	762.86	00'0	00'0	00'0	00'0	00'0	(1.92)	(760.98)	0.05
6611 Altheimer - Road	0.01	00.00	0.00	0.01	228.92	0.00	00'0	0.00	0.00	0.00	(0.57)	(228.36)	0.01
6620 Humphrey - General	0.01	0.00	0.00	0.01	164.91	00:00	00'0	0.00	0.00	0.00	(0.41)	(164.51)	0.01
6630 Redfield - General	60'0	0.00	0.00	0.11	1,831.30	0.00	0.00	0.00	0.00	0.00	(4.58)	(1,826.81)	0.11
6631 Redfield - Road	0.03	00.0	0.00	0.03	549.47	0.00	0.00	0.00	0.00	0.00	(1.37)	(548.13)	0.03
6640 Sherrill - General	00'0	0.00	0.00	0.01	130.47	0.00	0.00	0.00	0.00	0.00	(0.32)	(130.15)	0.01
6650 Wabbaseka - General	0.01	00:00	0.00	0.01	193,15	0.00	0.00	0.00	00'0	0.00	(0.48)	(192.68)	0.01
6660 White Hall - General	0.32	0.00	0.00	0.37	6,476.47	0.00	0.00	00'0	0.60	0.00	(16.20)	(6,460.59)	0.37
6661 White Hall - Road	0.10		0.00	0.11	1,943.12	00'0	0.00	0.00	0.60	00'0	(4.86)	(1,938.36)	0.11
6700 Pine Bluff SD 3	9,840.48	125,097.31	0.00	14.63	209,170.21	0.00	00.00	(125,097.31)	0.60	0.00	(522,96)	(218,487.77)	14.59
6710 Dollarway SD 2	2,768.56	39,174.02	0.00	4.47	64,087.99	0.00	00:00	(39,174.02)	0,00	0.00	(160.23)	(66,696.33)	4.46
6720 Altheimer Unified SD 22	1,052.81	90'0	0.00	0.25	0.00	00'0	00:00	(0.06)	00.00	00'0	0.00	(1,052.81)	0.25
6730 Watson Chapel SD 24	6,487.80	78,963.98	0.00	7.78	107,969.32	0.00	0.00	(78,963.98)	0.00	00:00	(269.93)	(114,187.21)	7.76
6740 White Hall SD 27	7,119.44	81,226.37	0,00	8.90	127,674.20	0.00	0.00	(81,226.37)	0.00	0.00	(319.19)	(134,474.47)	8.88

General Ledger Balances by Fund -- Month 3 (FY2021)

Parameters: Date Range:	3/1/2021-3/31/2021	Selected Funds:	146	☑Summary									
Fund - Revenue Code	Beginning Balance	Cash Receipts	Void Checks	Transfer Tax T	Tax Transfer In	Com	Void Receints Wa	Warrante Daid	Transfor O	Tax Transfer	Com	Other	Ending
6750 Humphrey-DeWitt SD	0.20	1,585.70	00'0		2,416.10	0.00		ı	0.00	0.00	(6.04)	(2,410.26)	0.13
6760 Arkansas Co SD 1	0.00	0.00	00'0	0.00	00'0	0.00	0.00	0.00	0.00	0,00	0.00	0.00	0.00
6800 Cousart Bayou	0.00	0.00	0.00	00'0	00.0	0.00	0.00	0.00	00'0	00.0	00'0	0.00	0.00
6801 Drainage District #4	00'0	0.00	0.00	0.00	0.00	0.00	0.00	0.00	0.00	0.00	00'0	0.00	0.00
6802 Drainage District #7	0.00	0.00	0.00	0.00	0.00	0.00	00'0	0.00	0.00	0.00	00.0	0.00	0.00
6803 Farrelly Lake Levee Dst	0.00	0.00	0.00	0.00	0.00	0.00	0.00	0.00	0.00	0.00	0.00	0.00	0.00
6804 Five Forks Drainage Dst	0.00	0.00	00'0	0.00	0.00	0.00	0.00	0.00	0.00	0.00	0.00	0.00	0.00
6805 Flat Bayou Drainage Dst	0.01	00.00	00'0	0.00	0.00	0.00	0.00	0.00	0.00	0.00	0.00	0.00	0.01
6806 Frenchtown-Auburn Levee	0.01	0.00	0.00	0.00	0.00	0.00	0.00	0.00	0.00	00.0	0.00	0.00	0.01
6807 Grady-Gould Watershed	00'0	0.00	0.00	00:00	00'0	0.00	0.00	00.0	0,00	00:00	00:0	00.00	0.00
6808 Harding Drainage Imp Dst	0.01	00'0	0.00	0.00	0.00	0.00	00'0	0.00	0.00	0.00	00:00	0.00	0.01
6810 Levee District #3	4.79	0.00	0.00	0.00	00'0	0.00	00'0	00:00	0.00	0,00	00.00	00:0	4.79
6811 New Gascony Levee Dst	0.00	0.00	0.00	0,00	0.00	0.00	0.00	00'0	0.00	00'0	0.00	00.0	0.00
6812 Pinewood Sewer Imp Dst	00:00	0.00	00'0	0.00	0.00	0.00	0.00	0.00	0.00	00:00	00.00	0.00	0.00
6813 Plum Bayou Levee Dst	0.00	0.00	0.00	0.00	0.00	0.00	0.00	0.00	00'0	0.00	0.00	0.00	00.0
6814 Plum Bayou Irrigation Dst	0.00	00'0	00'0	0.00	0.00	0.00	0.00	0.00	00'0	0.00	00'0	00:0	0.00
6815 Salt Bayou Drainage Dst	0,43	0.00	0.00	0.00	0.00	0,00	0.00	0.00	0.00	0.00	00.0	00:0	0.43
6817 Sub Dst 1 - Bradley Slough	00:00	0.00	0.00	0.00	0.00	0.00	0.00	0.00	0.00	0.00	0.00	0.00	00.00
6818 Suburbia Sewer Imp #11	8,884.51	0.00	0.00	6.02	0.00	0.00	0.00	00.0	0.30	0.00	(0.01)	0.00	8,890.52
6819 Timber Tax	0.01	0.00	0.00	0.00	18.40	0,00	0.00	0.00	0.30	0.00	(0.02)	(18.39)	00'0
6820 Waterloo Drainage Dst	0.00	0.00	0.00	0.00	0.00	0.00	00.0	0.00	00'00	0.00	0.00	00'0	00.00
6821 Bayou Meto Water Mgmt Imp Dist	iist 1.52	00'0	00'0	0.00	0.00	0.00	00:00	0.00	0:30	0.00	0.00	0.00	1.52
6822 Country Estates POI Dist	00'0	0.00	0.00	0.00	0.00	0.00	0.00	0.00	00'0	0.00	0.00	0.00	00:00
6823 Sewer Improvement Dst #39	00'0	0.00	0.00	0.00	0.00	0.00	0.00	00'0	00'0	0.00	00.00	0.00	0.00
6824 Village At Redfield Project	00'00	0.00	0.00	0.00	0.00	0.00	0.00	00'0	0.00	0.00	0.00	0.00	00.0
6825 Long Lake Drn Dst	0.00	0.00	0.00	0.00	0.00	0.00	0.00	0.00	00:00	0.00	0.00	0.00	00.0
6826 Linwood Moscow FD Residential	iat 0.00	0.00	0.00	00'0	0.00	00'0	0.00	0.00	00.00	0:00	00.00	0.00	00:00
6827 Linwood Moscow FD Commercial	ial 0.00	0.00	00.00	0.00	0.00	0.00	00.00	0.00	00.00	0.00	0.00	0.00	0.00
6828 Southeast FD Residential	0.00	0.00	0.00	0.00	90.00	0.00	0.00	0.00	0.00	0.00	(0.12)	(89.88)	0.00

Jefferson County Treasurer

arameters: Date Kange:	Parameters: Date Kange: 3/1/2021-3/31/2021 Selected Funds: 146	Selected Funds:	146	✓ Summary	y Y								
	Beginning Cash		Void	Transfer	Transfer Tax Transfer	Com	Void		-	fax Transfer	Com	Other	Ending
	Balance		Checks	n In	u,	Earned	Earned Receipts Warrants Paid Transfer Out	aid Tra		tino O	Out Charged	Checks	Balance
	0.00		0.00	0.00	00'0	00.0	00.00	00.0	00'0	0.00	00:00	0.00	0.00
		\$3,632,986.82	\$	\$1,271,083.41		\$34,100.40	(\$2,911,213.19)	.19)	(8)	31,036,174.09)	25	(\$709,534.67)	
	16,029,766.38	.,	\$31,281.83		\$1,036,174.09	_	(\$14,077.82)	(\$1,2	1,271,083.41}	<u> </u>	(\$34.100.40)		16,059,209.35



Vonysha Goodwin Jefferson County Treasurer

TREASURER'S CERTIFICATION

I, Vonysha Goodwin, Treasurer of Jefferson County, Arkansas, do hereby certify that the following report is true and correct to the best of my knowledge and belief.

\sqrt{C}	mush	Loode	Subs	cribed and	sworn to	before me
this t	11 274	day of _	1/1	, 2021.		

JEFFERSON COUNTY TREASURER'S REPORT Financial Highlights

April, 2021

** NEW COLUMN

		1/1/2021	4/30/2021	4/30/2020	2021	2020	DIFF(-)+ AT A GLANCE
_	ALL FUNDS COMBINED						
	BALANCE RECEIPTS	16,568,741.33	18,580,651.26 10,551,375.76	10,476,855.39 4,031,954.74	26,408,356.36	17,935,943.44	8,472,412.92
	EXPENDITURES		8,029,933.85	4,031,934.74	24,394,039.56	18,262,045.52	6,131,994.04
5			-,,	,	, ,		
6	CO. GENERAL FUND-1000						
	BALANCE	3,498,583.94	2,177,758.10	1,129,079.42			
	REVENUE PROJECTIONS APPROPRIATION	10,517,712.00 9,140,367.35	10,517,712.00 9,168,807.59	9,613,112.00 8,618,323.74			
	RECEIPTS	3,140,507.55	430,721.32	347,522.05	1,897,585.09	1,793,596.13	103,988.96
	EXPENDITURES		631,250.22	829,243.23	3,218,410.93	3,228,722.60	(10,311.67)
	AVAILABLE FOR APPROPRIATION	1	357,817.14	94,160.99			
13	CO BOAD FUND 2000						
	CO. ROAD FUND-2000 BALANCE	2,246,693.85	1,992,881.34	1,004,743.88			
	REVENUE PROJECTIONS	6,307,100.00	6,307,100.00	5,266,800.00			
	APPROPRIATION	5,228,426.93	5,489,628.78	4,497,366.61		•	
18	RECEIPTS		296,272.68	278,567.22	1,226,207.45	1,249,514.80	(23,307.35)
	EXPENDITURES		356,471.04	384,159.65	1,480,019.96	1,554,055.59	(74,035.63)
20 21	AVAILABLE FOR APPROPRIATION	1	186,761.22	242,753.39			
	CO. ADULT JAIL FUND-1813						
	BALANCE	13,418.93	6,652.09	14.31			
24	REVENUE PROJECTIONS	5,000,000.00	5,000,000.00	3,547,050.00			
	APPROPRIATION	4,135,856.97	4,135,856.97	1,993,187.67			(= -
	RECEIPTS		241,328.00	255,712.98	970,439.52	994,938.07	(24,498.55)
	EXPENDITURES AVAILABLE FOR APPROPRIATION	ı	234,689.77 <i>364,143.03</i>	255,711.77 1,199,157.33	977,206.36	1,009,601.47	(32,395.11)
29	AVAILABLE FOR AFFROERIATION	•	304,143.03	1,133,137.33			
30	DISTRICT COURT FUND-1819	9					
31	BALANCE	4.46	5,976.64	12.33			
	REVENUE PROJECTIONS	585,000.00	585,000.00	585,000.00			
	APPROPRIATION	520,734.70	520,734.70	501,566.33	103 909 96	402 252 25	11,456.51
	RECEIPTS EXPENDITURES		42.21 33,997.42	620.87 29,899.05	193,808.86 187,836.68	182,352.35 182,341.66	5,495.02
	AVAILABLE FOR APPROPRIATION	1	5,765.30	24,933.67	107,050.00	102,5 12.00	2,122102
37			,	,			
38							
	JUVENILE JUSTICE FUND-18	_	5.20	0.00			
	BALANCE REVENUE PROJECTIONS	28,613.66 1,224,267.00	5.22	0.39			
	APPROPRIATION	1,604,961.85	1,224,267.00 2,505,719.17	1,240,742.00 918,722.28			
	RECEIPTS	1,00-1,501.05	93,730.24	119,279.38	356,636.46	474,003.77	(117,367.31)
44	EXPENDITURES		93,729.55	119,279.94	385,244.90	483,957.30	(98,712.40)
45	AVAILABLE FOR APPROPRIATION	1	0.00	197,945.52			
46							
	DETENTION FACILITIES M &	O FUND-3017 2,720,836.80	1 106 407 67	2 164 127 22			
	BALANCE REVENUE PROJECTIONS	2,720,836.80 4,633,000.00	1,186,427.67 4,633,000.00	2,164,127.22 2,633,000.00			
	APPROPRIATION	4,135,856.97	4,135,856.97	2,302,200.00			
	RECEIPTS	,,	17,244.73	203,566.90	696,470.85	838,063.56	(141,592.71)
52	EXPENDITURES		189,723.52	202,877.84	581,318.64	485,226.52	96,092.12
	AVAILABLE FOR APPROPRIATION	I	33,843.03	67500.00			
54 55	PUBLIC SAFETY SALES TAX F	IIND-1205					
	BALANCE	995,787.88	1,039,527.70	539,041.91			
	REVENUE PROJECTIONS	2,930,500.00	2,930,500.00	2,680,500.00			
	APPROPRIATION	2,458,133.94	2,511,884.09	2,285,633.45			
	RECEIPTS		190,152.07	209,575.74	929,139.36	862,503.51	66,635.85
	EXPENDITURES	•	244,816.62	232,256.65	695,171.84	772,099.92	(76,928.08)
62	AVAILABLE FOR APPROPRIATION	•	125,565.91	126,816.55			
	INTEREST EARNED-6011		6,372.68	10,856.32	30,004.99	44,035.18	(14,030.19)

Bank Ledger

Jefferson Countv Treasurer

Jefferson County Treasure	Account Num	Last Transaction Date	Balance (5/3/2021)
5001 - Simmons Bank	5001	4/30/2021	8,076,040.57
5003 - Relyance Bank @ .8%	5003	4/30/2021	6,672,138.17
5005 - SFNB Federal Grants Ac	5005	4/28/2021	882,472.52
5021 - SFNB Check/Warrant Ac	5021	4/30/2021	0.00
5075 - SFNB T-Note; 2/26/2021	5075		0.00
5076 - SFNB T-Note; 3/30/21@	5076		0.00
5077 - SFNB T-Note; 3/30/21@	5077		0.00
5078 - SFNB T-Note; 4/28/21	5078		0.00
5079 - SFNB T-Note; 4/28/23 1	5079		0.00
5067 - SFNB T-Note; 7/26/24	5067		0.00
5080 - SFNB T-Note; 9/12/2021	5080		0.00
5081 - SFNB T-Note; 9/3/2021	5081	1/1/2021	245,000.00
5082 - SFNB T-Note; 9/9/2021	5082		0.00
5083 - SFNB T-Note; 11/15/202	5083	1/1/2021	245,000.00
5084 - SFNB T-Note; 11/15/202	5084	1/1/2021	215,000.00
5085 - SFNB T-Note; 11/15/202	5085	1/1/2021	245,000.00
5086 - SFNB T-Note; 11/19/20	5086	1/1/2021	245,000.00
5087 - SFNB T-Note; 1/18/2022	5087	1/1/2021	200,000.00
5088 - SFNB T-Note; 1/18/2022	5088	1/1/2021	200,000.00
5089 - SFNB T-Note; 1/31/2022	5089	1/1/2021	200,000.00
5090 - SFNB T-Note; 1/28/2022	5090	1/1/2021	200,000.00
5091 - SFNB T-Note; 01/31/202	5091	1/1/2021	200,000.00
5092 - SFNB T-Note; 3/28/2022	5092	1/1/2021	245,000.00
5093 - SFNB T-Note; 4/21/22	5093	1/1/2021	10,000.00
5094 - SFNB T-Note; 5/12/22	5094		0.00
5095 - SFNB T-Note; 5/16/22	5095	3/31/2021	0.00
5096 - SFNB T-Note; 5/19/22	5096	1/1/2021	55,000.00
5097 - SFNB T-Note; 12/2/2020	5097	1/1/2021	245,000.00
5098 - SFNB T-Note; 3/25/2021	5098	3/31/2021	200,000.00
			Tot: \$18,580,651.26

Page 1 of 1 Printed: 5/3/2021 1:27:54 PM

General Ledger Balances by Fund -- Month 4 (FY2021)

Parameters: Date Range: 4/1/2021 4/30/2021	4/30/2021	Selected Funds:	5: 148	✓ Summary	ıry								
Fund - Revenue Code	Beginning	Cash	Void	Transfer	Transfer Tax Transfer	Com	Void	:		Tax Transfer	Сош	Other	Ending
1000 * County General Fund	2 378 287 00	Receipts 145.679.12	Checks 761.07	In 65 582 21	10 219 745 85	Earned	Receipts W	Receipts Warrants Paid	Transfer Out	ont	Charged	Checks	Balance
4005 **Connection Bolief Bund	A 245 35			EOD 467 27	000	9 6	(20.002)	(or:ortore)	(40,000,00)	900	(0,014.27)	900	2,177,730.10
	4.010.00	00.0	00:0	12.104,050	00.0	0.00	0,00	00.0	(4,315,35)	0.00	0.00	00.00	598,467.27
Todo "Coronavirus Relier Cares ACI	05.162,260	0.00	0.00	0.00	0.00	00.0	0.00	(53,770.03)	(598,467.27)	0.00	00:00	0.00	0.00
1801 Mtg Revenue Bond	13,615.44	0.00	00'0	00.00	00'0	0.00	0.00	0.00	0.00	0.00	00'0	0.00	13,615,44
1802 County Casino Revenue	0.00	65,995.44	00'0	00'0	00:00	0.00	0.00	0.00	(64,675.53)	0.00	(1,319.91)	0.00	0.00
1803 * Juvenile Justice Center	4.53	36,660.80	0.00	57,069.44	0.00	0.00	0.00	(93,257.05)	00.00	00'0	(472.50)	0.00	5.22
1804 * Solid Waste Contract Fund	0.00	00'0	0.00	1,159.98	0.00	0.00	00.00	(1,159.98)	0.00	0.00	0.00	0.00	0.00
1805 * Sales Tax/Public Safety Fund	1,094,192.25	189,660.25	207.50	491.82	0.00	0.00	0.00	(184,156.96)	(57,064.11)	0.00	(3,803.05)	0.00	1,039,527.70
1806 * Jeff Co Adult Jail Medical Fund	49,700.78	0.00	0.00	23.73	0.00	0.00	0.00	00'0	0.00	00'0	(0.47)	00.0	49,724.04
1807 RMC - District Court	0.00	44,173.98	0.00	0.00	0.00	0.00	0.00	00.00	0.00	0.00	0.00	(44,173.98)	0.00
1808 * Environmental Enforcement Officer	33,534.61	557.73	0.00	15.17	0.00	0.00	0.00	(5,207.25)	0.00	0.00	(7.46)	0.00	28,892.80
1809 * FINS & Truancy Fund	69,477.62	42,856.91	60.00	6,020.76	0.00	0.00	0.00	(18,356.03)	0.00	00'0	(0.84)	0.00	100,058.42
1810 * Jury Fees Fund	1,033.10	0.00	0.00	0.49	0.00	0.00	0.00	0.00	0.00	0.00	(0.01)	0.00	1,033.58
1811 * Postage Fund	3,940.88	0.00	0.00	0.00	0.00	0.00	0.00	00'0	00.00	00.00	0.00	0.00	3,940.88
1812 * Solid Waste	45,334.16	203,993.45	0.00	27.52	0.00	0.00	0.00	(20,568.73)	(1,159.98)	00:00	(4,074.90)	0.00	223,551.52
1813 * Jeff. Co. Adult Jail Fund	13.86	58,918.45	0.00	182,409.55	0.00	0.00	0.00	(233,802.52)	00:0	00:00	(847.25)	(40.00)	6,652.09
1814 Jeff Co Emergency Reserve Fund	578,867.57	75.35	00'0	48,506.65	0.00	0.00	0.00	00'0	00.00	0.00	0.00	0.00	627,449.57
1815 * Jeff Co Hosp Insurance	14,773.19	3,815.55	0.00	6.98	0.00	0.00	0.00	(3,951.81)	0.00	0.00	(0.14)	0.00	14,643.77
1816 Stop-Loss Insurance	2,436.21	0.00	0.00	0.00	0.00	00'0	0.00	00.00	0.00	00:00	00'0	0.00	2,436.21
1817 * Jeff Co Workers Comp	17,581.05	0.00	0.00	8.39	0.00	00:0	0.00	00'0	0.00	00:0	(0.17)	0.00	17,589.27
1818 * Jeff Co Unemploy Insurance	464.89	0.00	00'0	0.22	0.00	0.00	0.00	0.00	0.00	0.00	00'0	0.00	465.11
1819 * District Court Fund	39,931.85	30.00	0.00	12.21	0.00	00:00	0.00	(33,997.18)	0.00	0.00	(0.24)	0.00	5,976.64
1900 ** Tri-Co Drug Task Force Grant Fund	61,609.72	3,900.25	00'0	0.00	0.00	0.00	0.00	(3,816.08)	0.00	0.00	00.0	00'0	61,693.89
1901 ** Fins & Truancy Grant Fund	105,957.25	0.00	00.00	0.00	0.00	0.00	0.00	(2,103.52)	00.0	00.00	0.00	0.00	103,853,73
1910 "Tri-Co Drug Task Force Seized Assets	112,092.57	0.00	00.00	00'0	0.00	00.0	0.00	0.00	00.00	00.00	0.00	0.00	112,092.57
2000 * County Road	2,053,079.70	245,255.58	3,015.00	1,005.51	51,236.97	0.00	(1,225.38)	(354,090.25)	0.00	0.00	(5,395.79)	0.00	1,992,881.34
2003 County Wholesale Fuel Tax	295,432.12	16,615.82	00.00	0.00	00'0	0.00	0.00	0.00	00.00	0.00	(332.32)	0.00	311,715.62
3000 * Co. Treasurers Automation Fund	94,192.13	0.00	00:00	3,455.73	00.00	0.00	0.00	(1,322.24)	00.00	00:00	(06:0)	0.00	96,324.72
3001 *Collectors Auto Fund	267,561.49	0.00	0.00	126.20	0.00	0.00	0.00	(9,176.14)	0.00	0.00	(2.52)	0.00	258,509.03

General Ledger Balances by Fund -- Month 4 (FY2021)

Parameters: Date Range: 4/1/2021-4/30/2021	/30/2021	Selected Funds:	148	✓ Summary	*								
Fund - Revenue Code	Beginning	Cash	Void	Transfer Tax Transfer	ax Transfer	Com	Void			Tax Transfer	Com	Other	Ending
	Balance	Receipts	Checks	l l	ın	Earned	Receipts M	Receipts Warrants Paid	Transfer Out	Out	Charged	Checks	Balance
3002 * Circuit Court Automation Fund	4,984.00	1,018.78	00'0	2.76	0.00	00'0	0.00	0.00	00'0	0.00	(20.44)	00'0	5,985.10
3004 Assessor's Amendment 79 Fund	77,344.45	00'0	0.00	36.20	0.00	0.00	0.00	0.00	(2,823.10)	0.00	(0.72)	0.00	74,556.83
3005 County Clerks Cost Fund	17,105.18	1,772.73	0.00	8.86	00'0	0.00	0.00	00'0	0.00	00'0	(35.63)	0.00	18,852.14
3006 "Recorders Cost Fund	234,455.81	36,287.00	00:0	124.48	00'0	0.00	0.00	(8,153.37)	0.00	00'0	(728.05)	00'0	261,985.87
3008 * Co Library	1,358,906.46	0.00	00'0	584.81	16,659.92	0.00	0.00	(189,378.62)	0.00	00:00	(344.90)	0.00	1,186,427.67
3012 Child Support Cost Fund	5,803.94	19.00	00'0	0.00	0.00	0.00	0.00	0.00	0.00	00'0	(0.38)	0.00	5,822.56
3017 Detention Facilities M & O Fund	3,008,467.80	184,520.32	0.00	1,416.50	0.00	0.00	0.00	0.00	(182,398.43)	0.00	(3,718.74)	0.00	3,008,287.45
3019 * Boating Sfty & Enforcement	8,617.26	850.95	0.00	4,41	00.00	0.00	0.00	0.00	0.00	0.00	(60.09)	0.00	9,472.53
3020 * Emergency 9-1-1 Fund	6.28	17,130.07	00.00	0.25	00'0	0.00	0.00	0.00	(16,793.74)	00:00	(342.62)	0.00	0.24
3022 * Emergency Vehicle Fund	6,349.24	2,363.65	00.00	3.84	00'0	0.00	0.00	00'0	0.00	00:00	(47.35)	00.00	8,669.38
3025 * Pros Atty Victim Witness	220,738.03	1,938.71	0.00	5,073.89	00'0	0.00	0.00	(1,444.07)	0.00	0.00	(40.92)	0.00	226,265,64
3026 *Indigent Criminal Defense Fund	232,477.90	4,369.73	0.00	522.49	0.00	0.00	0.00	(1,830.09)	0.00	00.0	(89.64)	0.00	235,450.39
3027 District Court Cost	11,106.71	1,189.82	0.00	4,975.31	0.00	0.00	0.00	0.00	0.00	0.00	(23.95)	0.00	17,247.89
3028 * Adult Drug Ct Fund	38,987.53	344.90	0.00	18.69	00'0	0.00	0.00	(386.00)	0.00	0.00	(7.27)	0.00	38,957.85
3031 Circuit Ct Juve Div/Juve Pro Fee Fund	3,630.14	2,552.50	0.00	0.85	00.00	0.00	0.00	0.00	(5,978.63)	0.00	(51.08)	0.00	153.78
3032 Juvenile Ct Representation	4,904.60	0.00	0.00	00:00	0.00	0.00	0.00	0.00	00.0	0.00	00.0	0.00	4,904.60
3036 *Recycling Fund	24,488.64	8,937.11	0.00	9.72	00'0	0.00	0.00	(15,817.95)	00'0	0.00	(134.45)	00'0	17,483.07
3039 Circuit Clerk Commission Fund	3,684,59	247.00	0.00	1.86	0.00	0.00	0.00	0.00	0.00	00'0	(4.98)	0.00	3,928.47
3042 Assessor's Late Assessment Fee Fund	6,361.20	0.00	0.00	0.00	284.50	0.00	0.00	0.00	(1,421.40)	0.00	(5.69)	0.00	5,218.61
3401 * Juvenile Justice Education	585,546.03	2,146.00	0.00	271.57	00:0	0.00	0,00	(42,550.35)	0.00	00:00	(5.43)	00.00	545,407,82
3402 * Reserve Fund-Rural Fire Protection	60,010.00	0.00	0.00	0.00	0.00	0.00	0.00	00.00	0.00	0.00	0.00	0.00	60,010.00
3403 * MECA (Metro Emer Comm Assn)	730,075.78	12,186.00	0.00	90,456.54	0.00	0.00	0.00	(126,792.36)	0.00	0.00	(246.59)	0.00	705,679.37
3404 9-1-1 Emergency Sys Reserve	13,904.98	0.00	0.00	6.64	0.00	0.00	0.00	0.00	00.00	0.00	(0.13)	00'0	13,911.49
3405 9-1-1 CMRS Fund	308,722.07	00.00	00'0	145.04	0.00	0.00	0.00	0.00	(73,333.33)	0.00	(2.90)	00'0	235,530.88
3406 * Insurance Reimbursement Fund	9,671.59	00'0	00'0	00'0	0.00	0.00	0.00	0.00	0.00	0.00	00.00	00.00	9,671.59
3409 Jail Operation Fund	31,238.56	10,527.23	0.00	169.28	0.00	0.00	0.00	0.00	0.00	00:0	(210.91)	0.00	41,724.16
3410 Judicial Enhancement	0.00	0.00	0.00	0.00	00.0	0.00	0.00	0.00	0.00	00'0	0.00	0.00	00'0
3411 * Economic Development Sales Tax	0.00	00'0	0.00	00'0	00'0	0.00	0.00	0.00	0.00	00.0	0.00	0.00	0.00
3412 1st Div Crt Ct Jury Assess Fee	0.00	00'0	0.00	0.00	0.00	0.00	0.00	0.00	0.00	0.00	0.00	0.00	0.00

General Ledger Balances by Fund -- Month 4 (FY2021)

Parameters: Date Range: 4/1/2021-4/30/2021	30/2021	Selected Funds:	. 148	✓ Summary	Ý								
Fund - Revenue Code	Beginning Balance	Cash Receipts	Void Checks	Transfer 1	Tax Transfer	Com	Void Receints W	Void Receipte Warrante Paid	Transfer Out	Tax Transfer	Charged	Other	Ending
3414 Waste Tire Fcity Closure Cost Fund	3,740.00	0.00	0.00	0.00	0.00	0.00	0.00	1	0.00	0.00	0.00	00.0	3,740.00
3501 * Courthouse Sec Fund	9.51	0.00	00'0	0.00	0.00	0.00	0.00	0.00	0.00	0.00	0.00	00'0	9.51
3502 * Victims Of Crime Fund	26,132.10	18,084,31	00.00	00'0	00'0	0.00	0.00	(19,493.99)	0.00	0.00	0.00	00'0	24,722.42
3505 ** JC Drug Ct Accountability Grnt Fund	6,364.38	00'0	0.00	0.00	00'0	00'0	0.00	0.00	0.00	0.00	0.00	00:00	6,364.38
3506 "Fire Prevention & Safety Fund	0.68	00.00	0.00	00'0	00.00	00'0	0.00	0.00	0.00	0.00	0.00	0.00	0.68
3507 *Treasury Equitable Sharing Grant Program	0.00	0.00	0.00	0.00	00'0	00'0	0.00	0.00	0.00	0.00	0.00	00.00	00.00
3508 * Organized Crime Enf (Old LLEBG)	92,605.66	2,168.37	0.00	0.00	00'0	00'0	0.00	0.00	0.00	0.00	0.00	00'0	94,774.03
3509 *Justice Equitable Sharing Program Grant	18,220.09	0.00	0.00	00'0	0.00	00'0	0.00	0.00	0.00	0.00	00'0	00.0	18,220.09
3510 * Recycling Res Recovery Grant Fund	167,580.22	0.00	0.00	00'0	00'0	00'0	0.00	(3,612.23)	0.00	0.00	00'0	0.00	163,967.99
3512 *E-Waste Grant Fund	00.00	0.00	0.00	0.00	0.00	00'0	0.00	0.00	0.00	0.00	00'0	0.00	00'0
3513 **Opioid Program Category 2	0.00	0.00	0.00	19,478.52	0.00	0.00	0.00	(19,478.52)	0.00	0.00	0.00	00.00	00'0
3514 "Opiod Program Category 4	0.00	0.00	0.00	2,898.26	0.00	00.00	0.00	(2,898.26)	0.00	0.00	0.00	0.00	00.0
3515 "Hazard Mitigation Grant Program	0.00	0.00	00.00	3,200,00	0.00	00.00	0.00	(3,200.00)	00.00	00.0	0.00	0.00	0.00
3516 **Flood Mitigation Assistance Grant	0.00	0.00	0.00	0.00	00'0	00'0	0.00	0.00	00.00	0.00	0.00	00:00	0.00
3517 "Flood Mitigation Buy-Out Grant	0.00	00.0	0.00	0.00	00'0	00'0	0.00	00'0	0.00	0000	0.00	00'0	0.00
3518 *Coronavirus Relief Fund Grant	0.00	0.00	0.00	4,315.35	00'0	00'0	0.00	00'00	00'0	0.00	0.00	0.00	4,315.35
3519 *Coronavirus Emergency Supp Funding (C	00.00	0.00	0.00	0.00	00'0	0.00	00.00	00:00	00'0	0.00	0.00	0.00	0.00
3520 * Tucker Community Grant Fund	2,917.00	0.00	00.00	00.00	0.00	0.00	0.00	00:00	00:00	0.00	00:00	0.00	2,917.00
4800 * Jeff Co Construction	166,356.44	0.00	0.00	39,86	0.00	0.00	00'0	(138,104.81)	00'0	0.00	(0.80)	0.00	28,290.69
4801 * Jeff Co Courthouse Bidg	531.70	0.00	0.00	0.25	0.00	0.00	0.00	0.00	0.00	00:00	(0.01)	0.00	531.94
5800 Co Library - Capt Imp	0.00	0.00	0.00	00.00	2,944.72	0.00	00'0	0.00	0.00	0.00	(58.89)	(2,885.83)	0.00
6000 Treasurer's Commission	0.00	0.00	0.00	00'0	0.00	32,835.97	0.00	0.00	(32,835.97)	00:00	00:00	0.00	0.00
6002 10% Holdback	0.00	00'0	0.00	20.15	57,564.90	0.00	0.00	0.00	0.00	0.00	00.0	0.00	57,585.05
6003 Property Tax Relief Fund	0.00	18,288,69	0.00	00'0	0.00	0.00	0.00	00.00	00.00	(18,288.69)	00.00	0.00	0.00
6004 Delinquent Personal Tax	0.00	0.00	0.00	0.00	402,512.91	0.00	0.00	0.00	00:00	(402,512.91)	00'0	0.00	00'0
6005 Delinquent Real Estate Tax	0.00	0.00	0.00	00'0	156,354.20	00'0	00.00	0,00	00'0	(156,354.20)	0.00	0.00	00.0
6007 State Land Redemption	0.00	13,151.69	0.00	0.00	0.00	00'0	0.00	0.00	00'0	(13,151.69)	00.00	0.00	0.00
6009 * Law Library	108,556.18	5,491.40	0.00	682,55	0.00	00'0	0.00	(3,857.63)	0.00	00.00	(110.88)	00'0	110,761.62
6010 Jefferson Co. Admin Of Justice	0.80	29,369.75	00.00	0.00	0,00	0.00	0.00	0.00	(22,315.15)	0.00	(587.40)	(6,468.00)	00'0

Parameters: Date Range: 4/1/2021-4/30/2021		Selected Funds:	148	✓ Summary	<u>\</u>								
Fund - Revenue Code	Beginning	Cash	Void	Transfer	Tax Transfer	Com	Void		,	Tax Transfer	Com	Other	Ending
6011 Interest Earned	0.00	6,372.68	0.00	0.00	00:0	0.00	receipts wa	Warrants Paid	I ransfer Out	100	Charged	Checks	Balance
6013 Common School - Unapportioned	0.00	38.06	0.00	0.00	00'0	00'0	0.00	0.00	000	(38.06)	900	00 0	000
6016 County Fire Protection Premium Tax Fund	0.00	0.00	00'0	0.00	00'0	0.00	0.00	0.00	0.00	0.00	0.00	0.00	0.00
6017 Co Sheriff's Office Fund	0.00	31,179.10	0.00	0.00	00'0	0.00	0.00	0.00	0.00	0.00	00'0	(31,179.10)	0.00
6400 Advance Tax Collector	460,000.00	4,580,200.69	0.00	0.00	576,890.40	0.00	0.00	0.00	00'0	(2,152,091.09)	00.00	0.00	3,465,000.00
6407 Delinquent Lot Clearance	0.00	00'0	0.00	0.00	25.13	0.00	0.00	0.00	0.00	(25.13)	00'0	0.00	0.00
6408 Delinquent Utility Tax	0.00	00'0	0.00	0.00	0.00	0.00	0.00	0.00	00'0	00'0	0.00	0.00	0.00
6409 Delinquent Improvement Tax	00.00	0.00	0.00	0.00	489.60	00.00	0.00	0.00	00'0	(489.60)	00.00	0.00	0.00
6410 Tax Protest Fund	00'0	00'0	0.00	0.00	0.00	0.00	00.00	0.00	00'0	00'0	00'0	0.00	0.00
6600 Pine Bluff - General	2.10	00'0	00.00	4.78	71,275.95	0.00	00.00	00'0	00:00	00'0	(178.20)	(71,099.85)	4.77
6601 Pine Bluff - Road	09'0	0.00	0.00	1,43	21,374.00	0.00	0.00	0.00	00'0	0.00	(53.43)	(21,321.17)	1.43
6602 Pine Bluff - Library	0.63	00'0	0.00	1.53	22,792.75	0.00	0.00	0.00	00'0	00.0	(57.00)	(22,736.38)	1.53
6603 Pine Bluff - Policemen	0.40	00'0	0.00	0.95	14,244.91	0.00	00.00	00'0	00:00	0.00	(35.61)	(14,209.70)	0.95
6604 Pine Bluff - Firemen	0.40	0.00	0.00	0.95	14,244.91	0.00	0.00	0.00	0.00	00'0	(35.61)	(14,209.70)	0.95
6605 Pine Bluff - Bonds	0.00	0.00	0.00	0.00	0.00	0.00	0.00	00'0	00:00	00'0	00'0	0.00	0.00
6606 Pine Bluff Lib - Capt Imp	0.00	0.00	00'0	0.00	42,209.44	00'0	00.0	0.00	00:00	0.00	(105.52)	(42,103.92)	0.00
6610 Altheimer - General	0.05	0.00	989.99	0.08	992.42	0.00	0.00	0.00	0.00	00.00	(2.48)	(1,979.98)	0.06
6611 Altheimer - Road	0.01	0.00	297,15	0.02	297.89	0.00	0.00	0.00	00'0	0.00	(0.75)	(594.30)	0.02
6620 Humphrey - General	0.01	0.00	0.00	0.03	518.27	0.00	0.00	0.00	0.00	00:0	(1.29)	(516.99)	0.03
6630 Redfield - General	0.11	0.00	00.00	0.15	2,495.14	00.00	00.00	00'0	00'0	00.00	(6.23)	(2,489.02)	0.15
6631 Redfield - Road	0.03	0.00	00'0	0.04	748.71	0.00	0.00	0.00	00'0	00.00	(1.88)	(746.86)	0.04
6640 Sherrill - General	0.01	0.00	00'0	0.02	239.09	0.00	0.00	0.00	0.00	00.00	(0.60)	(238.50)	0.02
6650 Wabbaseka - General	0.01	00'0	00:00	0.03	420.33	0.00	0.00	0.00	0.00	0.00	(1.05)	(419.29)	0.03
6660 White Hall - General	0.37	0.00	00'0	1.07	15,929,45	0.00	0.00	00.0	0.00	0.00	(39.84)	(15,889.98)	1.07
6661 White Hall - Road	0.11	00'0	0.00	0.32	4,779.42	0.00	00.00	0.00	0.00	0.00	(11.95)	(4,767.58)	0.32
6700 Pine Bluff SD 3	14.59	280,225.53	00'0	31,45	468,587.04	0.00	00'0	(280,225.53)	0.00	00'0	(1,171.53)	(467,430.18)	31.37
6710 Dollarway SD 2	4.46	73,085.66	0.00	7.72	119,574.15	0.00	00'0	(73,085,66)	0.00	00.0	(298.96)	(119,279.67)	7.70
6720 Altheimer Unified SD 22	0.25	0.15	0.00	00'0	1.47	0.00	0.00	(0.15)	0.00	0.00	0,00	(1.72)	00.00
6730 Watson Chapel SD 24	7.76	133,398.17	0.00	11.15	182,412.37	0.00	0.00	(133,398.17)	0.00	0.00	(456.06)	(181,964.10)	11.12


General Ledger Balances by Fund -- Month 4 (FY2021)

Parameters: Date Range:	3: 4/1/2021-4/30/2021	Selected Funds:	: 148	✓ Summary									
Fund - Revenue Code	Beginning Ralance	g Cash	Void Checks	Transfer Tax In	Tax Transfer In	Com	Void Receipts Wa	Void Receipts Warrants Paid	Transfer Out	Tax Transfer Out	Com Charged	Other Checks	Ending Balance
6740 White Hall SD 27	8.88		0.00		265,230,06	0.00	0.00	ı	0.00	0.00	(663.11)	(264,575.87)	16.92
6750 Humphrey-DeWitt SD	0.13	3 4,620.65	0.00	0.47	7,040.86	0.00	0.00	(4,620.65)	0.00	0.00	(17.61)	(7,023.38)	0.47
6760 Arkansas Co SD 1	0.00	00'0	0.00	0.00	0.00	0.00	00'0	0.00	0.00	00'0	0.00	0.00	0.00
6800 Cousart Bayou	0.00	00'0 0	0.00	0.01	97.72	0.00	0,00	0.00	0.00	0.00	(0.13)	(97.59)	0.01
6801 Drainage District #4	00.00	00'0 0	0.00	0:00	0.00	0.00	0.00	00:00	00.00	0.00	0.00	0.00	0.00
6802 Drainage District #7	00:00	00:00	0.00	0.00	2.88	0.00	0.00	0.00	0.00	0.00	0.00	0.00	2.88
6803 Farrelly Lake Levee Dst	0.00	00.00	0.00	0.00	0.00	0.00	0.00	0.00	0.00	0.00	0.00	0.00	0.00
6804 Five Forks Drainage Dst	0.00	00.00	0.00	0.00	0.00	0.00	0.00	0.00	0.00	00'0	0.00	0.00	0.00
6805 Flat Bayou Drainage Dst	0.0	1 0.00	0.00	0.00	4.61	0.00	0.00	0.00	0.00	0.00	(0.01)	0.00	4.61
6806 Frenchtown-Auburn Leves	0.01	1 0.00	0.00	0.01	114.17	0.00	0.00	00'0	00'0	00.0	(0.15)	(114.03)	0.01
6807 Grady-Gould Watershed	0.00	00.00	0.00	0.00	0.46	0.00	0.00	0.00	0.00	0.00	0.00	00'0	0.46
6808 Harding Drainage Imp Dst	0.01	1 0.00	0.00	0.03	385.33	0.00	0.00	00.00	0.00	0.00	(0:20)	(384.84)	0.03
6810 Levee District #3	4.79	00:00	0.00	0.00	0.00	0.00	0.00	00.00	00:00	00'0	00'0	0.00	4.79
6811 New Gascony Levee Dst	00:00	00:00	0.00	0.00	12.10	0.00	0.00	0.00	0.00	0.00	(0.02)	(12.08)	0.00
6812 Pinewood Sewer Imp Dst	0.00	0.00	0.00	0.01	184.50	0.00	0.00	00.00	0.00	0.00	(0.23)	(184.27)	0.01
6813 Plum Bayou Levee Dst	0.00	0.00	0.00	0.03	337.65	0.00	0.00	0.00	00.00	0.00	(0.44)	(337.21)	0.03
6814 Plum Bayou Irrigation Dst	0.00	0.00	0.00	00.00	0.00	0.00	0.00	0.00	00'0	00.00	0.00	0.00	00:00
6815 Salt Bayou Drainage Dst	0.43	3 0.00	0.00	0.00	39.53	0.00	0.00	00'0	0.00	0.00	(0.05)	(39.91)	0.00
6817 Sub Dst 1 - Bradley Slough	n 0.00	0.00	00.00	0.00	33.45	0.00	00'0	0.00	00.00	0.00	(0.04)	(33.41)	0.00
6818 Suburbia Sewer Imp #11	8,890.52	2 0.00	0.00	4.24	0.00	0.00	0.00	0.00	0.00	00.00	(0.01)	0.00	8,894.75
6819 Timber Tax	0.00	00.00	0.00	0.04	451,14	0.00	0.00	00'0	00'0	00.00	(0.59)	(450.55)	0.04
6820 Waterloo Drainage Dst	0.00	00:00	0.00	0.00	49.55	0.00	0.00	00:00	0.00	00'0	(0.06)	(49.49)	0.00
6821 Bayou Meto Water Mgmt Imp Dist	mp Dist 1.52	00:00	00'0	0.03	361.45	0.00	0.00	0.00	0.00	0.00	(0.47)	(362.50)	0.03
6822 Country Estates POI Dist	00:0	00.00	0.00	0.00	0.00	0.00	0.00	0.00	00'0	0.00	0.00	00.00	0.00
6823 Sewer mprovement Dst #39	39 0.00	00:00	0.00	00.0	0.00	00'0	0.00	00.00	0.00	0.00	0.00	0.00	00'0
6824 Village At Redfield Project	t 0.00	00.00	0.00	0.00	0.00	0.00	0.00	00.00	0.00	0.00	0.00	0.00	0.00
6825 Long Lake Drn Dst	0.00	00:00	0.00	0.00	0.00	0.00	0.00	0.00	0.00	0.00	00.00	0.00	00.00
6826 Linwood Moscow FD Residentia	idential 0.00	00'0 01	0.00	0.00	196.00	0.00	0.00	00'0	00:0	0.00	(0.25)	(195.75)	00.0
6827 Linwood Moscow FD Commercial	ımercial 0.00	00.00	0.00	0.00	0.00	0.00	0.00	0.00	0.00	0.00	0.00	0.00	0.00

General Ledger Balances by Fund -- Month 4 (FY2021)

5/3/2021 1:24 PM Report Code: 3 - Full

					•	•							
Parameters: Date Range: 4/1/2021-4/30/2021	4/1/2021-4/30/2021	Selected Funds: 148	148	✓ Summary	ıı								
Fund - Revenue Code	Beginning		Void	Transfer	Transfer Tax Transfer	Com	Void			Tax Transfer	Com	Other	Ending
	Balanc	Rece	Checks	<u>u</u>	미	Earned	Receipts Warrants Paid Transfer Out	ts Paid	fransfer Out	Out	Charged	Checks	Balance
6828 Southeast FD Residential	0.00	00.00	0.00	00'0	555.00	0.00	0.00	0.00	00'0	00:00	(0.72)	(554.28)	00:0
6829 Southeast FD Commercial	0.00	0.00	0.00	00'0	0.00	0.00	0.00	00.00	0.00	0.00	0.00	0.00	0.00
6830 Tucker Lake Levee Drainage Dist	Dist 0.00	00:00	0.00	0.00	8.10	00'0	0.00	00.00	0.00	00'0	(0.01)	(8.09)	0.00
Totals for All Funds		\$6,710,993.34	••	\$1,098,942.29		\$32,835.97	(\$2,852,	(\$2,852,201.84)		(\$2,742,951.37)	\$)	(\$1,341,169.06)	
	16,059,209.35	10	\$5,330.71		\$2,742,951.37		(\$1,511.24)	82	(\$1,098,942.29)		(\$32,835.97)		18,580,651.26



Vonysha Goodwin

Jefferson County Treasurer

TREASURER'S CERTIFICATION

I, Vonysha Goodwin, Treasurer of Jefferson County, Arkansas, do hereby certify that the following report is true and correct to the best of my knowledge and belief.

Yougha	Goodwer, Sul	bscribed and sworn	n to before me
this the State	day of June	, 2021.	

E-MAIL: jeffersontrevgoodw@sbcglobal.net

JEFFERSON COUNTY TREASURER'S REPORT Financial Highlights

** NEW COLUMN

May, 2021

				• •			
		1/1/2021	5/31/2021	5/31/2020	2021	2020	DIFF(-)+ AT A GLANCE
1	ALL FUNDS COMBINED						
2	BALANCE	16,568,741.33	22,764,639.28	15,782,895.58			
	RECEIPTS	,,	13,292,107.03	10,012,744.92	39,700,463.39	29,149,698.41	10,550,764.98
4	EXPENDITURES		9,108,119.01	4,706,704.73	33,502,158.57	23,463,389.93	10,038,768.64
5							
6	CO. GENERAL FUND-1000						
7	BALANCE	3,498,583.94	2,179,915.77	953,214.48			
8	REVENUE PROJECTIONS	10,517,712.00	10,517,712.00	9,613,112.00			
9	APPROPRIATION	9,140,367.35	9,196,807.59	8,618,323.74			
	RECEIPTS		781,748.19	413,556.95	2,679,333.28	2,168,301.49	511,031.79
	EXPENDITURES		779,590.52	589,421.89	3,998,001.45	4,128,380.28	(130,378.83)
	AVAILABLE FOR APPROPRIATIO	N	329,817.14	908,300.99			
13							
	CO. ROAD FUND-2000						
	BALANCE	2,246,693.85	1,869,475.48	1,088,294.20			
	REVENUE PROJECTIONS	6,307,100.00	6,307,100.00	5,266,800.00			
	APPROPRIATION	5,228,426.93	5,557,986.71	4,497,366.61	1 605 475 07	1 420 002 41	265,472.56
19	RECEIPTS EXPENDITURES		469,268.52	302,139.36	1,695,475.97 2,072,694.34	1,430,003.41 1,899,634.83	173,059.51
	AVAILABLE FOR APPROPRIATIO	N	592,674.38 118,403.29	218,589.04 242,753.39	2,072,034.34	1,055,054.05	175,039.31
21	AVAILABLE FOR AFFROFRIATION	•	110,403.23	242,733.33			
	CO. ADULT JAIL FUND-1813	2					
	BALANCE	13,418.93	105,820.90	5,999.40			
	REVENUE PROJECTIONS	5,000,000.00	5,000,000.00	3,547,050.00			
	APPROPRIATION	4,135,856.97	4,240,097.36	1,993,187.67			
	RECEIPTS	.,202,02012.	323,677.86	254,444.75	1,294,117.38	1,548,874.07	(254,756.69)
	EXPENDITURES		224,509.05	248,459.66	1,201,715.41	1,693,187.29	(491,471.88)
28	AVAILABLE FOR APPROPRIATION	N	259,902.64	1,199,157.33		, ,	, , ,
29							
30	DISTRICT COURT FUND-181	9					
31	BALANCE	4.46	2.53	•			
32	REVENUE PROJECTIONS	585,000.00	585,000.00	585,000.00			
33	APPROPRIATION	520,734.70	534,113.84	501,566.33			
	RECEIPTS		27,007.32	33,375.72	220,816.18	232,889.05	(12,072.87)
	EXPENDITURES		32,981.43	33,388.05	220,818.11	384,056.23	(163,248.12)
	AVAILABLE FOR APPROPRIATION	V	0.00	24,933.67			
37							
38	UNICADO E MICTICE EUNO 40	102					
39	JUVENILE JUSTICE FUND-18						
	BALANCE	28,613.66	6.40	2.35			
	REVENUE PROJECTIONS APPROPRIATION	1,224,267.00 1,604,961.85	1,224,267.00	1,240,742.00 918,722.28			
	RECEIPTS	1,004,301.05	2,560,197.90 107,520.22	94,583.18	464,156.68	677,431.00	(213,274.32)
	EXPENDITURES		107,520.22	94,581.22	492,763.94	705,636.70	(212,872.76)
	AVAILABLE FOR APPROPRIATION	٧	0.00	197,945.52	452,765.54	705,050.70	(222)072.70)
46			••••	,			
	DETENTION FACILITIES M &	O FUND-3017					
	BALANCE	2,720,836.80	3,159,039.87	2,274,970.66			
	REVENUE PROJECTIONS	4,633,000.00	4,633,000.00	2,633,000.00			
50	APPROPRIATION	4,135,856.97	4,135,856.97	2,302,200.00			
51	RECEIPTS		278,062.68	218,163.51	974,533.53	1,028,401.14	(53,867.61)
52	EXPENDITURES		127,310.26	107,320.07	708,628.90	701,537.58	7,091.32
	AVAILABLE FOR APPROPRIATION	V	33,843.03	1,200,000.00			
54							
	PUBLIC SAFETY SALES TAX F						
	BALANCE	995,787.88	1,114,603.78	560,201.63			
	REVENUE PROJECTIONS	2,930,500.00	2,930,500.00	2,680,500.00			
	APPROPRIATION	2,458,133.94	2,566,362.82	2,285,633.45			400.040.00
	RECEIPTS		284,106.88	221,923.03	1,213,246.24	1,052,430.31	160,815.93
	EXPENDITURES	NT.	209,030.80	200,763.31	904,202.64	1,066,804.33	(162,601.69)
62	AVAILABLE FOR APPROPRIATION	•	71,087.18	200,000.00			
	INTEREST EARNED-6011		11,864.76	12,740.34	41,869.75	31,326.56	10,543.19
0,5			±1,004.70	14,740.34	41,003.73	34,320.30	10,043.13

Bank Ledger

Jefferson County Treasurer

Jefferson County Treasure	Account Num	Last Transaction Date	Balance (5/27/2021)
5001 - Simmons Bank	5001	5/27/2021	9,744,609.14
5003 - Relyance Bank @ .8%	5003	5/27/2021	9,300,309.01
5005 - SFNB Federal Grants Ac	5005	5/27/2021	769,721.13
5021 - SFNB Check/Warrant Ac	5021	6/1/2021	0.00
5075 - SFNB T-Note; 2/26/2021	5075		0.00
5076 - SFNB T-Note; 3/30/21@	5076		0.00
5077 - SFNB T-Note; 3/30/21@	5077		0.00
5078 - SFNB T-Note; 4/28/21	5078		0.00
5079 - SFNB T-Note; 4/28/23 1	5079		0.00
5067 - SFNB T-Note; 7/26/24	5067		0.00
5080 - SFNB T-Note; 9/12/2021	5080		0.00
5081 - SFNB T-Note; 9/3/2021	5081	1/1/2021	245,000.00
5082 - SFNB T-Note; 9/9/2021	5082		0.00
5083 - SFNB T-Note; 11/15/202	5083	1/1/2021	245,000.00
5084 - SFNB T-Note; 11/15/202	5084	1/1/2021	215,000.00
5085 - SFNB T-Note; 11/15/202	5085	1/1/2021	245,000.00
5086 - SFNB T-Note; 11/19/20	5086	1/1/2021	245,000.00
5087 - SFNB T-Note; 1/18/2022	5087	1/1/2021	200,000.00
5088 - SFNB T-Note; 1/18/2022	5088	1/1/2021	200,000.00
5089 - SFNB T-Note; 1/31/2022	5089	1/1/2021	200,000.00
5090 - SFNB T-Note; 1/28/2022	5090	1/1/2021	200,000.00
5091 - SFNB T-Note; 01/31/202	5091	1/1/2021	200,000.00
5092 - SFNB T-Note; 3/28/2022	5092	1/1/2021	245,000.00
5093 - SFNB T-Note; 4/21/22	5093	1/1/2021	10,000.00
5094 - SFNB T-Note; 5/12/22	5094		0.00
5095 - SFNB T-Note; 5/16/22	5095	3/31/2021	0.00
5096 - SFNB T-Note; 5/19/22	5096	1/1/2021	55,000.00
5097 - SFNB T-Note; 12/2/2020	5097	1/1/2021	245,000.00
5098 - SFNB T-Note; 3/25/2021	5098	3/31/2021	200,000.00
			Tot: \$22,764,639.28

Page 1 of 1 Printed: 6/1/2021 12:47:04 PM

Parameters: Date Range: 5/1/2021-5/31/2021	31/2021	Selected Funds:	: 149	✓ Summary	<u>~</u>								
Fund - Revenue Code	Beginning	Cash	Void		Tax Transfer	Com	Void		•	Tax Transfer	Сод	Other	Ending
	Balance	Receipts	Checks	드	旧	Earned	Receipts W	Receipts Warrants Paid	Transfer Out	Out	Charged	Checks	Balance
1000 * County General Fund	2,177,758.10	197,553.42	12,580.23	73,147,29	514,441.42	0.00	(3,393,94)	(726,796.19)	(53,052.31)	00'0	(12,322.25)	0.00	2,179,915.77
1005 **Coronavirus Relief Fund	598,467.27	00.00	00'0	0.00	0.00	0.00	0.00	(111,059.45)	0.00	0.00	0.00	0.00	487,407.82
1006 **Coronavirus Relief Cares ACT	00.00	0.00	00.00	0.00	0.00	0.00	0.00	0.00	0.00	0.00	00.00	0.00	00:00
1801 Mtg Revenue Bond	13,615,44	00.00	00'0	0.00	0.00	0.00	0.00	00.00	00:00	000	0.00	0.00	13,615.44
1802 County Casino Revenue	0.00	145,646.00	00'0	0.00	0.00	0.00	0.00	00.0	0.00	0.00	(2,912.92)	0.00	142,733.08
1803 * Juvenile Justice Center	5.22	33,208.19	1,020.00	74,312.03	0.00	0.00	0.00	(107,970.96)	0.00	0.00	(568.08)	0.00	6.40
1804 * Solid Waste Contract Fund	0.00	0.00	0.00	225,908.89	0.00	0.00	0.00	(225,908.89)	0.00	0.00	0.00	0.00	0.00
1805 * Sales Tax/Public Safety Fund	1,039,527.70	283,281.05	1,392.00	825.83	0.00	0.00	0.00	(103,068.20)	(101,672.46)	0.00	(5,682.14)	0.00	1,114,603.78
1806 * Jeff Co Adult Jail Medical Fund	49,724.04	0.00	00'0	41.09	0.00	0.00	0.00	0.00	0.00	00.00	(0.82)	0.00	49,764.31
1807 RMC - District Court	0.00	26,107.28	00'0	0.00	0.00	0.00	0.00	0.00	0.00	0.00	0.00	(26,107.28)	0.00
1808 * Environmental Enforcement Officer	28,892.80	0.00	0.00	22.10	0.00	0.00	0.00	(4,992.11)	0.00	0.00	(0.44)	00'0	23,922.35
1809 * FINS & Truancy Fund	100,058.42	16,158.69	161.67	78.53	0.00	0.00	0.00	(26,013.90)	0.00	0.00	(1.57)	0.00	90,441.84
1810 * Jury Fees Fund	1,033.58	0.00	575.00	1.04	0.00	0.00	0.00	0.00	0.00	0.00	(0.02)	0.00	1,609.60
1811 * Postage Fund	3,940.88	0.00	0.00	0.00	0.00	0.00	0.00	0.00	0.00	0.00	0.00	0.00	3,940.88
1812 * Solid Waste	223,551.52	114,281.37	255.00	92.01	0.00	0.00	0.00	(14,701.60)	(225,908.89)	00.0	(2,287.47)	0.00	95,281.94
1813 * Jeff. Co. Adult Jail Fund	6,652.09	201,842.46	2,189.00	121,835.40	0.00	0.00	0.00	(222,351.47)	00.0	0.00	(4,038.58)	(308.00)	105,820.90
1814 Jeff Co Emergency Reserve Fund	627,449.57	103.35	00'0	0.00	0.00	0.00	0.00	0.00	0.00	0.00	0.00	0.00	627,552.92
1815 * Jeff Co Hosp Insurance	14,643.77	3,815.55	457.00	11.44	0.00	0.00	0.00	(4,136,25)	00.0	0.00	(0.23)	0.00	14,791.28
1816 Stop-Loss Insurance	2,436.21	00'0	00'0	0.00	00'0	0.00	0.00	0.00	0.00	00.0	0.00	0.00	2,436,21
1817 * Jeff Co Workers Comp	17,589.27	00:00	00'0	14.54	00'0	0.00	0.00	0.00	00.0	00'0	(0.29)	0000	17,603.52
1818 * Jeff Co Unemploy Insurance	465.11	0:00	0.00	0.38	0.00	0.00	0.00	00.00	0.00	00'0	(0.01)	00'0	465.48
1819 * District Court Fund	5,976.64	00'0	540,00	27,007.32	0.00	0.00	0.00	(33,521.38)	0.00	00.0	(0.05)	00.00	2.53
1900 ** Tri-Co Drug Task Force Grant Fund	61,693.89	3,809.68	0.00	362.22	0.00	00.00	0.00	(3,809.68)	0.00	00.00	0.00	0.00	62,056.11
1901 ** Fins & Truancy Grant Fund	103,853.73	0.00	0.00	0.00	0.00	00'0	0.00	(2,054.16)	00.00	0.00	00.0	0.00	101,799.57
1910 **Tri-Co Drug Task Force Seized Assets	112,092.57	0.00	0.00	0.00	0.00	00'0	0.00	000	0.00	0.00	0.00	0.00	112,092.57
2000 * County Road	1,992,881.34	262,455.39	3,092.66	1,713.76	205,099.37	00'0	0.00	(586,384.37)	00'0	0.00	(9,382.67)	0.00	1,869,475.48
2003 County Wholesale Fuel Tax	311,715.62	20,498.83	0.00	0.00	0.00	0.00	0.00	0.00	0.00	0.00	(409.98)	0.00	331,804.47
3000 * Co. Treasurers Automation Fund	96,324.72	0.00	0.00	3,363.99	0.00	0.00	0.00	(549.73)	00.0	0.00	(1.61)	00'0	99,137.37
3001 *Collectors Auto Fund	258,509.03	0.00	101.00	211.25	0.00	0.00	0.00	(6,003.58)	0.00	0.00	(4.23)	00'0	252,813.47

	Ending	35 756 82	74,617.21	20,516.00	285,980.24	1,098,890.52	5,845.10	3,159,039.87	9,079,76	13,817.85	9,740,26	231,220.57	236,656.90	22,898.60	39,029.98	754.50	4,904.60	6,449.91	3,976.55	4,215.24	0,00	485,214.45	60,010,00	555,362.69	13,922.76	235,721.63	9,671.59	52,215.63	0.00	0.00
	Other	CHECKS	0.00	00.0	0.00	0.00	0.00	0.00	0.00	00.00	00.0	0.00	0.00	0.00	0.00	00.00	00'0	0.00	0.00	0.00	00.00	00.00	00.0	0.00	0.00	00.00	0.00	00.0	0.00	0.00
	Com	Charged (36.16)	(1.23)	(33.95)	(654.88)	(1,635.02)	(0.46)	(5,561.25)	(0.15)	(281.99)	(21.85)	(42.57)	(91.30)	(24.15)	(6.35)	(12.26)	00'0	(81.69)	(66:0)	(4.50)	00'0	(8.58)	0.00	(10.37)	(0.23)	(3.89)	00.00	(211.34)	0.00	0.00
	Tax Transfer	300	0.00	00.0	00:00	00.00	00'0	00.00	0.00	0.00	0.00	0.00	0.00	0.00	0.00	00.00	0.00	00'0	00'0	0.00	0.00	0.00	0.00	0.00	0.00	0.00	0.00	00.0	0.00	0.00
	•	ransrer Out	0.00	0.00	0.00	0.00	0.00	(121,749.01)	0.00	00.0	0.00	0.00	0.00	0.00	0.00	0.00	0.00	00.00	00.0	(1,223.87)	00:00	00.00	0.00	0.00	0.00	0.00	0.00	0.00	0.00	0.00
		1	00'0	0.00	(8,464.51)	(167,653.30)	00'0	0.00	(400.16)	00:00	00'0	(1,597.48)	(4,226.02)	0.00	(238.70)	0.00	0.00	(17,365.42)	0.00	0.00	0.00	(61,325.73)	00.00	(152,285.14)	0.00	0.00	0.00	0.00	0.00	00'0
	Void	neceipts warrants Paid	0.00	0.00	0.00	0.00	00:0	0.00	0.00	(622.91)	00:0	0.00	0.00	0.00	00.00	0.00	0.00	0.00	00.00	00'0	00:00	00:00	0.00	0.00	00.00	00.00	00'0	0.00	0.00	0.00
	Com	0.00	0.00	0.00	0.00	0.00	0.00	0.00	0.00	0.00	0.00	0.00	0.00	0.00	0.00	0.00	0.00	0.00	0.00	0.00	0.00	0.00	0.00	0.00	0.00	00'0	00:00	00'0	0.00	0.00
>	Tax Transfer	000	0.00	0.00	0.00	80,770.11	0.00	0.00	0.00	00'0	0.00	0.00	0.00	0.00	0.00	0.00	00.0	0.00	0.00	225.00	0.00	00.0	0.00	0.00	0.00	0.00	00:00	00.0	0.00	0.00
✓ Summary	Transfer T	28.017.08	61.61	16.72	236.81	981.06	00'0	2,458.75	7.54	3,01	7.73	4,656.27	564.18	4,485.04	32.28	0.48	0.00	8.83	3.28	00.00	0.00	428.94	00'0	518.25	11,50	194.64	0.00	175.58	0.00	0.00
149	Void	O.00	0.00	00.0	369.95	0.00	0.00	0.00	0.00	00'0	0.00	0.00	0.00	0.00	0.00	0.00	0.00	255.00	0.00	0.00	0.00	712.00	0.00	1,460.58	00'0	0.00	0.00	0.00	0.00	0.00
Selected Funds:	Cash	1.790.80	0.00	1,681.09	32,507.00	00'0	23.00	275,603.93	0.00	14,719.50	1,085.00	1,938.71	4,959.65	1,189.82	284.90	612.50	00'0	6,150.12	45.79	0.00	0.00	0.00	0.00	0.00	0.00	0.00	00'0	10,527.23	0.00	0.00
/31/2021	Beginning	5.985.10	74,556.83	18,852.14	261,985.87	1,186,427.67	5,822.56	3,008,287.45	9,472.53	0.24	8,669.38	226,265.64	235,450.39	17,247.89	38,957.85	153.78	4,904.60	17,483.07	3,928.47	5,218.61	00:00	545,407.82	60,010.00	705,679.37	13,911.49	235,530.88	9,671.59	41,724.16	0.00	00'0
Parameters: Date Range: 5/1/2021-5/31/2021	Fund - Revenue Code	3002 * Circuit Court Automation Fund	3004 Assessor's Amendment 79 Fund	3005 County Clerks Cost Fund	3006 *Recorders Cost Fund	3008 * Co Library	3012 Child Support Cost Fund	3017 Detention Facilities M & O Fund	3019 * Boating Sfty & Enforcement	3020 * Emergency 9-1-1 Fund	3022 * Emergency Vehicle Fund	3025 * Pros Atty Victim Witness	3026 *Indigent Criminal Defense Fund	3027 District Court Cost	3028 * Adult Drug Ct Fund	3031 Circuit Ct Juve Div/Juve Pro Fee Fund	3032 Juvenile Ct Representation	3036 *Recycling Fund	3039 Circuit Clerk Commission Fund	3042 Assessor's Late Assessment Fee Fund	3046 **American Rescue Plan Fund	3401 * Juvenile Justice Education	3402 * Reserve Fund-Rural Fire Protection	3403 * MECA (Metro Emer Comm Assn)	3404 9-1-1 Emergency Sys Reserve	3405 9-1-1 CMRS Fund	3406 * Insurance Reimbursement Fund	3409 Jail Operation Fund	3410 Judicial Enhancement	3411 * Economic Development Sales Tax

	Ending	0.00	3,740.00	15,011.54	25,311.85	6,364.38	0.68	0.00	94,774.03	18,220.09	156,170.73	00'0	00'0	00.00	0.00	0.00	0.00	4,315.35	00.00	2,917.00	28,313.60	532.37	0.00	0.00	508,907.51	0.00	0.00	0.00	00.00	112,943,59
	Other	0.00	0.00	0.00	00.0	0.00	00.00	0.00	0.00	00:00	00.00	0.00	0.00	0.00	00'0	0.00	00.00	0.00	00.00	0.00	0.00	0.00	(14,018.94)	00:00	0.00	0.00	0.00	00.00	0.00	0.00
	Com	0.00	0.00	(0.04)	0.00	0.00	0.00	0.00	0.00	0.00	0.00	0.00	00'0	0.00	00'0	0.00	0.00	0.00	0.00	0.00	(0.47)	(0.01)	(286.10)	0.00	00.00	00'0	0.00	0.00	0.00	(111.70)
	Tax Transfer	0.00	0.00	0.00	0.00	0.00	0.00	0.00	0.00	00'0	00.00	0.00	0.00	0.00	0.00	0.00	0.00	0.00	0.00	00.0	00.00	0.00	0.00	00'0	0.00	(14,630.93)	(233,530.71)	(168,299.06)	(110,698.53)	0.00
	Transfer	0.00	0.00	0.00	0.00	0.00	0.00	0.00	0.00	00.0	00:00	0.00	0.00	0.00	(2,400.00)	00'0	0.00	00'0	0.00	00'0	00:00	00.00	0.00	(57,519.75)	0.00	00'0	00'0	0.00	0.00	0.00
			0.00	0.00	(18,224.77)	0.00	0.00	0.00	0.00	0.00	(7,797.26)	0.00	(18,695.44)	(2,898,27)	00'0	00:00	(175.00)	00.00	00:00	00:00	0.00	0.00	00.00	00:00	00'0	00:00	0.00	0.00	0.00	(3,857.63)
	Void Receipte Margarete Daid	0.00	0.00	0.00	0.00	0.00	0.00	0.00	0.00	0.00	00.00	0.00	00.00	0.00	00.0	00:0	00:00	00.0	0.00	0.00	0.00	00:00	00.00	00.00	00:00	00:00	00.00	00'0	00'0	00:00
	Com	0.00	00.00	0.00	0.00	0.00	0.00	0.00	0.00	0.00	0.00	0.00	0.00	0.00	0.00	00'0	0.00	00'0	0.00	0.00	0.00	0.00	0.00	57,519,75	00'0	00.00	0.00	00.0	00.00	00.00
2	Tax Transfer	00.00	00'0	0.00	00:00	00'0	00:00	00:00	00'0	00:00	00'0	00:00	00:00	00.00	00:00	0.00	0.00	0.00	00.00	0.00	0.00	00'0	14,305.04	00'0	450,962.31	00.00	233,530.71	168,299.06	0.00	0.00
✓ Summary	Transfer T	00.0	0.00	2.07	0.00	0.00	0.00	0.00	0.00	0.00	0.00	0.00	18,695.44	2,898.27	0.00	0.00	175.00	0.00	0.00	00.00	23.38	0.44	0.00	0.00	360.15	0.00	0.00	0.00	0.00	659.90
149	Void	0.00	00.0	00'0	340.00	0.00	0,00	0.00	00.00	0.00	00.0	0.00	00'0	00.00	0.00	00.0	0.00	0.00	0.00	0.00	0.00	0.00	0.00	0.00	00'0	00'0	0.00	0.00	0.00	0.00
Selected Funds:	Cash	0.00	0.00	15,000.00	18,474.20	0.00	0.00	00.00	00'0	00.0	00'0	00'0	0.00	00.00	2,400.00	0.00	0.00	00.00	0.00	0.00	0.00	0.00	0.00	0.00	0.00	14,630.93	00:00	0.00	110,698.53	5,491.40
	Beginning Balance	0.00	3,740.00	9.51	24,722.42	6,364.38	0.68	00.00	94,774.03	18,220.09	163,967.99	00'0	0.00	0.00	0.00	00.00	0.00	4,315.35	0.00	2,917.00	28,290.69	531.94	0.00	0.00	57,585.05	0.00	0.00	0.00	00'0	110,761.62
Date Range: 5/1/2021-5/31/2021	ie	Assess Fee	osure Cost Fund	pun;	Fund	untability Grnt Fund	Safety Fund	Sharing Grant Program	Enf (Old LLEBG)	Sharing Program Grant	covery Grant Fund	Į.	ategory 2	ategory 4	Grant Program	Assistance Grant	3uy-Out Grant	Fund Grant	gency Supp Funding (C	y Grant Fund	ion	se Bldg	du	ssion		Fund	al Tax	tate Tax	tion	
Parameters: Date	Fund - Revenue Code	3412 1st Div Crt Ct Jury Assess Fee	3414 Waste Tire Folty Closure Cost Fund	3501 * Courthouse Sec Fund	3502 * Victims Of Crime Fund	3505 [♣] JC Drug Ct Accountability Grnt Fund	3506 **Fire Prevention & Safety Fund	3507 *Treasury Equitable Sharing Grant Program	3508 * Organized Crime Enf (Old LLEBG)	3509 *Justice Equitable Sharing Program Grant	3510 * Recycling Res Recovery Grant Fund	3512 *E-Waste Grant Fund	3513 **Opioid Program Category 2	3514 **Opiod Program Category 4	3515 **Hazard Mitigation Grant Program	3516 **Flood Mitigation Assistance Grant	3517 **Flood Mitigation Buy-Out Grant	3518 *Coronavirus Relief Fund Grant	3519 *Coronavirus Emergency Supp Funding (C	3520 * Tucker Community Grant Fund	4800 * Jeff Co Construction	4801 * Jeff Co Courthouse Bldg	5800 Co Library - Capt Imp	6000 Treasurer's Commission	6002 10% Holdback	6003 Property Tax Relief Fund	6004 Delinquent Personal Tax	6005 Delinquent Real Estate Tax	6007 State Land Redemption	6009 * Law Library


General Ledger Balances by Fund -- Month 5 (FY2021)

•		i											
ange:	5/1/2021-5/31/2021	Selected Funds:	: 149	Summary	FL.								
Fund - Revenue Code	Beginning Balance	Cash Receipts	Void Checks	Transfer In	Tax Transfer In	Com	Void Receipts W	Void Receipts Warrants Paid	Transfer Out	Tax Transfer Out	Charged	Other Checks	Ending Balance
6010 Jefferson Co. Admin Of Justice	0.00	25,839,04	0.00	0.00	00:00	00:0	0.00	0.00	(20,069.46)	0.00	(516.78)	(5,252.80)	0.00
6011 Interest Earned	0.00	11,864.76	0.00	0,00	00.00	0.00	0.00	0.00	(11,864.76)	0.00	0.00	0.00	00'0
6013 Common School - Unapportioned	0.00	00.00	0.00	00'0	00:00	0.00	0.00	0.00	00.00	0.00	0.00	0.00	0.00
6016 County Fire Protection Premium Tax Fund	0.00	12,095.90	0.00	00'0	00'0	00.0	00.00	0.00	00.00	0.00	0.00	(12,095.90)	0.00
6017 Co Sheriff's Office Fund	0.00	24,871.68	00'0	00'0	00:00	00'0	0.00	0.00	0.00	0.00	0.00	(24,871.68)	00:00
6400 Advance Tax Collector	3,465,000.00	9,100,214.36	0.00	00'0	4,511,322.08	00:00	0.00	0.00	00'0	(9,776,536,44)	0.00	00'0	7,300,000.00
6407 Delinquent Lot Clearance	0.00	0.00	0.00	00.00	216.13	00.00	0.00	0.00	00.00	(216.13)	0.00	0.00	0.00
6408 Delinquent Utility Tax	0.00	0.00	00'0	0.00	428.77	0.00	0.00	0.00	00.00	(428.77)	0.00	0.00	0.00
6409 Delinquent Improvement Tax	0.00	00.00	00'0	0.00	275.40	00'0	0.00	0.00	00.0	(275.40)	0.00	00'0	00.00
6410 Tax Protest Fund	0.00	0.00	00'0	0.00	00.00	00'0	00.00	0.00	00.00	00'0	0.00	00'0	0.00
6600 Pine Bluff - General	4.77	0.00	00'0	31.49	157,356.58	0.00	00'0	0.00	00:00	0.00	(393.48)	(156,967.95)	31.41
6601 Pine Bluff - Road	1.43	0.00	00'0	9.43	47,149.79	00'0	00'0	0.00	0.00	00:00	(117.90)	(47,033.34)	9.41
6602 Pine Bluff - Library	1.53	0.00	00'0	10.06	50,288.48	0.00	0.00	0.00	00:00	0.00	(125.75)	(50,164.29)	10.03
6603 Pine Bluff - Policemen	0.95	00.00	0.00	6.29	31,429.01	00.0	0.00	0.00	00'0	00:00	(78.60)	(31,351,38)	6.27
6604 Pine Bluff - Firemen	0.95	0.00	00.00	6.29	31,429.01	00'0	0.00	00.0	0.00	00'0	(78.60)	(31,351.38)	6.27
6605 Pine Bluff - Bonds	0.00	0.00	00.00	00'0	0.00	0.00	0.00	0.00	0.00	0.00	0.00	00.00	0.00
6606 Pine Bluff Lib - Capt Imp	0.00	0.00	0.00	00'0	89,667.11	0.00	0.00	0.00	0.00	00.00	(224.17)	(89,442.94)	0.00
6610 Altheimer - General	0.06	00.00	0.00	0.26	1,412.81	0.00	0.00	0.00	0.00	00.00	(3.54)	(1,409.33)	0.26
6611 Altheimer - Road	0.02	00.00	00'0	0.08	423.97	0.00	0.00	0.00	0.00	00'0	(1.05)	(422.94)	0.08
6620 Humphrey - General	0.03	00.00	0.00	0,10	540.87	0.00	0.00	00.00	00:00	00:00	(1.36)	(539.54)	0,10
6630 Redfield - General	0.15	00.00	00.0	2.56	12,543.24	0.00	0.00	0.00	0.00	00'0	(31.38)	(12,512.02)	2.55
6631 Redfield - Road	0.04	00.00	0.00	0.77	3,763.24	0.00	0.00	0.00	0.00	00'0	(9.42)	(3,753.86)	0.77
6640 Sherrill - General	0.02	0.00	0.00	0.02	102.88	00.00	00.00	0.00	0.00	0.00	(0.25)	(102.65)	0.02
6650 Wabbaseka - General	0.03	00.00	00.00	0.09	468,55	00'0	00'0	00'0	0.00	00'0	(1.17)	(467.41)	0.09
6660 White Hall - General	1.07	00.00	00.00	7.29	36,316.41	00'0	00:0	00.00	00.0	0.00	(90.81)	(36,226.69)	7.27
6661 White Hall - Road	0.32	00.00	00.00	2.19	10,895.96	0.00	0.00	00.0	0.00	00'0	(27.25)	(10,869.04)	2.18
6700 Pine Bluff SD 3	31.37	800,031,36	00:00	271.53	1,337,766.20	0.00	0.00	(800,031.36)	0.00	00'0	(3,345.08)	(1,334,453.17)	270.85
6710 Dollarway SD 2	7.70	174,621.52	0.00	96.79	285,650.28	0.00	0.00	(174,621.52)	0.00	0.00	(675.76)	(284,982.36)	59,65
6720 Altheimer Unified SD 22	0.00	0.00	0.00	0.00	0.00	0.00	0.00	0.00	0.00	0.00	0.00	00'0	0.00

Parameters: Date Range:	5/1/2021-5/31/2021	Selected Funds:	s: 149	✓ Summary	<u> </u>								
Fund - Revenue Code	Beginning		Void	Transfer	Transfer Tax Transfer	Com	Void			Tax Transfer	Com	Other	Ending
6730 Watson Chanel SD 24	Balance 11 12	Receipts	Checks	n1	10 345 230 83	Earned	Receipts V	Receipts Warrants Paid	Transfer Out	Ont	Charged	Checks	Balance
			8 6	0000	70.001.000	000	000	(202,750.02)	00:0	20.0	(17.000)	(00.100,4440)	50.00
6740 Wille Hall St. 21	ZE:01	5	0.00	344.52	1,502,770.91	0.00	0.00	(1,057,800.14)	0.00	0.00	(4,157.80)	(1,658,630.89)	343.66
6750 Humphrey-DeWitt SD	0.47	7,72	0.00	2.31	11,772.42	0.00	0.00	(7,725.94)	0.00	0.00	(29.47)	(11,743.43)	2.30
6760 Arkansas Co SD 1	00:00	00'0	0.00	0.00	00.00	0.00	0.00	00.00	00:00	00'0	0.00	0.00	0.00
6800 Cousart Bayou	0.01	0.00	0.00	0.09	406.84	0.00	0.00	0.00	0.00	00:00	(0.53)	(406.32)	0.09
6801 Drainage District #4	00.0	00.00	00.00	00.00	0.00	0.00	00'0	0.00	0.00	0.00	0.00	0.00	0.00
6802 Drainage District #7	2.88	3 0.00	0.00	00'0	0.00	0.00	0.00	00'0	0.00	0.00	0.00	0.00	2.88
6803 Farrelly Lake Levee Dst	0.00	0.00	0.00	00'0	0.00	0.00	0.00	00'0	0.00	0.00	0.00	0.00	0.00
6804 Five Forks Drainage Dst	00:00	0.00	00:00	0.00	00.00	0.00	00'0	0.00	00.00	0.00	0.00	0.00	0.00
6805 Flat Bayou Drainage Dst	4.61	0.00	0.00	0.00	14.92	0.00	00'0	00'0	0.00	0.00	(0.02)	(19.51)	0.00
6806 Frenchtown-Auburn Levee	0.01	0.00	00'0	0.14	638.50	0.00	00.00	00.0	00'0	0.00	(0.83)	(637.68)	0.14
6807 Grady-Gould Watershed	0,46	0.00	00.00	0.05	252.09	0.00	0.00	0.00	0.00	0.00	(0.33)	(252.22)	0.05
6808 Harding Drainage Imp Dst	0.03	3 0.00	00'0	0.12	556.87	0.00	00'0	0.00	0.00	0.00	(0.72)	(556.18)	0.12
6810 Levee District #3	4.79	00.00	00.00	0.00	0.00	0.00	0.00	00:00	0.00	0.00	0.00	00.00	4.79
6811 New Gascony Levee Dst	00'0	00.00	0.00	0.00	6.03	0.00	0.00	0.00	00:00	0.00	(0.01)	00'0	6.02
6812 Pinewood Sewer Imp Dst	0.01	0.00	00.00	0.28	1,291.50	0.00	00'0	00'0	00:00	0.00	(1.61)	(1,289.90)	0.28
6813 Plum Bayou Levee Dst	0.03	3 0.00	00:00	0.06	277.82	0.00	00.00	0.00	00:00	0.00	(0.36)	(277.49)	0.06
6814 Plum Bayou Irrigation Dst	0.00	0.00	00'0	0.00	0.00	0.00	0.00	0.00	0.00	0.00	0.00	00'0	0.00
6815 Salt Bayou Drainage Dst	00'0	0.00	0.00	0.00	3.08	0.00	0.00	00.00	0.00	0.00	0.00	00.00	3.08
6817 Sub Dst 1 - Bradley Slough	00'0	00.00	0.00	0.00	1.51	0.00	0.00	0.00	0.00	00'0	0.00	0.00	1.51
6818 Suburbia Sewer Imp #11	8,894.75	0.00	9,668.87	7.89	775.13	0.00	0.00	0.00	0.00	00'0	(1.02)	(9,668.87)	9,676.75
6819 Timber Tax	0,04	0.00	00'0	0.16	771.45	0.00	00'0	0.00	0.00	00:00	(0.99)	(770.50)	0.16
6820 Waterloo Drainage Dst	00:0	0.00	0.00	0.02	85,29	0.00	0.00	00'0	0.00	00.0	(0.11)	(85.18)	0,02
6821 Bayou Meto Water Mgmt Imp Dist	Dist 0.03	3 0.00	0.00	0.01	51.44	00'0	0.00	00'0	0.00	0.00	(0.07)	(51,40)	0.01
6822 Country Estates POI Dist	00:0	00.00	0.00	0.00	00.00	00'0	0.00	0,00	00'0	0.00	0.00	00:00	00'0
6823 Sewer Improvement Dst #39	00:0	0.00	0.00	0.00	00'0	0.00	00.00	00:00	00.00	0.00	0.00	0.00	0.00
6824 Village At Redfield Project	00:0	00.00	0.00	0.28	1,291,55	0.00	00'0	00'0	0.00	00.00	(1.68)	(1,289.87)	0.28
6825 Long Lake Drn Dst	0.00	00.00	0.00	0.00	0.00	0.00	0.00	0.00	0.00	0.00	0.00	0.00	0.00
6826 Linwood Moscow FD Residential	tial 0.00	0.00	0.00	0.00	252.00	0.00	0.00	0.00	0.00	00'0	(0.33)	(251.67)	0.00

•		•				•							
Parameters: Date Range: 5/1/2021-5/31/2021	5/1/2021-5/31/2021	Selected Funds: 149	ls: 149	✓ Summary	II.								
Fund - Revenue Code	Beginning	ning Cash	Void	Transfer	Transfer Tax Transfer	Com	Void		-	Tax Transfer	Com	Other	Ending
		Balance Receipts	Checks	ű	드	Earned	Receipts Warrants Paid Transfer Out	nts Paid		Out	Charged	Checks	Balance
6827 Linwood Moscow FD Commercial		00:0 00:0	0.00	00'0	270.00	0.00	0.00	0.00	00:00	0.00		(269.65)	0.00
6828 Southeast FD Residential		0.00 00.00	0.00	0.00	717.00	0.00	0.00	0.00	00'0	0.00	(0.94)	(716.06)	0.00
6829 Southeast FD Commercial		0.00 0.00	00.00	0.00	90.00	0.00	0.00	0.00	00:00	0.00	(0.12)	(89.88)	0.00
6830 Tucker Lake Levee Drainage Dist	Dist	0.00 0.00	00'0	0.00	00'0	00.00	0.00	0.00	00'0	00:00	00.00	00'0	00'0
Totals for All Eurole		\$13,296,123.88		\$595,460.51		\$57,519.75	(\$4,93	\$4,937,189.53)	(\$10	(\$10,304,615.97)	S)	(\$4,206,099.44)	
lotais to: All Lancs	18,580,651.26	51.26	\$35,169.96	•	\$10,304,615.97		(\$4,016.85)		(\$595,460.51)	_	(\$57,519.75)		22,764,639.28

Page 6 of 6



Vonysha Goodwin Jefferson County Treasurer

TREASURER'S CERTIFICATION

I, Vonysha Goodwin, Treasurer of Jefferson County, Arkansas, do hereby certify that the following report is true and correct to the best of my knowledge and belief.

Vonesho	Stoder	M, Subsci	ribed and s	worn to befor	e me
this the 6th	day of _	July	_, 2021.		

JEFFERSON COUNTY TREASURER'S REPORT Financial Highlights

June, 2021 ** NEW COLUMN

		1/1/2021	6/30/2021	6/30/2020	2021	2020	DIFF(-)+ AT A GLANCE
1	ALL FUNDS COMBINED						
2	BALANCE	16,568,741.33	26,916,510.15	17,185,073.31			
3	RECEIPTS		15,806,010.68	11,712,040.55	55,506,474.07	39,660,728.91	15,845,745.16
4	EXPENDITURES		11,654,139.81	10,309,862.82	45,156,298.38	33,278,613.07	11,877,685.31
5							
6	CO. GENERAL FUND-1000						
7	BALANCE -	3,498,583.94	2,517,565.48	1,051,380.15			
8	REVENUE PROJECTIONS	10,517,712.00	10,517,712.00	9,613,112.00			
9	APPROPRIATION	9,140,367.35	9,196,807.59	8,642,569.23			
10			1,378,326.96	863,505.78	4,057,660.24	3,070,658.86	987,001.38
	EXPENDITURES		1,076,360.52	765,340.11	5,074,361.97	4,583,484.60	490,877.37
	AVAILABLE FOR APPROPRIATIO	N	329,817.14	69,915.50			
13							
14	CO. ROAD FUND-2000						
	BALANCE	2,246,693.85	2,056,082.61	1,301,348.75			
	REVENUE PROJECTIONS	6,307,100.00	6,307,100.00	5,266,800.00			
	APPROPRIATION RECEIPTS	5,228,426.93	5,557,986.71	4,497,366.61	2 224 650 67	2,011,693.18	322,966.49
19			639,183.70 452,576.57	460,039.02 246,984.47	2,334,659.67 2,525,270.91	2,011,693.18	505,641.81
	AVAILABLE FOR APPROPRIATIO	N	118,403.29	242,753.39	2,323,270.31	2,013,023.10	303,541.01
21	AVAILABLE FOR AFFROMMENO	·•	110,403.25	242,733.33			
22	CO. ADULT JAIL FUND-1813	}					
	BALANCE	13,418.93	41.23	16.08			
	REVENUE PROJECTIONS	5,000,000.00	5,000,000.00	3,547,050.00			
	APPROPRIATION	4,135,856.97	4,240,097.36	3,192,345.00			
	RECEIPTS	,,200,000.0.	107,381.11	232,978.64	1,401,498.49	1,482,361.46	(80,862.97)
27	EXPENDITURES		213,160.78	238,961.96	1,414,876.19	1,497,023.09	(82,146.90)
28	AVAILABLE FOR APPROPRIATION	N	259,902.64	0.00			
29							
30	DISTRICT COURT FUND-181	9					
31	BALANCE	4.46	1.18	•			
32	REVENUE PROJECTIONS	585,000.00	585,000.00	585,000.00			
33	APPROPRIATION	520,734.70	534,113.84	501,566.33			
	RECEIPTS		31,720.87	31,221.65	252,537.05	246,949.72	5,587.33
	EXPENDITURES		31,722.22	31,219.50	252,540.33	246,949.21	5,591.12
	AVAILABLE FOR APPROPRIATION	V	0.00	24,933.67			
37							
38	AUTOMOR DISTINCT CHIND 40						
	JUVENILE JUSTICE FUND-18		2.22	2.25			
	BALANCE	28,613.66	3.32	2.35			
	REVENUE PROJECTIONS APPROPRIATION	1,224,267.00	1,224,267.00 2,560,197.90	1,240,742.00			
	RECEIPTS	1,604,961.85	99,797.62	1,116,667.80 92,607.39	563,954.30	661,194.34	(97,240.04)
	EXPENDITURES		99,800.70	92,603.76	592,564.64	671,142.28	(78,577.64)
	AVAILABLE FOR APPROPRIATION	v	0.00	0.00	332,304.04	0, 2,2 12.22	(, ,,,,,,,,,,,,,,,,,,,,,,,,,,,,,,,,,,,,
46							
	DETENTION FACILITIES M &	O FUND-3017					
	BALANCE	2,720,836.80	3,405,925.61	2,305,831.78			
	REVENUE PROJECTIONS	4,633,000.00	4,633,000.00	2,633,000.00			
	APPROPRIATION	4,135,856.97	4,135,856.97	2,302,200.00			
	RECEIPTS	-	257,115.25	222,359.37	1,231,648.78	1,278,586.44	(46,937.66)
52	EXPENDITURES		10,229.51	191,498.25	718,858.41	784,044.84	(65,186.43)
53	AVAILABLE FOR APPROPRIATION	V	33,843.03	0.00			
54							
55	PUBLIC SAFETY SALES TAX F						
	BALANCE	995,787.88	1,169,108.46	598,616.81			
	REVENUE PROJECTIONS	2,930,500.00	2,930,500.00	2,680,500.00			
	APPROPRIATION	2,458,133.94	2,566,362.82	2,483,578.97			
	RECEIPTS		263,509.82	221,923.03	1,476,756.06	1,306,349.57	170,406.49
	EXPENDITURES	.,	209,005.14	200,763.31	1,113,207.78	1,173,626.54	(60,418.76)
62	AVAILABLE FOR APPROPRIATIO	٧	71,087.18	2,054.48			
	INTEREST EARNED-6011		7,126.23	8,418.64	48,995.98	65,194.16	(16,198.18)
33	HITCHILD LANGED VOLL		,,120.23	0,410.04	40,555.50	05,154.20	(10,150.10)

Bank Ledger

Jefferson County Treasurer

Bank Name	Account Num	Last Transaction Date	Balance (6/30/2021)
5001 - Simmons Bank	5001	7/1/2021	7,536,425.72
5003 - Relyance Bank @ .8%	5003	6/30/2021	9,301,837.83
5005 - SFNB Federal Grants Ac	5005	6/24/2021	7,128,246.60
5021 - SFNB Check/Warrant Ac	5021	7/1/2021	0.00
5067 - SFNB T-Note; 7/26/24 @	5067		0.00
5075 - SFNB T-Note; 2/26/2021	5075		0.00
5076 - SFNB T-Note; 3/30/21@	5076		0.00
5077 - SFNB T-Note; 3/30/21@	5077		0.00
5078 - SFNB T-Note; 4/28/21 @	5078		0.00
5079 - SFNB T-Note; 4/28/23 1	5079		0.00
5080 - SFNB T-Note; 9/12/2021	5080		0.00
5081 - SFNB T-Note; 9/3/2021	5081	1/1/2021	245,000.00
5082 - SFNB T-Note; 9/9/2021	5082		0.00
5083 - SFNB T-Note; 11/15/202	5083	1/1/2021	245,000.00
5084 - SFNB T-Note; 11/15/202	5084	1/1/2021	215,000.00
5085 - SFNB T-Note; 11/15/202	5085	1/1/2021	245,000.00
5086 - SFNB T-Note; 11/19/202	5086	1/1/2021	245,000.00
5087 - SFNB T-Note; 1/18/2022	5087	1/1/2021	200,000.00
5088 - SFNB T-Note; 1/18/2022	5088	1/1/2021	200,000.00
5089 - SFNB T-Note; 1/31/2022	5089	1/1/2021	200,000.00
5090 - SFNB T-Note; 1/28/2022	5090	1/1/2021	200,000.00
5091 - SFNB T-Note; 01/31/202	5091	1/1/2021	200,000.00
5092 - SFNB T-Note; 3/28/2022	5092	1/1/2021	245,000.00
5093 - SFNB T-Note; 4/21/22 @	5093	1/1/2021	10,000.00
5094 - SFNB T-Note; 5/12/22 @	5094		0.00
5095 - SFNB T-Note; 5/16/22 @	5095	3/31/2021	0.00
5096 - SFNB T-Note; 5/19/22 @	5096	1/1/2021	55,000.00
5097 - SFNB T-Note; 12/2/2020	5097	1/1/2021	245,000.00
5098 - SFNB T-Note; 3/25/2021	5098	3/31/2021	200,000.00
	(1 		Tot: \$26,916,510.15

Page 1 of 1 Printed: 7/6/2021 11:13:21 AM

General Ledger Balances by Fund -- Month 6 (FY2021)

Parameters: Date Range: 6/1/2021-6/30/2021		Selected Funds:	149	✓ Summary	>								
Fund - Revenue Code	Beginning	Cash	Void	Transfer T	Transfer Tax Transfer	Com	Void			Tax Transfer	Com	Other	Ending
	Balance	Receipts	Checks	드	ī	Earned	Receipts V	Receipts Warrants Paid	Transfer Out	Out	Charged	Checks	Balance
1000 * County General Fund	2,215,599.04	183,049.89	0.00	519,750.72	675,926.06	0.00	(399.71)	(1,007,180.32)	(53,920.25)	0.00	(15,129.45)	(130.50)	2,517,565.48
1005 **Coronavirus Relief Fund	487,407.82	0.00	0.00	0.00	0.00	0.00	0.00	(116,769.27)	(12,543.60)	00:00	00.00	0.00	358,094.95
1006 **Coronavirus Relief Cares ACT	00.00	0.00	0.00	0.00	00:0	00.00	0.00	0.00	00'0	0.00	00.00	00:0	0.00
1801 Mtg Revenue Bond	13,615.44	00.0	0.00	0.00	00'0	0.00	0.00	0.00	00:00	0.00	00.00	00:00	13,615.44
1802 County Casino Revenue	00'0	165,763.76	0.00	0.00	00:00	0.00	0.00	00.00	(162,448.48)	0.00	(3,315.28)	0.00	0.00
1803 * Juvenile Justice Center	6.40	23,046.10	0.00	76,751.52	00:00	0,00	0,00	(99,434.63)	00:00	0.00	(366.07)	0.00	3.32
1804 * Solid Waste Contract Fund	0.00	0.00	00.00	115,071,49	00:00	0.00	0.00	(115,071.49)	0.00	0.00	00.00	0.00	0.00
1805 * Sales Tax/Public Safety Fund	1,114,603.78	263,031.14	00.0	478,68	00:00	0.00	0.00	(95,271.46)	(108,467.80)	0.00	(5,265.88)	0.00	1,169,108.46
1806 * Jeff Co Adult Jail Medical Fund	49,764.31	00.0	0.00	22.00	00:00	0.00	0.00	00.00	0.00	0.00	(0.44)	0.00	49,785.87
1807 RMC - District Court	00.00	20,235.79	0.00	00.0	00.00	0.00	0.00	00.00	00.00	00'0	00'0	(20,235.79)	00.0
1808 * Environmental Enforcement Officer	23,922.35	0.00	0.00	3,090.58	0.00	0.00	0.00	(4,616,76)	00.0	0.00	(0.21)	0.00	22,395,96
1809 * FINS & Truancy Fund	90,441.84	20,203.40	0.00	35.19	0.00	0.00	0.00	(50,017.61)	0.00	0.00	(0.70)	0.00	60,662.12
1810 * Jury Fees Fund	1,609.60	0.00	0.00	0.71	0.00	0.00	0.00	0.00	0.00	0.00	(0.01)	0.00	1,610.30
1811 * Postage Fund	3,940.88	00'0	00.0	00.0	0.00	0.00	0.00	00.00	0.00	0.00	00'0	0.00	3,940.88
1812 * Solid Waste	95,281.94	155,699.15	0.00	38.69	00'0	0.00	0.00	(31,112.19)	(115,071.49)	00.00	(3,114.75)	0.00	101,721.35
1813 * Jeff. Co. Adult Jail Fund	105,820.90	102,251.83	00'0	5,129.28	00.00	0.00	0.00	(210,659.00)	0.00	00.0	(2,045.78)	(456.00)	41.23
1814 Jeff Co Emergency Reserve Fund	734,602.73	0.00	0.00	121,836.36	0.00	0.00	0.00	00:00	(385,087.33)	0.00	0.00	00'0	471,351.76
1815 * Jeff Co Hosp Insurance	14,791.28	3,116.73	00.00	6.10	00.00	0.00	0.00	(3,815.53)	0.00	0.00	(0.12)	0.00	14,098.46
1816 Stop-Loss Insurance	2,436.21	00'0	00'0	0.00	0.00	0.00	0.00	00'0	0.00	0.00	0.00	00'0	2,436.21
1817 * Jeff Co Workers Comp	17,603.52	00'0	00'0	7.78	0.00	0.00	0.00	00'0	0.00	0.00	(0.16)	00'0	17,611.14
1818 * Jeff Co Unemploy Insurance	465.48	0.00	00'0	0.21	0.00	0.00	0.00	0.00	0.00	0.00	0.00	0.00	465.69
1819 * District Court Fund	2.53	00'0	0.00	31,720.87	00.00	00'00	0.00	(31,722.20)	0.00	0.00	(0.02)	0.00	1.18
1900 ** Tri-Co Drug Task Force Grant Fund	62,056.11	3,809.68	0.00	00.00	00:00	0.00	0.00	(3,803.28)	0.00	0.00	00.00	0.00	62,062.51
1901 ** Fins & Truancy Grant Fund	101,799.57	00'0	00.0	0.00	0.00	0.00	0.00	(2,069.24)	00:00	00.0	0.00	0.00	99,730.33
1910 **Tri-Co Drug Task Force Seized Assets	112,104.25	00'0	0.00	00.00	00'0	0,00	00'0	0.00	00.0	00.0	00'0	0.00	112,104.25
2000 * County Road	1,869,475.48	390,387.49	170.00	886.45	247,909.76	0.00	0.00	(443,114.35)	0.00	00'0	(9,593.07)	(39.15)	2,056,082.61
2003 County Wholesale Fuel Tax	331,804.47	21,108.96	0.00	00'0	00:0	0.00	0.00	0.00	0.00	0.00	(422.18)	00'0	352,491.25
3000 * Co, Treasurers Automation Fund	99,137.37	0.00	0.00	5,796.28	0.00	0.00	0.00	(433.29)	0.00	0.00	(0.89)	0.00	104,499.47
3001 *Collectors Auto Fund	252,813.47	0.00	0.00	110.13	0.00	0.00	0.00	(8,469.45)	0.00	0.00	(2.20)	0.00	244,451.95

General Ledger Balances by Fund -- Month 6 (FY2021)

Parameters: Date Range: 6/1/2021-6/30/2021	/30/2021	Selected Funds:	149	✓ Summary	>-								
Fund - Revenue Code	Beginning Balance	Cash	Void	Transfer Ta	Tax Transfer	Com	Void Receints W	Void Receints Warrants Paid	Transfer Out	Tax Transfer	Charged	Other	Ending
3002 * Circuit Court Automation Fund	35,756.82	1,403.77	0.00	16.36	0.00	0.00	00.00	1	0.00	0.00	(28.41)	0.00	37,148.54
3004 Assessor's Amendment 79 Fund	74,617.21	0.00	0.00	32.80	00:00	00'0	00'0	0.00	(804.03)	0.00	(0.66)	0.00	73,845.32
3005 County Clerks Cost Fund	20,516.00	1,490.15	0.00	9.67	00'0	00'0	00'0	0.00	0.00	0.00	(29.99)	00'0	21,985.83
3006 *Recorders Cost Fund	285,980.24	27,148.00	0.00	136.27	00'0	00'0	00'0	(7,953.26)	0.00	0.00	(545.69)	00.0	304,765.56
3008 * Co Library	1,098,890.52	0.00	0.00	516.56	96,508,74	0.00	00'0	00.00	0.00	0.00	(1,940.50)	0.00	1,193,975.32
3012 Child Support Cost Fund	5,845.10	15.00	0.00	00:00	00'0	0.00	0,00	00.00	0.00	0.00	(0:30)	0.00	5,859.80
3017 Detention Facilities M & O Fund	3,159,039.87	255,693.12	0.00	1,422.13	00'0	0.00	0.00	0.00	(5,087,21)	0.00	(5,142.30)	0.00	3,405,925.61
3019 * Boating Sfty & Enforcement	9,079.76	0.00	0.00	4.01	00.00	00'0	0.00	0.00	00.00	0.00	(0.08)	0.00	9'083'69
3020 * Emergency 9-1-1 Fund	00'0	13,362,52	0.00	0,36	0,00	0.00	0.00	00.00	(13,095.27)	0.00	(267.26)	00'0	0.35
3022 * Emergency Vehicle Fund	9,740.26	580.00	0.00	4.48	00.00	0.00	0.00	0.00	00'0	0.00	(11.69)	0.00	10,313.05
3025 * Pros Atty Victim Witness	231,220.57	1,938.71	0.00	4,492.72	00'0	0.00	00'0	(1,587.58)	0.00	0.00	(40.85)	0.00	236,023.57
3026 "Indigent Criminal Defense Fund	236,656.90	4,369.73	0.00	468.03	00'0	0.00	0.00	(3,903.67)	00.00	0.00	(89.51)	0.00	237,501.48
3027 District Court Cost	22,898.60	1,189.82	0.00	4,402.01	0.00	0.00	00:0	00.00	00'0	00'0	(24.04)	00'0	28,466.39
3028 * Adult Drug Ct Fund	39,029.98	0.00	0.00	17.19	0.00	0.00	00:0	(314.31)	00'0	00'0	(0.34)	0.00	38,732.52
3031 Circuit Ct Juve Div/Juve Pro Fee Fund	754.50	805.00	0.00	0.58	0.00	0.00	0.00	00'0	00.00	0.00	(16.10)	0.00	1,543.98
3032 Juvenile Ct Representation	4,904.60	00.00	0.00	0.00	0.00	0.00	0.00	00'0	0.00	0.00	0.00	0.00	4,904.60
3036 *Recycling Fund	6,449.91	10,226.28	28.36	5,842.84	0.00	0.00	(314.28)	(16,128.16)	0.00	0.00	(192.02)	0.00	5,912.93
3039 Circuit Clerk Commission Fund	3,976.55	0.00	0.00	1.76	0.00	0.00	0.00	0.00	0.00	0.00	(0.04)	0.00	3,978.27
3042 Assessor's Late Assessment Fee Fund	4,215.24	0.00	0.00	0.00	451.50	0.00	00'0	0.00	00'0	0.00	(9.03)	0.00	4,657.71
3046 **American Rescue Plan Fund	00:00	6,489,889.50	0.00	00.00	0.00	00.00	0.00	00.00	00'0	00'0	00.00	00'0	6,489,889,50
3401 * Juvenile Justice Education	485,214,45	103,088.62	0.00	250,71	00'0	00.00	0.00	(40,283.83)	00.0	00:00	(5.01)	0.00	548,264.94
3402 * Reserve Fund-Rural Fire Protection	60,010.00	00'0	0.00	00'0	00'0	0.00	0.00	00'0	00'0	00'0	00.00	0.00	60,010.00
3403 * MECA (Metro Emer Comm Assn)	642,513.87	27,322.00	00'0	95,942.01	0.00	0.00	0.00	(168,841.03)	0.00	0.00	(5.29)	0.00	596,931,56
3404 9-1-1 Emergency Sys Reserve	13,922.76	00'0	00'0	6,16	0.00	0.00	0.00	0.00	00.00	0.00	(0.12)	0.00	13,928.80
3405 9-1-1 CMRS Fund	162,388.30	305,089.09	00.0	96.80	0.00	0.00	0.00	0.00	(73,333.33)	0.00	(6,103.72)	0.00	388,137,14
3406 * Insurance Reimbursement Fund	9,671.59	00:00	0.00	0.00	0.00	0.00	00.00	0.00	0.00	0.00	00.0	00:00	9,671.59
3409 Jail Operation Fund	52,215.63	10,527.23	0.00	159.49	0.00	0.00	00.00	0.00	00'0	0.00	(211.07)	0.00	62,691.28
3410 Judicial Enhancement	0.00	0.00	0.00	0.00	0.00	0.00	0.00	00'0	00'0	00.00	0.00	0.00	00'0
3411 * Economic Development Sales Tax	0.00	0.00	0.00	0.00	0.00	0.00	0.00	0.00	0.00	0.00	0.00	0.00	0.00

General Ledger Balances by Fund -- Month 6 (FY2021)

Parameters: Date Range: 6/1/2021-6/30/2021	30/2021	Selected Funds:	149	✓ Summary									
Fund - Revenue Code	Beginning	Cash	Void	Transfer Ta	Tax Transfer	Com	Void			Tax Transfer	Сош	Other	Ending
	Bafance	Receipts	Checks	디	u	Earned	Receipts W	Receipts Warrants Paid	Transfer Out	Out	Charged	Checks	Balance
3412 1st Div Crt Ct Jury Assess Fee	0.00	0,00	0.00	0.00	0.00	0.00	0.00	0.00	0.00	0.00	0.00	0.00	0.00
3414 Waste Tire Fcity Closure Cost Fund	3,740.00	00'0	0.00	0.00	00.00	0.00	0.00	00.00	0.00	0.00	0.00	0.00	3,740.00
3501 * Courthouse Sec Fund	15,011,54	00'0	0.00	5.27	00.00	00'0	0.00	(15,000.00)	0.00	0.00	(0.11)	00'0	16.70
3502 * Victims Of Crime Fund	25,311.85	17,126.18	00'0	0.00	00.00	0.00	0.00	(18,589,51)	0.00	00'0	00.0	0.00	23,848.52
3505 ** JC Drug Ct Accountability Grnt Fund	6,364.38	0.00	0.00	0.00	00.00	0.00	0.00	00.00	0.00	00'0	00'0	0.00	6,364.38
3506 **Fire Prevention & Safety Fund	0.68	00.0	0.00	0.00	0.00	0.00	00.00	00.00	0.00	0.00	0.00	0.00	0.68
3507 *Treasury Equitable Sharing Grant Program	00'0	00.0	0.00	0.00	0.00	0.00	0.00	0.00	0.00	0.00	0.00	0.00	0.00
3508 * Organized Crime Enf (Old LLEBG)	94,774.03	696.02	0.00	0.00	0.00	0.00	0.00	00.00	0.00	00'0	0.00	0.00	95,470.05
3509 *Justice Equitable Sharing Program Grant	18,208.41	00.00	0.00	0.00	00.00	00'0	00'0	0.00	0.00	0.00	0.00	0.00	18,208.41
3510 * Recycling Res Recovery Grant Fund	156,170.73	0.00	0.00	0.00	00.00	00'0	0.00	(701.76)	0.00	0.00	00.00	00'0	155,468.97
3512 *E-Waste Grant Fund	0.00	0.00	0.00	0.00	0.00	00'0	00'0	00'0	00.0	0.00	00'0	0.00	0.00
3513 **Opioid Program Category 2	0.00	0.00	3,674.21	26,859.93	0.00	0.00	00:0	(30,534.14)	00:00	00'0	00.0	0.00	0.00
3514 **Opiod Program Category 4	0.00	00.0	0.00	3,139.34	00.00	0.00	0.00	(3,139.34)	00:00	0.00	0.00	0.00	0.00
3515 **Hazard Mitigation Grant Program	0000	0.00	00'0	0.00	00'0	0.00	0.00	00'0	00.00	0.00	0.00	00'0	0.00
3516 **Flood Mitigation Assistance Grant	0.00	0.00	0.00	0.00	00:00	0.00	0.00	0.00	00'0	0.00	00.00	0.00	0.00
3517 **Flood Mitigation Buy-Out Grant	0.00	0.00	0.00	0.00	00'0	0.00	0.00	00'0	0.00	0.00	00'0	00:00	0.00
3518 *Coronavirus Relief Fund Grant	4,315.35	0.00	0.00	0.00	00.0	0.00	0.00	(4,315.35)	0.00	00.00	0.00	0.00	0.00
3519 *Coronavirus Emergency Supp Funding (C	0.00	0.00	0.00	00'0	0.00	0.00	00'0	0.00	00'0	0.00	00.0	0.00	00:00
3520 * Tucker Community Grant Fund	2,917.00	00.0	0.00	00:00	00'0	00'0	0.00	0.00	0.00	0.00	0.00	0.00	2,917.00
4800 * Jeff Co Construction	28,313.60	10,000.00	00'0	16.65	0.00	0.00	0.00	0.00	0.00	0.00	(0.33)	0.00	38,329.92
4801 * Jeff Co Courthouse Bldg	532.37	0.00	00'0	0.24	0.00	0.00	0.00	0.00	0.00	0.00	0.00	0.00	532.61
5800 Co Library - Capt Imp	0.00	0.00	0.00	0.00	17,257.93	0.00	0.00	0.00	0.00	00'0	(345.16)	(16,991.07)	(78.30)
6000 Treasurer's Commission	0.00	0.00	0.00	0.00	0.00	69,625.35	00.00	00.0	(69,625.35)	00.00	0.00	0.00	0.00
6002 10% Holdback	508,907.51	00'0	00'0	462.09	731,124.37	0.00	00'0	0.00	00'0	0.00	0.00	0.00	1,240,493.97
6003 Property Tax Relief Fund	00.00	00'0	00'0	0.00	00.0	00'0	0.00	0.00	00.0	0.00	0.00	0.00	00'0
6004 Delinquent Personal Tax	00.00	00'0	0.00	0.00	169,402.06	0.00	0.00	0.00	0.00	(169,402.06)	0.00	0.00	0.00
6005 Delinquent Real Estate Tax	0.00	00'0	0.00	00:00	188,427.00	0.00	0.00	00.00	0.00	(188,427.00)	0.00	0.00	0.00
6007 State Land Redemption	00'0	14,105.75	0.00	00:00	0.00	0.00	0.00	0.00	00.00	(14,105.75)	0.00	0.00	00'0
6009 * Law Library	112,943.59	5,491.40	0.00	607.61	0.00	0.00	0.00	(3,857.63)	0.00	0.00	(110.85)	0.00	115,074.12


Parameters: Date Range: 6/1/2021-6/30/2021		Selected Funds:	: 149	✓ Summary	<u>~</u>								
Fund - Revenue Code	Beginning Balance	Cash Receipts	Void Checks	Transfer In	Tax Transfer In	Com	Void Receipts W	Void Receipts Warrants Paid	Transfer Out	Tax Transfer Out	Charged	Other Checks	Ending Balance
6010 Jefferson Co. Admin Of Justice	0.00	25,481.52	00'0	0.00	00.00	0.00	0.00	00:00	(19,719.09)	0.00	(509.63)	(5,252.80)	0.00
6011 Interest Earned	0.00	7,126.23	0.00	0.00	00:00	0.00	0.00	00'0	(7,126.23)	0.00	0.00	0.00	0.00
6013 Common School - Unapportioned	0.00	00.00	0.00	0.00	0.00	0.00	0.00	00:00	00:00	0.00	0.00	0,00	0.00
6016 County Fire Protection Premium Tax Fund	0.00	00.0	0.00	0.00	00'0	00.00	0.00	00.00	00.0	0.00	0.00	0.00	00'0
6017 Co Sheriff's Office Fund	0.00	26,502,16	0.00	0.00	00'0	0.00	0.00	00.00	0.00	0.00	0.00	(26,502.16)	00'0
6400 Advance Tax Collector	7,300,000.00	3,955,558.79	0.00	00'0	7,321,985.53	0.00	0.00	0.00	0.00	(15,002,544.32)	00'0	0.00	3,575,000.00
6407 Delinquent Lot Clearance	0.00	0.00	0.00	0.00	92.05	00.00	0.00	0.00	0.00	(92.05)	0.00	0.00	0.00
6408 Delinquent Utility Tax	0.00	0.00	0.00	0.00	0.00	0.00	0.00	0.00	0.00	00.00	0.00	0.00	0.00
6409 Delinquent Improvement Tax	0.00	0.00	0.00	0.00	652.15	0.00	0.00	00'0	0.00	(652.15)	0.00	0.00	00.00
6410 Tax Protest Fund	0.00	0.00	0.00	00'0	0.00	0.00	0.00	00'0	0.00	00'0	0.00	0.00	0.00
6600 Pine Bluff - General	31.41	00'0	0.00	31.99	271,783.31	0.00	00'0	00.00	0.00	0.00	(679.53)	(271,265.77)	(98.59)
6601 Pine Bluff - Road	9.41	0.00	0.00	9.54	81,082.75	0.00	0.00	0.00	00'0	0.00	(202.72)	(80,928.61)	(29.63)
6602 Pine Bluff - Library	10.03	00'0	0.00	10.17	86,482.37	0.00	0.00	00.00	00.0	0.00	(216.24)	(86,317.95)	(31.62)
6603 Pine Bluff - Policemen	6.27	00'0	0.00	6.36	54,042,70	0.00	0.00	0.00	00.0	00.00	(135.12)	(53,939.97)	(19.76)
6604 Pine Bluff - Firemen	6.27	00:00	0.00	6.36	54,042.70	0.00	0.00	0.00	0.00	0.00	(135.12)	(53,939.97)	(19.76)
6605 Pine Bluff - Bonds	0.00	00.00	0.00	0.00	0.00	0.00	0.00	0.00	0.00	00'0	0.00	0.00	0.00
6606 Pine Bluff Lib - Capt Imp	0.00	00.0	00:0	00'0	161,534.59	0.00	0.00	0.00	00'0	00.00	(403.85)	(161,130.74)	0.00
6610 Altheimer - General	0.26	0.00	0.00	09'0	5,109.10	00'0	0.00	0.00	0,00	00.00	(12.76)	(5,096.60)	09'0
6611 Altheimer - Road	0.08	0.00	0.00	0,18	1,533.03	0.00	0.00	00:00	00.00	00.0	(3.82)	(1,529.29)	0.18
6620 Humphrey - General	0.10	00.0	00.00	0.05	455.57	0.00	0.00	00'0	00:00	00.00	(1.14)	(454.53)	0.05
6630 Redfield - General	2.55	00.00	0.00	3.02	25,643.62	0.00	0.00	0.00	0.00	0.00	(64.12)	(25,582.06)	3.01
6631 Redfield - Road	0.77	0.00	00.0	0.91	7,694.31	0.00	0.00	0.00	0.00	00'0	(19.24)	(7,675.84)	0.91
6640 Sherrill - General	0.02	0.00	0.00	0.02	152.55	0.00	0.00	0.00	0.00	00'0	(0.39)	(152.18)	0.02
6650 Wabbaseka - General	60.0	0.00	0.00	0.04	299.22	0.00	0,00	0.00	0.00	0.00	(0.75)	(298.56)	0.04
6660 White Hall - General	7.27	0.00	0.00	12.06	102,519.11	0.00	00'0	00.00	00'0	00:00	(256.33)	(102,270.08)	12.03
6661 White Hall - Road	2.18	00.00	00.0	3.62	30,759.49	0.00	00'0	0.00	00'0	0.00	(76.91)	(30,684.77)	3.61
6700 Pine Bluff SD 3	270.85	1,190,413.72	00.00	234.22	1,990,316.30	00'0	0.00	(1,190,413.72)	0.00	00.0	(4,976.38)	(1,985,611.36)	233.63
6710 Dollarway SD 2	56.65	375,785.24	0.00	72.23	614,761.85	0.00	0.00	(375,785.24)	0.00	0.00	(1,537.07)	(614,346.49)	(992.83)
6720 Altheimer Unified SD 22	0.00	00.00	00'0	0.00	0.00	0.00	0.00	0.00	0.00	0.00	00'0	0.00	00'0

General Ledger Balances by Fund -- Month 6 (FY2021)

Parameters: Date Range:	6/1/2021-6/30/2021	Selected Funds:	: 149	✓ Summany	>								
Fund - Revenue Code	Beginning Balance	Cash Receipts	Void	Transfer In	Tax Transfer In	Com	Void Receipts V	Warranfs Paid	Transfer Out	Tax Transfer Out	Charged	Other Checks	Ending Balance
6730 Watson Chapel SD 24	65.83	471,972.35	0.00	75.94	645,317.60	00'0		(471,972.35)	00.00	00.00	(1,613.49)	(643,770.13)	75.75
6740 White Hall SD 27	343.66	1,060,104.99	0.00	196.04	1,666,066.40	00.0	0.00	(1,060,104.99)	0.00	0.00	(4,165.66)	(1,662,244.89)	195.55
6750 Humphrey-DeWitt SD	2.30	40,517.86	0.00	7.26	61,739.18	00.0	0.00	(40,517.86)	0.00	0.00	(154.37)	(61,587.13)	7.24
6760 Arkansas Co SD 1	0.00	0.00	0.00	000	0.00	00'0	0.00	0.00	00.00	00.0	00:00	0.00	0.00
6800 Cousart Bayou	0.09	0.00	0.00	0,25	2,152.33	0.00	0.00	0.00	0,00	0.00	(2.80)	(2,149.62)	0.25
6801 Drainage District #4	0.00	0.00	0.00	0.01	61.25	0.00	0.00	0.00	0.00	0.00	(0.08)	(61.17)	0.01
6802 Drainage District #7	2.88	0.00	0.00	0.03	247.86	0.00	0.00	0.00	0.00	0.00	(0.32)	(250.42)	0.03
6803 Farrelly Lake Levee Dst	0.00	0.00	0.00	0.16	1,323.58	0.00	00'0	00:00	0,00	00'0	(1.72)	(1,321.86)	0.16
6804 Five Forks Drainage Dst	0.00	00:0	00:00	0.02	203.45	0.00	0.00	00.0	0.00	00:00	(0.25)	(203.20)	0.02
6805 Flat Bayou Drainage Dst	0.00	0.00	0.00	0.15	1,311.34	0.00	00'0	00.00	0.00	00'0	(1.70)	(1,309.64)	0.15
6806 Frenchtown-Auburn Levee	0.14	0.00	0.00	0.16	1,335.38	0.00	0.00	00.00	00'0	0.00	(1.74)	(1,333.78)	0.16
6807 Grady-Gould Watershed	0.05	0.00	00'0	0.01	86.36	0.00	0.00	00.00	0.00	0.00	(0.11)	(86.30)	0.01
6808 Harding Drainage Imp Dst	0.12	0.00	0.00	0.36	3,054.53	0.00	0.00	0.00	00.00	00.00	(3.97)	(3,050.68)	0.36
6810 Levee District #3	4.79	00'0	00.0	0.08	680.52	0.00	0.00	0.00	00:0	0.00	(0.88)	(684.43)	0.08
6811 New Gascony Levee Dst	6.02	00'0	00.0	0.11	939.75	00'0	0.00	00'0	0.00	00.0	(1.22)	(944.55)	0.11
6812 Pinewood Sewer Imp Dst	0.28	00'0	00'0	0.79	6,688.17	0.00	00.00	0.00	0.00	0.00	(8.36)	(6'680'03)	0.79
6813 Plum Bayou Levee Dst	0.06	0.00	0.00	1.18	10,024.47	0.00	0.00	00'0	0.00	00'0	(13.03)	(10,011.50)	1.18
6814 Plum Bayou Irrigation Dst	0.00	00:00	0.00	0.16	1,322.37	0.00	0.00	00.00	0.00	0.00	(1.72)	(1,320.65)	0.16
6815 Salt Bayou Drainage Dst	3.08	00'0	0.00	0.38	3,195.34	0.00	00'0	00'0	00:00	0.00	(4.15)	(3,194.27)	0.38
6817 Sub Dst 1 - Bradley Slough	1,51	00'0	0.00	0.09	734.18	0.00	00'0	0.00	00'0	00'0	(0.95)	(734.74)	0.09
6818 Suburbia Sewer Imp #11	9,676.75	0.00	0.00	4.93	2,015.33	0.00	0.00	0.00	0.00	00'0	(2.63)	00.00	11,694.38
6819 Timber Tax	0.16	00'0	0.00	0.55	4,646.32	0.00	0.00	0.00	0.00	00'0	(6.04)	(4,640.44)	0.55
6820 Waterloo Drainage Dst	0.02	0.00	0.00	0.14	1,149.22	0.00	0.00	0.00	0.00	0.00	(1.49)	(1,147.75)	0.14
6821 Bayou Meto Water Mgmt Imp Dist	Dist 0.01	0.00	0.00	1.07	9,123.64	0.00	0.00	0.00	0.00	0.00	(11.86)	(9,111.79)	1.07
6822 Country Estates POI Dist	0.00	0.00	0.00	00:00	00.0	0.00	0.00	0.00	00:0	0.00	0.00	00'0	0.00
6823 Sewer Improvement Dst #39	0.00	0.00	0.00	0.00	0.00	0.00	00'0	0.00	0.00	0.00	0.00	0.00	0.00
6824 Village At Redfield Project	0.28	0.00	00.00	1.11	9,454.64	0.00	0.00	0.00	0.00	0.00	(12.29)	(9,442.63)	1.
6825 Long Lake Drn Dst	0.00	0.00	0.00	0.00	0.00	0,00	0.00	00'0	0.00	0.00	0.00	0.00	0.00
6826 Linwood Moscow FD Residential	utial 0.00	0.00	0.00	0.00	546.00	0.00	0.00	0.00	0.00	0.00	(0.71)	(545.29)	00.00

General Ledger Balances by Fund -- Month 6 (FY2021)

Parameters: Date Range: 6/1/2021-6/30/2021	6/1/2021-6/30/2021	Selected Funds: 149	149	✓ Summary	^								
Fund - Revenue Code	Beginning	Cash	Void	Transfer T	Tax Transfer	Com	Void			fax Transfer	Сош	Other	Ending
	Balance	Receipts	Checks	드	드	Earned	Receipts Warrants Paid Transfer Out	Paid Tr	ansfer Out	ont	Charged	Checks	Balance
6827 Linwood Moscow FD Commercial	rcial 0.00	0.00	0.00	0.00	270.00	0.00	0.00	0.00	0.00	0.00	(0.35)	(269.65)	0.00
6828 Southeast FD Residential	0.00	0.00	0.00	0.00	2,445.00	0.00	0.00	0.00	0.00	0.00	(3.18)	(2,441.82)	0.00
6829 Southeast FD Commercial	0.00	0.00	0.00	00.00	360.00	0.00	0.00	00'0	00'0	00'0	(0.47)	(359.53)	0.00
6830 Tucker Lake Levee Drainage Dist	Dist 0.00	0.00	0.00	00.00	779.40	0.00	0.00	00.0	00:00	0.00	(1.01)	(778.39)	00'0
		\$15,806,724.67	5	\$1,026,329.46		\$69,625.35	(\$5,677,503.80)	13.80)	(\$1	\$15,375,223.33)	\$)	(\$5,980,508.58)	
lotals for All Funds	22,764,639.28		\$3,872.57	₹	\$16,376,223.33		(\$713.99)	(\$1	(\$1,026,329.46)	•	(\$69,625.35)		26,916,510.15



Vonysha Goodwin

Jefferson County Treasurer

TREASURER'S CERTIFICATION

I, Vonysha Goodwin, Treasurer of Jefferson County, Arkansas, do hereby certify that the following report is true and correct to the best of my knowledge and belief.

Vonish Ibodura	, Subscribed and sworn to before me
this the 3d day of At	<u>igust</u> , 2021.

JEFFERSON COUNTY TREASURER'S REPORT Financial Highlights

July, 2021

** NEW COLUMN

		1/1/2021	7/31/2021	7/31/2020	2021	2020	DIFF(-)+ AT A GLANCE
1	ALL FUNDS COMBINED						
2	BALANCE	16,568,741.33	20,128,996.23	14,580,228.54			
3	RECEIPTS	. ,	5,044,927.42	6,439,655.71	60,551,401.49	46,100,384.62	14,451,016.87
4	EXPENDITURES		11,832,441.34	9,044,500.48	56,988,739.72	42,323,113.55	14,665,626.17
5							
6							
	BALANCE	3,498,583.94	3,236,375.89	1,811,449.71			
8		10,517,712.00	10,517,712.00	9,613,112.00			
9 10	RECEIPTS	9,140,367.35	9,196,807.59 1,518,512.31	8,642,569.23 1,342,536.01	5,576,172.55	4,413,194.87	1,162,977.68
	EXPENDITURES		799,701.90	593,714.45	5,874,063.87	5,177,199.05	696,864.82
	AVAILABLE FOR APPROPRIATION	٧	329,817.14	86,585.82	2,0, 1,000.0.	0,277,223.00	000,000,000
13			ŕ	·			
14	CO. ROAD FUND-2000						
15	BALANCE	2,246,693.85	1,900,935.26	1,376,544.56			
	REVENUE PROJECTIONS	6,307,100.00	6,307,100.00	5,266,800.00			
	APPROPRIATION	5,228,426.93	5,557,986.71	4,497,366.61			,
	RECEIPTS EXPENDITURES		452,809.30	435,007.06	2,787,468.97	2,446,700.24	340,768.73
	AVAILABLE FOR APPROPRIATION	v	607,956.65 118,403.29	364,408.25 242,753.39	3,133,227.56	2,384,037.35	749,190.21
21		•	110,403.25	242,733.33			
22	CO. ADULT JAIL FUND-1813						
23	BALANCE	13,418.93	8.43	27.75			
24	REVENUE PROJECTIONS	5,000,000.00	5,000,000.00	3,547,050.00			
25	APPROPRIATION	4,135,856.97	4,240,097.36	3,192,345.00			
	RECEIPTS		273,131.30	211,717.77	1,674,629.79	1,694,079.23	(19,449.44)
	EXPENDITURES		273,164.10	234,648.10	1,688,040.29	1,731,671.19	(43,630.90)
28 29	AVAILABLE FOR APPROPRIATION	V	259,902.64	0.00			
30	DISTRICT COURT FUND-181	q					
	BALANCE	4.46	0.84	1.65			
	REVENUE PROJECTIONS	585,000.00	585,000.00	585,000.00			
	APPROPRIATION	520,734.70	534,113.84	501,566.33			
34	RECEIPTS		28,266.82	28,696.50	280,803.87	275,646.22	5,157.65
35	EXPENDITURES		28,267.16	28,831.00	280,807.49	275,780.21	5,027.28
	AVAILABLE FOR APPROPRIATION	1	0.00	24,933.67			
37 38							
39	JUVENILE JUSTICE FUND-18	us					
	BALANCE	28.613.66	4.73	9.69			
	REVENUE PROJECTIONS	1,224,267.00	1,224,267.00	1,240,742.00			
	APPROPRIATION	1,604,961.85	2,560,197.90	1,116,667.80			
43	RECEIPTS		99,978.10	99,647.55	663,932.40	760,841.89	(96,909.49)
44	EXPENDITURES		99,976.69	106,909.84	692,541.33	778,052.12	(85,510.79)
	AVAILABLE FOR APPROPRIATION	1	0.00	0.00			
46	DETENTION FACILITIES NA S	O CUMD 2017					
	DETENTION FACILITIES M &	- · · · · · · · · · · · · · · · · · · ·	2 200 626 07	3 473 445 40			
	BALANCE REVENUE PROJECTIONS	2,720,836.80 4,633,000.00	3,389,636.87 4,633,000.00	2,473,445.48 2,633,000.00			
	APPROPRIATION	4,135,856.97	4,135,856.97	2,302,200.00			
	RECEIPTS	,,,,,,,,,,,,,,,,,,,,,,,,,,,,,,,,,,,,,,,	237,461.53	271,491.06	1,469,110.31	1,550,077.50	(80,967.19)
52	EXPENDITURES		253,750.27	103,877.36	972,608.68	887,922.20	84,686.48
53	AVAILABLE FOR APPROPRIATION	i	33,843.03	0.00			
54							
	PUBLIC SAFETY SALES TAX F						
	BALANCE	995,787.88	1,119,077.59	631,912.44			
	REVENUE PROJECTIONS	2,930,500.00	2,930,500.00	2,680,500.00			
	APPROPRIATION RECEIPTS	2,458,133.94	2,566,362.82 243,024.40	2,483,578.97 277,540.36	1,719,780.46	1,583,889.93	135,890.53
	EXPENDITURES		293,055.27	244,269.73	1,405,263.05	1,417,896.27	(11,633.22)
	AVAILABLE FOR APPROPRIATION	1	71,087.18	2,054.48	,,-22	, ,	(=-, - -
62							
63	INTEREST EARNED-6011		7,567.59	10,790.83	56,563.57	75,984.99	(19,421.42)

Bank Ledger

Jefferson County Treasurer

Bank Name	Account Num	Last Transaction Date	Balance (7/31/2021)
5001 - Simmons Bank	5001	8/2/2021	5,923,343.51
5003 - Relyance Bank @ .8%	5003	7/30/2021	9,303,417.87
5005 - SFNB Federal Grants Ac	5005	8/2/2021	1,952,234.85
5021 - SFNB Check/Warrant Ac	5021	8/2/2021	0.00
5067 - SFNB T-Note; 7/26/24 @	5067		0.00
5075 - SFNB T-Note; 2/26/2021	5075		0.00
5076 - SFNB T-Note; 3/30/21@	5076		0.00
5077 - SFNB T-Note; 3/30/21@	5077		0.00
5078 - SFNB T-Note; 4/28/21 @	5078		0.00
5079 - SFNB T-Note; 4/28/23 1	5079		0.00
5080 - SFNB T-Note; 9/12/2021	5080		0.00
5081 - SFNB T-Note; 9/3/2021	5081	1/1/2021	245,000.00
5082 - SFNB T-Note; 9/9/2021	5082		0.00
5083 - SFNB T-Note; 11/15/202	5083	1/1/2021	245,000.00
5084 - SFNB T-Note; 11/15/202	5084	1/1/2021	215,000.00
5085 - SFNB T-Note; 11/15/202	5085	1/1/2021	245,000.00
5086 - SFNB T-Note; 11/19/202	5086	1/1/2021	245,000.00
5087 - SFNB T-Note; 1/18/2022	5087	1/1/2021	200,000.00
5088 - SFNB T-Note; 1/18/2022	5088	1/1/2021	200,000.00
5089 - SFNB T-Note; 1/31/2022	5089	1/1/2021	200,000.00
5090 - SFNB T-Note; 1/28/2022	5090	1/1/2021	200,000.00
5091 - SFNB T-Note; 01/31/202	5091	1/1/2021	200,000.00
5092 - SFNB T-Note; 3/28/2022	5092	1/1/2021	245,000.00
5093 - SFNB T-Note; 4/21/22 @	5093	1/1/2021	10,000.00
5094 - SFNB T-Note; 5/12/22 @	5094		0.00
5095 - SFNB T-Note; 5/16/22 @	5095	3/31/2021	0.00
5096 - SFNB T-Note; 5/19/22 @	5096	1/1/2021	55,000.00
5097 - SFNB T-Note; 12/2/2020	5097	1/1/2021	245,000.00
5098 - SFNB T-Note; 3/25/2021	5098	3/31/2021	200,000.00
			Tot: \$20,128,996.23

Page 1 of 1 Printed: 8/3/2021 10:31:50 AM

Parameters: Date Range:	7/1/2021-7/31/2021	Selected Funds:	: 150	Summary Summary	<u>~</u>								
Fund - Revenue Code	Beginning	Cash	Void	Transfer 1	Transfer Tax Transfer	Cog	Void			Tax Transfer	Com	Other	Ending
	Balance	Receipts	Checks	u.	띡	Earned	Receipts W	Receipts Warrants Paid	Transfer Out	Out	Charged	Checks	Balance
1000 * County General Fund	2,517,565.48	685,084.08	450.00	482,911.48	351,243.30	00.0	(726.55)	(714,204.72)	(70,095.90)	00.0	(15,851.28)	00:00	3,236,375.89
1005 **Coronavirus Relief Fund	358,094.95	0.00	0.00	0,00	0.00	0.00	0.00	(22,027.74)	0.00	00'0	0.00	0.00	336,067.21
1006 "Coronavirus Relief Cares ACT	T. 0.00	0.00	0.00	0.00	0.00	0.00	0.00	0.00	0.00	00'0	0,00	0.00	00.0
1801 Mtg Revenue Bond	13,615.44	00.00	0.00	0.00	0.00	0.00	0.00	0.00	0.00	00'0	0,00	0.00	13,615.44
1802 County Casino Revenue	0.00	155,732.48	0.00	0.00	00.00	0.00	0.00	00.0	(152,617.83)	00'0	(3,114.65)	0.00	00.00
1803 * Juvenile Justice Center	3,32	37,294.27	0.00	62,683.83	00:0	0.00	0.00	(99,318.01)	0.00	00'0	(658.68)	0.00	4.73
1804 * Solid Waste Contract Fund	0.00	0.00	0.00	114,118.19	00.00	0.00	0.00	(114,118.19)	0.00	00'0	0.00	0.00	00:00
1805 * Sales Tax/Public Safety Fund	1,169,108.46	242,530.84	0.00	493.56	00.00	0.00	0.00	(197,249.82)	(90,944.96)	0.00	(4,860.49)	0.00	1,119,077.59
1806 * Jeff Co Adult Jail Medical Fund	nd 49,785.87	00:00	0.00	22.34	00:00	0.00	0.00	00.0	0.00	0.00	(0.45)	00.0	49,807.76
1807 RMC - District Court	0.00	23,049.14	5,4-7.58	00'0	00'0	0.00	0.00	00.00	0.00	00:00	0.00	(28,466.72)	0.00
1808 * Environmental Enforcement Officer	Officer 22,395.96	4,922.20	0.00	9.13	00'0	0,00	0.00	(6,186.36)	0.00	0.00	(98.62)	0.00	21,042.31
1809 * FINS & Truancy Fund	60,662.12	35,423.54	0.00	2,492.34	00.0	0.00	0.00	(28,366.28)	0.00	00'0	(0.67)	0.00	70,211.05
1810 * Jury Fees Fund	1,610.30	00:00	0.00	0.72	00.00	0.00	0.00	(247.96)	0.00	00:00	(0.01)	0.00	1,363.05
1811 * Postage Fund	3,940.88	00.00	0.00	0.00	00.00	0,00	0.00	00:00	0.00	00'0	0.00	0.00	3,940.88
1812 * Solid Waste	101,721.35	177,756.27	0,00	51.77	00.0	0.00	0.00	(19,274.51)	(114,118.19)	00'0	(3,556.17)	00'0	142,580.52
1813 * Jeff. Co. Adult Jail Fund	41.23	24,121.66	0.00	249,009.64	00:0	0.00	0.00	(272,383.11)	0.00	0.00	(452.99)	(328.00)	8.43
1814 Jeff Co Emergency Reserve Fund	and 471,351.76	11,311.78	0.00	114,463.37	00:0	0.00	0.00	0.00	00'0	0.00	0.00	00.00	597,126.91
1815 * Jeff Co Hosp Insurance	14,098,46	3,116.73	0.00	6.41	0.00	0.00	0.00	(3,198.71)	0.00	0.00	(0.13)	00.0	14,022.76
1816 Stop-Loss Insurance	2,436.21	00:00	0.00	0,00	0.00	0.00	0.00	0.00	00.00	00.00	00.00	0.00	2,436.21
1817 * Jeff Co Workers Comp	17,611.14	0.00	0.00	7.90	0.00	0.00	0.00	0.00	0.00	00'0	(0.16)	0.00	17,618.88
1818 * Jeff Co Unemploy Insurance	465.69	00'0	0.00	0.21	0.00	0.00	0.00	00'0	0.00	00'0	00'0	0.00	465.90
1819 * District Court Fund	1.18	00'0	0.00	28,266.82	0.00	0.00	0.00	(28,267.14)	0.00	00'0	(0.02)	0.00	0.84
1900 ** Tri-Co Drug Task Force Grant Fund	nt Fund 62,062.51	3,809.68	0.00	0.00	0.00	0.00	00:00	(3,809.68)	0.00	00'0	0.00	00.00	62,062.51
1901 ** Fins & Truancy Grant Fund	99,730.33	00:00	0.00	0.00	0.00	0.00	00'0	(2,097.12)	0.00	00'0	0.00	00.00	97,633.21
1910 **Tri-Co Drug Task Force Seized Assets	ed Assets 112,104,25	00'0	0.00	0.00	0.00	0.00	00:00	0.00	00'0	00.0	0.00	00.00	112,104.25
2000 * County Road	2,056,082.61	295,454.76	281.50	944.75	156,409,79	0.00	0.00	(600,002.11)	00:00	0.00	(8,236.04)	00'0	1,900,935.26
2003 County Wholesale Fuel Tax	352,491.25	20,699.08	0.00	0.00	00'0	0.00	0.00	0.00	00:00	0.00	(413.98)	0.00	372,776.35
3000 * Co. Treasurers Automation Fund	und 104,499.47	0.00	0.00	7,011.54	0.00	0.00	0.00	(1,138.48)	0.00	0.00	(0.98)	0.00	110,371.55
3001 *Collectors Auto Fund	244,451.95	0.00	0.00	108.67	00'0	0.00	0.00	(5,952.87)	0.00	0.00	(2.17)	0.00	238,605.58

Jefferson County Treasurer

Page 1 of 6

Parameters: Date Range: 7/1/202	7/1/2021-7/31/2021	Selected Funds:	150	✓ Summary	>								
Fund - Revenue Code	Beginning	Cash	pio/	Transfer Tax Transfer	ax Transfer	Com	Void			Tax Transfer	Com	Other	Ending
	Balance	Receipts	Checks	<u>=</u>	드	Earned	Receipts W	Receipts Warrants Paid	Transfer Out	Out	Charged	Checks	Balance
3002 * Circuit Court Automation Fund	37,148.54	902.58	0.00	16.95	0.00	0.00	0.00	0.00	0.00	0.00	(18.39)	0.00	38,049.69
3004 Assessor's Amendment 79 Fund	73,845,32	00'0	00.00	33.13	0.00	0.00	00.0	0.00	0.00	0.00	(0.66)	0.00	73,877.79
3005 County Clerks Cost Fund	21,985.83	2,238,23	0.00	10.66	0.00	0.00	0.00	0.00	0.00	0.00	(44.97)	0.00	24,189.75
3006 *Recorders Cost Fund	304,765.56	32,589.50	0.00	146.81	00'0	0.00	00.00	(8,082.41)	00.00	00.00	(654.73)	0.00	328,764.73
3008 * Co Library	1,193,975,32	00:00	0.00	557.70	62,009.01	0.00	0.00	0.00	0.00	0.00	(1,251.34)	00'0	1,255,290.69
3012 Child Support Cost Fund	5,859.80	79.00	0.00	0.00	0.00	0.00	0.00	0.00	0.00	0.00	(1.58)	00'0	5,937.22
3017 Detention Facilities M & O Fund	3,405,925.61	235,958.08	0.00	1,503.45	0.00	0.00	0.00	0.00	(249,001.04)	0.00	(4,749.23)	0.00	3,389,636.87
3019 * Boating Sfty & Enforcement	9'083.69	2,497.25	0.00	4.70	0.00	0.00	00'0	(909.85)	0.00	0.00	(0.09)	0.00	10,675.70
3020 * Emergency 9-1-1 Fund	0.35	17,905.96	0.00	0.92	0.00	0.00	0.00	0.00	(17,548.19)	0.00	(358.14)	0.00	06:0
3022 * Emergency Vehicle Fund	10,313.05	1,270.62	0.00	4.86	0.00	0.00	00.00	0.00	00:00	00.00	(25.51)	0.00	11,563.02
3025 * Pros Atty Victim Witness	236,023.57	1,938.71	0.00	5,739.00	0.00	0.00	00.00	(1,416.03)	00'0	00'0	(40.92)	0.00	242,244.33
3026 *Indigent Criminal Defense Fund	237,501.48	4,369.73	0.00	572.17	0.00	0.00	0.00	(3,664.01)	00:00	00'0	(89.53)	0.00	238,689.84
3027 District Court Cost	28,466.39	1,189.82	0.00	5,647.60	0.00	0.00	0.00	00'0	0.00	00.00	(24.09)	0.00	35,279.72
3028 * Adult Drug Ct Fund	38,732,52	50.00	0.00	17.39	0.00	0.00	00.00	(304.27)	0.00	00.0	(1.35)	00.0	38,494.29
3031 Circuit Ct Juve Div/Juve Pro Fee Fund	1,543.98	3,125.00	0.00	1.08	00.0	0.00	0.00	0.00	(2,459.03)	0.00	(62.53)	00'0	2,148.50
3032 Juvenile Ct Representation	4,904.60	0.00	0.00	0.00	00'0	0.00	0.00	00'0	0.00	0.00	00:00	00.0	4,904.60
3036 *Recycling Fund	5,912.93	40,837.46	0.00	8.46	00'0	0.00	00.00	(13,057.78)	0.00	0.00	(720.71)	0.00	32,980.36
3039 Circuit Clerk Commission Fund	3,978.27	180.50	00'0	1.85	00'0	0.00	0.00	0.00	0.00	0.00	(3.65)	0.00	4,156.97
3042 Assessor's Late Assessment Fee Fund	4,657.71	0.00	0.00	00.00	378,00	0.00	00.0	0.00	0.00	00'0	(7.56)	0.00	5,028.15
3046 **American Rescue Plan Fund	6,489,889.50	000	00 0	000	0.00	0.00	00:0	00.00	(5,151,886.89)	00'0	0.00	00.00	1,338,002.61
3401 * Juvenile Justice Education	548,264.94	51,544.31	0.00	257.44	00.0	0.00	00:00	(39,404.01)	00'0	00'0	(5.15)	00.00	560,657.53
3402 * Reserve Fund-Rural Fire Protection	60,010.00	0.00	0.00	00'0	0.00	0.00	00'0	00.00	0.00	00'0	00'0	00.00	60,010.00
3403 * MECA (Metro Emer Comm Assn)	596,931,56	196,360.95	0.00	43,634.75	0.00	0.00	00.00	(138,776.46)	0.00	00.0	(2,429.33)	0.00	695,721.47
3404 9-1-1 Emergency Sys Reserve	13,928.80	00'0	0.00	6.25	0.00	0.00	0.00	00.00	0.00	0.00	(0.13)	0.00	13,934.92
3405 9-1-1 CMRS Fund	388,137.14	37,312,15	0.00	174.15	0.00	0.00	(37,312.15)	00.00	0.00	0.00	(3.48)	00.00	388,307.81
3406 * Insurance Reimbursement Fund	9,671.59	00:00	0.00	00:00	0.00	0.00	0.00	00'0	0.00	0.00	0.00	0.00	9,671.59
3409 Jail Operation Fund	62,691.28	10,527.23	0.00	201.00	0.00	0.00	0.00	0.00	0.00	0.00	(211.14)	00'0	73,208.37
3410 Judicial Enhancement	00'0	0.00	0.00	0.00	0.00	0.00	0.00	0.00	0.00	0.00	0.00	0.00	0.00
3411 * Economic Development Sales Tax	0.00	0.00	0.00	0.00	0.00	0.00	0.00	0.00	0.00	0.00	0.00	0.00	0.00

Parameters: Date Range: 7/1/2021-7/31/2021		Selected Funds:	s: 15C	Summary	>-								
Fund - Revenue Code	Beginning Balance	Cash	Void	Transfer 7	Tax Transfer	Com	Void Receipte M	Void Receipts Marrants Daid	Topogram	Tax Transfer	Charged	Other	Ending
3412 1st Div Crt Ct Jury Assess Fee	0.00	0.00	0.00	0.00	0,00	0.00	0.00	0.00	0.00	0.00	0.00	0.00	0.00
3414 Waste Tire Folly Closure Cost Fund	3,740.00	00:00	0.00	0.00	0.00	0.00	0.00	0.00	0.00	00'0	0.00	0.00	3,740.00
3501 * Courthouse Sec Fund	16.70	0.00	0.00	0.01	0.00	00'0	0.00	0.00	0.00	0.00	0.00	0.00	16.71
3502 * Victims Of Crime Fund	23,848.52	17,877.79	0.00	0.00	00.00	00:00	0.00	(18,874.42)	0.00	00'0	0.00	00'0	22,851.89
3505 ** JC Drug Ct Accountability Grnt Fund	6,364.38	0.00	0.00	0.00	00'0	0.00	0.00	00'0	0.00	00.00	0.00	00'0	6,364.38
3506 **Fire Prevention & Safety Fund	0.68	0.00	0.00	0.00	0.00	0.00	0.00	00'0	0.00	0.00	0.00	00.00	0.68
3507 *Treasury Equitable Sharing Grant Program	0.00	0.00	0.00	0.00	00'0	0.00	0.00	00:00	0.00	00'0	0.00	00'0	0.00
3508 * Organized Crime Enf (Old LLEBG)	95,470.05	1,793.59	0.00	0.00	0,00	0.00	0.00	0.00	00:0	00'0	0.00	00'0	97,263.64
3509 *Justice Equitable Sharing Program Grant	18,208.41	0.00	0.00	0.00	0.00	0.00	0.00	00'0	00'0	00'0	0.00	00'0	18,208.41
3510 * Recycling Res Recovery Grant Fund	155,468.97	0.00	0.00	0.00	0.00	0.00	0.00	(10,747.19)	00'0	0.00	0.00	0.00	144,721.78
3512 *E-Waste Grant Fund	0.00	0.00	00:00	00'0	0.00	00.00	0.00	00'0	00.00	0.00	0.00	0.00	00.00
3513 **Opioid Program Category 2	0.00	0.00	0.00	33,762.05	0.00	00:0	0.00	(33,762.05)	0.00	0.00	0.00	0.00	00.00
3514 **Opiod Program Category 4	0.00	0.00	0.00	3,488.39	0.00	0.00	00'0	(3,488.39)	0.00	0.00	0.00	0.00	0.00
3515 **Hazard Mitigation Grant Program	00.0	0.00	0.00	35.96	0.00	0.00	0.00	(35.96)	0.00	0.00	0.00	0.00	00'0
3516 "Flood Mitigation Assistance Grant	00.0	0.00	0.00	00'0	0.00	00.00	00'0	0.00	0.00	0.00	0.00	00.0	00.00
3517 **Flood Mitigation Buy-Out Grant	00:0	0.00	0.00	35.96	0.00	00'0	0.00	(35.96)	0.00	0.00	0.00	0.00	0.00
3518 *Coronavirus Relief Fund Grant	00.0	0.00	0.00	0.00	0.00	0.00	0.00	00'0	0.00	0.00	00'0	0.00	00:00
3519 *Coronavirus Emergency Supp Funding (C	0.00	0.00	0.00	0.00	0.00	00'0	0.00	0.00	0.00	0.00	00.0	0.00	0.00
3520 * Tucker Community Grant Fund	2,917.00	0.00	0.00	0.00	0.00	0.00	0.00	00'0	0.00	0.00	00.00	0.00	2,917.00
4800 * Jeff Co Construction	38,329.92	0.00	0.00	17.20	00'0	00:00	0.00	00.0	000	000	(0 34)	0.00	38,346.78
4801 * Jeff Co Courthouse Bldg	532,61	0.00	0.00	0.24	00.0	0.00	00'0	00:0	0.00	0.00	0.00	0.00	532.85
4802 Municipal Special Projects	00'0	0.00	1,720,259.89	4,777,499.89	00:00	00:00	0.00	(6,497,799.78)	0.00	0.00	0.00	00'0	0.00
5800 Co Library - Capt Imp	(78.30)	0.00	0.00	0.00	11,296.68	0.00	0.00	0.00	0.00	0.00	(225.94)	(10,992.44)	0.00
6000 Treasurer's Commission	0.00	0.00	0.00	0.00	0.00	56,271.03	0.00	0.00	(56,271.03)	00:0	0.00	0.00	0.00
6002 10% Holdback	1,240,493.97	0.00	0.00	689.18	366,417.38	0.00	0.00	0.00	0.00	00'0	0.00	00'0	1,607,600.53
6003 Property Tax Relief Fund	0.00	0.00	0.00	0.00	00.00	0.00	0.00	0.00	0.00	00:00	0.00	0.00	0.00
6004 Delinquent Personal Tax	0.00	0.00	0.00	0.00	110,585.01	0.00	0.00	0.00	0.00	(110,585.01)	0.00	0.00	00'0
6005 Delinquent Real Estate Tax	0.00	00'0	0.00	00'0	62,174.92	0.00	0.00	0.00	0.00	(62,174.92)	0.00	0.00	0.00
6007 State Land Redemption	0.00	46,592.05	00'0	0.00	0.00	0.00	0.00	0.00	0.00	(46,592.05)	0.00	00'0	0.00

General Ledger Balances by Fund -- Month 7 (FY2021)

Fund - Revenue Code Beginning 8003 * Law Library 115,074,12 6010 Jefferson Co. Admin Of Justice 0.00 6011 Interest Earned 0.00 6012 County Fire Protection Premium Tax Fund 0.00 6017 Co Sheriff's Office Fund 0.00 6407 Delinquent Lot Clearance 0.00 6408 Delinquent Lot Clearance 0.00 6409 Delinquent Utility Tax 0.00 6400 Delinquent Improvement Tax 0.00 6600 Pine Bluff - General (38.59) 6602 Pine Bluff - Library (39.59) 6602 Pine Bluff - Policemen (19.76) 6605 Pine Bluff - Bonds 0.00 6606 Pine Bluff - Bonds 0.00 6606 Pine Bluff - Bonds 0.00 6610 Altheimer - General 0.60 6611 Altheimer - General 0.60	Cash Receipts 5,491.40 33,099.39 7,567.59 20.28 0.00 32,777.61 923,728.40 0.00 0.00 0.00 0.00 0.00 0.00 0.00	Void Checks 2.00 2.00 2.00 2.00 2.00 2.00 2.00 2.0		Tax Transfer In 0.00 0.00 0.00 0.00 0.00 0.00 0.00 0	Com Earned 0.00 0.00 0.00 0.00 0.00	Void 0.00 0.00 0.00	Void Receipts Warrants Paid 0.00 (3,857.63)	Transfer Out	Tax Transfer Out	Charged (110.87)	Other Checks 0.00	Ending Balance 117,363.21
115,07 Justice remium Tax Fund 3,575,00 (36 (22 (37 (11) (11) (11) (12) (13)	5,491.40 33,099.39 7,567.59 20.28 0.00 0.00 0.00 0.00 0.00 0.00 0.0	200 200 200 200 200 200 200 200 200 200		0.00 0.00 0.00 0.00 0.00 0.00 5,670,514.82 7.90	0.00	0.00 0.00 0.00	(3,857.63)	ranster Out	0.00	(110.87)	Checks 0.00	117,363.21
Justice remium Tax Fund 3,575,00 e (36 (26 (27 (27 (27 (27 (27 (27 (27 (27 (27 (27	33,099,99 7,567,59 20.28 0.00 32,777,61 923,728,40 0.00 0.00 0.00 0.00 0.00	000000000000000000000000000000000000000		0.00 0.00 0.00 0.00 0.00 0.00 7.90	00.0	00:0))	
1,575,00 s.Tax Fund 3,575,00 s.Tax (98 (26 (26 (27 (27 (27 (27 (27 (27 (27 (27 (27 (27	7,567,59 20.28 0.00 32,777,61 923,728,40 0.00 0.00 0.00 0.00 0.00	00.0		0.00 0.00 0.00 0.00 0.00 7.90	0.00	0.00	0.00	(25,303,59)	00'0	(662.00)	(7,134,40)	000
9,575,00 (99 (29 (29 (29 (29 (29 (29 (29 (29 (29	20.28 0.00 32,777.61 923,728.40 0.00 0.00 0.00 0.00 0.00	00.0		0.00 0.00 0.00 0.670,514.82 7.90	00.00	0	0.00	(7,567.59)	00'0	0.00	0.00	0.00
3,575,00 3,575,00 (9) (2) (2) (2) (2) (2) (2) (3) (4) (4) (4) (4) (4) (4) (4) (4) (4) (4	0.00 32,777.61 923,728.40 0.00 0.00 0.00 0.00 0.00	00.0		0.00 0.00 3,670,514.82 7.90	0.00	3	0.00	0,00	(20.28)	0.00	0.00	0.00
3,575,00 Tax Tax (9) (2) (1)	32,777.61 923,728.40 0.00 0.00 0.00 0.00 0.00	0.00 0.00 0.00 0.00		0.00 3,670,514.82 7.90	0.00	0.00	00'0	0.00	0.00	0.00	0.00	0.00
3,575,00 Tax (99 (3) (1)	923,728.40 0.00 0.00 0.00 0.00 0.00	0.00		3,670,514.82	0	0.00	0.00	0.00	0.00	0.00	(32,777.61)	0.00
e xeT: (98 (33 (31 (11 (11 (11 (11 (11 (11 (11 (11	0.00	00.0	0.00	7.90	2,50	0.00	0.00	0.00	(7,514,243.22)	0.00	0.00	655,000.00
. Tax (99) (33) (31)	0.00 0.00 0.00 0.00 0.00	00.0	0		0,00	0.00	0.00	0.00	(7.90)	0.00	0.00	0.00
787. (9) (2) (5) (1) (1)	0.00	200	00'0	0.00	0.00	0.00	0.00	0.00	0.00	0.00	0.00	0.00
5 8 E E	0.00	20.5	00'0	445.75	00'0	0.00	0.00	0.00	(445.75)	0.00	0.00	0.00
5	0.00	00.0	0.00	0.00	0.00	0.00	0.00	0.00	0.00	0.00	0.00	0.00
₩ . E . E .	0.00	00.0	12.71	103,198.97	0.00	0.00	0.00	0.00	0.00	(258.03)	(102,842.38)	12.68
E	::-	00.0	3.76	29,632,72	0.00	0.00	0.00	0.00	0.00	(74.10)	(29,529.00)	3.75
£. £.	0.00	0.00	4.01	31,620.28	0.00	0.00	0.00	0.00	0.00	(79.06)	(31,509.61)	4.00
E	0.00	0.00	2.50	19,740.76	0.00	0.00	0.00	0.00	00.00	(49.36)	(19,671.65)	2.49
	0.00	9,00	2.50	19,740.76	0.00	0.00	0.00	0.00	0.00	(49.36)	(19,671.65)	2.49
	0.00	0.00	0.00	0.00	0.00	0.00	0.00	0.00	0.00	0.00	0.00	0.00
	0.00	0.00	0.00	57,221.65	0.00	0.00	0.00	0.00	0.00	(143.05)	(57,078.60)	0.00
	0.00	0.00	0.19	1,473.07	0.00	0.00	0.00	00.0	00'0	(3.68)	(1,469.99)	0.19
	00 0	00 tr	90 0	442.05	0.00	0.00	00.00	00.0	0.00	(1.10)	(441 13)	0.06
6620 Humphrey - General 0.05	0.00	0.00	0.04	342.38	0.00	0.00	0.00	0.00	0.00	(0.86)	(341.57)	0.04
6630 Redfield - General	0.00	0.00	0.44	3,381.60	0.00	0.00	0.00	0.00	0.00	(8.45)	(3,376.16)	0.44
6631 Redfield - Road 0.91	00:00	0.00	0.13	1,014.65	0.00	0.00	0.00	0.00	00:00	(2.54)	(1,013.02)	0.13
6640 Sherrill - General 0.02	0.00	0.00	0.01	105.95	0.00	0.00	0.00	0.00	0.00	(0.27)	(105.70)	0,01
6650 Wabbaseka - General 0.04	00'0	0.00	0,05	389.26	0.00	0.00	0.00	0.00	0.00	(0.97)	(388.33)	0.05
6660 White Hall - General	0.00	0.00	2.00	15,391.25	0.00	0.00	0.00	0.00	00'0	(38.49)	(15,364.80)	1.99
6661 White Hall - Road 3.61	0.00	0.00	09'0	4,618.20	0.00	0.00	0.00	0.00	00'0	(11.54)	(4,610.27)	0.60
6700 Pine Bluff SD 3	441,786.35	0.00	94.29	738,520.07	0.00	0.00	(441,786.35)	0.00	0.00	(1,846.55)	(736,907.39)	94.05
6710 Dollarway SD 2 (992.83)	204,630.76	0.00	43.23	335,791.82	0.00	0.00	(204,630.76)	0.00	0.00	(839.59)	(333,959.51)	43.12


Jefferson County Treasurer

Parameters: Date Range:	7/1/2021-7/31/2021	Selected Funds:	. 150	- Summar	. >	,							
Fund - Revenue Code	Beginning	Cash		Transfer	x Trans	Com	Void			Tax Transfer	Com	Other	Ending
6720 Altheimer Unified SD 22	Dalance 0,00	receipts 0.00	O.00	0.00	ni 0.78	Earned 0.00	Keceipts W	Receipts Warrants Paid	Transfer Out	oor c	Charged	Checks	Balance
6730 Watson Chapel SD 24	75,75	155,968.89	0:00	27.50	213,203.60	0.00	0.00	(155,968.89)	0.00	0.00	(533.09)	(212,746.33)	27.43
6740 White Hall SD 27	195.55	831,959.62	0.00	169.49	1,307,591.59	0.00	0.00	(831,959.62)	0.00	0.00	(3,269.38)	(1,304,518.18)	169.07
6750 Humphrey-DeWitt SD	7.24	18,488.21	0.00	3.66	28,165.25	0.00	0.00	(18,488.21)	0.00	0.00	(70.43)	(28,102.07)	3.65
6760 Arkansas Co SD 1	0.00	0.00	0.00	0.00	0.00	00.0	0.00	0.00	0.00	0.00	00.0	0.00	0.00
6800 Cousart Bayon	0.25	00.00	0.00	0.41	3,119.26	00'0	0.00	0.00	0.00	0.00	(4.06)	(3,115.45)	0.41
6801 Drainage District #4	0.01	00'0	0.00	0.00	0.00	00.00	0.00	0.00	0.00	0.00	00.0	00:0	0.01
6802 Drainage District #7	0.03	0.00	0.00	0.06	437.35	0.00	00'0	00.0	0.00	0.00	(0.57)	(436.81)	90.0
6803 Farrelly Lake Levee Dst	0.16	0.00	0.00	0.03	200.75	0.00	0.00	00.0	0.00	0.00	(0.26)	(200.65)	0.03
6804 Five Forks Drainage Dst	0.02	0.00	0.00	0,00	0.04	0.00	0.00	0.00	0.00	0.00	00'0	00:00	0.05
6805 Flat Bayou Drainage Dst	0.15	0.00	0.00	0.05	359.03	0.00	0.00	0.00	0.00	0.00	(0.47)	(358.71)	0.05
6806 Frenchtown-Auburn Levee	0.16	0.00	0.00	0.14	1,048.24	0.00	0.00	00.0	0.00	0.00	(1.36)	(1,047.04)	0.14
6807 Grady-Gould Watershed	0.01	0.00	00.0	0.00	2.62	0.00	0.00	0.00	0.00	0.00	0.00	0.00	2.63
6808 Harding Drainage Imp Dst	0.36	0.00	0.00	0.16	1,264.68	0.00	0.00	00'0	0.00	0.00	(1.65)	(1,263.39)	0.16
6810 Levee District #3	0.08	0.00	0.00	0.00	1.62	0.00	0.00	0.00	0.00	0.00	0.00	0.00	1.70
6811 New Gascony Levee Dst	0.11	0.00	00'0	0.01	41.90	0.00	0.00	00.00	00.0	0.00	(0.05)	(41.96)	0.01
6812 Pinewood Sewer Imp Dst	0.79	00'0	C,00	0.09	694.43	0.00	0.00	0.00	0.00	0.00	(0.87)	(694.35)	0,09
6813 Plum Bayou Levee Dst	1,18	00'0	0.00	0.96	7,409.67	0.00	0.00	0.00	0.00	0.00	(9.63)	(7,401.22)	0.96
6814 Plum Bayou Irrigation Dst	0.16	00'0	C.00	0.25	1,923.64	0.00	0.00	0.00	0.00	0.00	(2.50)	(1,921.30)	0.25
6815 Salt Bayou Drainage Dst	. 0.38	0.00	000	0 05	352 76	000	00 O	00 U	000	000	(0 46)	(352.68)	0.05
6817 Sub Dst 1 - Bradley Slough	0.09	00'0	C.00	0.00	1.02	0.00	0.00	0.00	0.00	0.00	0.00	0.00	1.11
6818 Suburbia Sewer Imp #11	11,694,38	00'0	12,004.03	5.36	310.05	0.00	0.00	0.00	0.00	0.00	(0.41)	(12,004.03)	12,009.38
6819 Timber Tax	0.55	00'0	C.00	0.27	2,103.57	0.00	00.00	0.00	0.00	00.00	(2.73)	(2,101.39)	0.27
6820 Waterloo Drainage Dst	0.14	00'0	C.00	0.16	1,207.60	0.00	0.00	0.00	0.00	00:00	(1.57)	(1,206.17)	0.16
6821 Bayou Meto Water Mgmt Imp Dist	Dist 1.07	0.00	C.00	1.00	7,690.21	0.00	0.00	0.00	0.00	00'0	(10,00)	(7,681.28)	1.00
6822 Country Estates POI Dist	0.00	0.00	00.0	0.00	0.00	0.00	0.00	0.00	0.00	0.00	0.00	0.00	0.00
6823 Sewer Improvement Dst #39	0.00	0.00	C.00	0.00	0.00	0.00	0.00	0.00	0.00	00'0	0.00	0.00	00.00
6824 Village At Redfield Project	1.11	0.00	00.0	0.00	0.00	0.00	0.00	0.00	0.00	0.00	0.00	0.00	1.7
6825 Long Lake Drn Dst	0.00	0.00	C.00	0.00	0.00	0.00	00'0	0.00	0.00	0.00	0.00	0.00	0.00

General Ledger Balances by Fund -- Month 7 (FY2021)

Parameters: Date Range: 7/1/2021-7/31/2021	21-7/31/2021	Selected Funds: 150	: 150	✓ Summary	Σ'n							
Fund - Revenue Code	Beginning	Cash	Void	Transfer	Tax Transfer	Com	Void		Tax Transfer	Com	Other	Ending
	Balance	Receipts	Checks	드	=	Earned	Receipts Warrants Paid Transfer Out	Transfer Out	Out	Charged	Checks	Balance
6826 Linwood Moscow FD Residential	00'0	0.00	00'0	0.00	198.18	00'0	0.00 0.00	00.00	0.00	(0.26)	(197.92)	00.00
6827 Linwood Moscow FD Commercial	00'0	00'0	00'0	00.00	67.50	0.00	0.00 00.00	0.00	0.00	(0.09)	(67.41)	0.00
6828 Southeast FD Residential	00'0	00:0	0.00	0.00	688.50	0.00	0.00 0.00	0.00	0.00	(0.90)	(687.60)	0.00
6829 Southeast FD Commercial	00.00	0.00	0.00	0.00	630,00	0.00	00'0 00'0	0.00	0.00	(0.82)	(629.18)	00:00
6830 Tucker Lake Levee Drainage Dist	0.00	00'0	00'0	00'0	1,247.29	0.00	0.00 0.00	0.00	00.0	(1.62)	(1,245.67)	0.00
Totals for All Bunds		\$5,082,966.12	V	\$5,937,814.24		\$56,271.03	(\$10,544,892.84)		(\$7,734,069.13)	(\$)	(\$3,026,001.50)	
Clais lot All Fullus	26,916,510.15	£	\$1,738,453.00		\$7,734,069.13		(\$38,038.70)	(\$5,937,814,24)		(\$56,271.03)	,,	20,128,996.23

Jefferson County Treasurer



Vonysha Goodwin

Jefferson County Treasurer

TREASURER'S CERTIFICATION

I, Vonysha Goodwin, Treasurer of Jefferson County, Arkansas, do hereby certify that the following report is true and correct to the best of my knowledge and belief.

Vonupho Godew Subscribed and sworn to before me this the 13th day of October, 2021.

JEFFERSON COUNTY TREASURER'S REPORT Financial Highlights September, 2021

** NEW COLUMN

		1/1/2021	9/30/2021	9/30/2020	2021	2020	DIFF(-)+ AT A GLANCE
1	ALL FUNDS COMBINED						
	BALANCE	16,568,741.33	21,966,329.63	13,531,226.43			
	RECEIPTS		7,637,030.91	3,974,323.06	66,217,560.12	47,800,542.99	18,417,017.13
4			4,998,231.89	5,136,253.26	54,036,626.25	42,467,429.26	11,569,196.99
5							
	CO. GENERAL FUND-1000 BALANCE	3,498,583.94	2,642,856.70	1 269 420 15			
	REVENUE PROJECTIONS	10,517,712.00	10,517,712.00	1,268,430.15 9,613,112.00			
	APPROPRIATION	9,140,367.35	9,216,807.59	8,496,515.01			
	RECEIPTS	0,410,001100	486,848.18	370,493.10	4,947,267.45	3,931,100.25	1,016,167.20
11	EXPENDITURES		670,928.79	834,865.76	6,564,063.59	5,986,945.55	577,118.04
12	AVAILABLE FOR APPROPRIATIO	N	309,817.14	215,969.72			
13							
	CO. ROAD FUND-2000						
	BALANCE	2,246,693.85	1,630,804.79	1,257,412.85			
	REVENUE PROJECTIONS APPROPRIATION	6,307,100.00	6,307,100.00	5,266,800.00			
	RECEIPTS	5,228,426.93	5,533,752.03 661,553.06	4,416,934.39 287,622.75	3,305,926.87	2,583,291.50	722,635.37
	EXPENDITURES		698,308.23	437,738.76	3,803,423.75	2,710,359.13	1,093,064.62
	AVAILABLE FOR APPROPRIATIO	N	142,637.97	323,185.61	3,003,423.73	2,710,000.10	1,053,004.02
21			1,594,049.62	0.00,200.02			
22	CO. ADULT JAIL FUND-1813	1					
23	BALANCE	13,418.93	20.81	24.94			
	REVENUE PROJECTIONS	5,000,000.00	5,000,000.00	3,547,050.00			
	APPROPRIATION	4,135,856.97	4,248,097.36	3,138,185.33			
	RECEIPTS		234,141.55	220,780.79	1,913,617.58	1,966,126.47	(52,508.89)
	EXPENDITURES	•1	234,131.74	220,768.15	1,926,982.90	1,980,790.91	(53,808.01)
29	AVAILABLE FOR APPROPRIATION	IV.	251,902.64	54,159.67			
	DISTRICT COURT FUND-181	9					
	BALANCE	4.46	0.76	1.06			
	REVENUE PROJECTIONS	585,000.00	585,000.00	785,000.00			
	APPROPRIATION	520,734.70	534,113.84	671,067.07			
34	RECEIPTS		31,757.80	37,572.17	312,650.81	321,106.94	(8,456.13)
35	EXPENDITURES		31,727.75	37,570.90	312,624.12	321,105.75	(8,481.63)
	AVAILABLE FOR APPROPRIATION	V	0.00	<i>35,432.93</i>			
37							
38	UNENHE HICTICE EUND 10	กว					
39	JUVENILE JUSTICE FUND-18 BALANCE		62.060.24	12.22			
	REVENUE PROJECTIONS	28,613.66 1,224,267.00	63,060.34 1,224,267.00	12.32 1,194,500.00			
	APPROPRIATION	1,604,961.85	2,560,197.90	1,075,002.03			
	RECEIPTS	2,00 1,202.00	169,542.99	122,198.82	903,040.28	870,626.48	32,413.80
44	EXPENDITURES		106,487.38	122,189.11	805,539.40	880,571.79	(75,032.39)
45	AVAILABLE FOR APPROPRIATION	٧	0.00	47.97			
46							
	DETENTION FACILITIES M &						
	BALANCE	2,720,836.80	3,580,703.16	2,643,432.81			
	REVENUE PROJECTIONS	4,633,000.00	4,633,000.00	2,633,000.00			
	APPROPRIATION RECEIPTS	4,135,856.97	4,135,856.97 237,740.33	2,302,200.00 230,923.34	1,709,524.14	1,781,621.54	(72,097.40)
	EXPENDITURES		160,211.85	139,329.10	1,005,667.48	1,117,092.61	(111,425.13)
	AVAILABLE FOR APPROPRIATION	٧	33,843.03	0.00	2,000,007,70	_,_,,,,,,,,,,	(111,720.13)
54							
55	PUBLIC SAFETY SALES TAX F	UND-1805					
56	BALANCE	995,787.88	1,187,765.43	674,805.20			
57	REVENUE PROJECTIONS	2,930,500.00	2,930,500.00	2,800,000.00			
	APPROPRIATION	2,458,133.94	2,566,362.82	2,675,178.97			
	RECEIPTS		242,827.72	235,598.20	1,992,900.84	1,822,253.81	170,647.03
	EXPENDITURES	ı	116,495.07	247,217.71	1,434,332.07	1,646,638.02	(212,305.95)
62	AVAILABLE FOR APPROPRIATION	•	71,087.18	0.00		`	
	INTEREST EARNED-6011		9,632.09	11,045.94	64,161.99	83,678.61	(19,516.62)
			3,002.03		J 1,202103		1-0,040,041

Bank Ledger

Jefferson County Treasurer

Bank Name	Account Num	Last Transaction Date	Balance (9/30/2021)
5001 - Simmons Bank	5001	10/13/2021	9,106,638.63
5003 - Relyance Bank @ .8%	5003	9/30/2021	8,412,029.16
5005 - SFNB Federal Grants Acc	5005	10/12/2021	1,497,661.84
5021 - SFNB Check/Warrant Acc	5021	10/14/2021	0.00
5067 - SFNB T-Note; 7/26/24 @	5067		0.00
5075 - SFNB T-Note; 2/26/2021	5075		0.00
5076 - SFNB T-Note; 3/30/21@	5076		0.00
5077 - SFNB T-Note; 3/30/21@	5077		0.00
5078 - SFNB T-Note; 4/28/21 @	5078		0.00
5079 - SFNB T-Note; 4/28/23 1	5079		0.00
5080 - SFNB T-Note; 9/12/2021	5080		0.00
5081 - SFNB T-Note; 9/3/2021	5081	9/29/2021	0.00
5082 - SFNB T-Note; 9/9/2021	5082		0.00
5083 - SFNB T-Note; 11/15/2021	5083	1/1/2021	245,000.00
5084 - SFNB T-Note; 11/15/2021	5084	1/1/2021	215,000.00
5085 - SFNB T-Note; 11/15/2021	5085	1/1/2021	245,000.00
5086 - SFNB T-Note; 11/19/202	5086	1/1/2021	245,000.00
5087 - SFNB T-Note; 1/18/2022	5087	1/1/2021	200,000.00
5088 - SFNB T-Note; 1/18/2022	5088	1/1/2021	200,000.00
5089 - SFNB T-Note; 1/31/2022	5089	1/1/2021	200,000.00
5090 - SFNB T-Note; 1/28/2022	5090	1/1/2021	200,000.00
5091 - SFNB T-Note; 01/31/2022	5091	1/1/2021	200,000.00
5092 - SFNB T-Note; 3/28/2022	5092	1/1/2021	245,000.00
5093 - SFNB T-Note; 4/21/22 @	5093	1/1/2021	10,000.00
5094 - SFNB T-Note; 5/12/22 @	5094		0.00
5095 - SFNB T-Note; 5/16/22 @	5095	3/31/2021	0.00
5096 - SFNB T-Note; 5/19/22 @	5096	1/1/2021	55,000.00
5097 - SFNB T-Note; 12/2/2020	5097	1/1/2021	245,000.00
5098 - SFNB T-Note; 3/25/2021	5098	3/31/2021	200,000.00
5099 - SFNB T-Note; 9/20/21 @	5099	9/29/2021	245,000.00
			Tot: \$21,966,329.63

Page 1 of 1 Printed: 10/13/2021 2:32:40 PM

		•				•							
Parameters: Date Range: 9/1/202	9/1/2021-9/30/2021	Selected Funds:	150	✓ Summany	~								
Fund - Revenue Code	Beginning	Cash	Void	Transfer 1	Tax Transfer	Com	Void			Tax Transfer	Com	Other	Ending
	Вајапсе	Receipts	Checks	드	드	Earned	Receipts V	Receipts Warrants Paid	Transfer Out	Ont	Charged	Checks	Balance
1000 * County General Fund	2,826,937.31	178,987.75	1,270.04	150,452.58	158,113.87	00.0	(706.12)	(596,049.73)	(71,479.08)	0.00	(4,670.02)	0.00	2,642,856.70
1005 **Coronavirus Relief Fund	183,783.72	0.00	0.00	0.00	0.00	0.00	0.00	(460.00)	0.00	0.00	0.00	00.0	183,323.72
1006 **Coronavirus Relief Cares ACT	0.00	00'0	0.00	00'0	0.00	0.00	0.00	00'0	0.00	0.00	00.0	00.0	00.00
1801 Mtg Revenue Bond	13,615.44	0.00	0.00	0.00	0.00	0.00	0.00	00'0	0.00	0.00	00.0	00.00	13,615.44
1802 County Casino Revenue	0.00	148,519,44	0.00	00.00	0.00	0.00	00'0	00.0	(145,549.05)	00.0	(2,970.39)	00.00	00:0
1803 * Juvenile Justice Center	63,060.34	0.00	0.00	11,660.00	0.00	0.00	0.00	(74,700.75)	00'0	00.0	(0:39)	0.00	19.20
1864 * Solid Waste Contract Fund	0.00	00:0	0.00	112,608,35	00'0	0.00	0.00	(112,606.35)	00'0	00.0	0.00	0.00	0.00
1805 * Sales Tax/Public Safety Fund	1,187,765.43	242,115.08	9.60	712.64	00'0	00'0	0.00	(103,840.03)	(46,373.39)	0.00	(4,856.55)	0.00	1,275,532.78
1806 * Jeff Co Adult Jail Medical Fund	49,824.40	00'0	0.00	31.10	0.00	00'0	0.00	0.00	0.00	00.0	(0.62)	00'0	49,854.88
1807 RMC - District Court	0.00	13,937.42	0.00	0.00	0.00	00.0	0.00	0.00	0.00	0.00	00'0	(13,937.42)	0.00
1808 * Environmental Enforcement Officer	15,870.96	100.00	35.75	8.00	0.00	0.00	0.00	(6,593.28)	0.00	0.00	(0.16)	00'0	9,421.27
1809 * FINS & Truancy Fund	59,169.68	10,009.46	54.67	29.87	0.00	0.00	0.00	(26,182.78)	0.00	0.00	(0:00)	00.0	43,080,30
1810 * Jury Fees Fund	772.48	00'0	100.00	22,227.66	0.00	00:00	0.00	(23,025.00)	00'0	0.00	00'0	00'0	75.14
1811 * Postage Fund	3,940.88	00:0	0.00	00.00	00'0	0.00	0.00	0.00	00'0	00.0	00'0	00.0	3,940.88
1812 * Solid Waste	140,933.97	134,982.88	0.00	94.21	0.00	0.00	0.00	(19,463.62)	(112,606.35)	00.00	(2,701.54)	0.00	141,239.55
1813 * Jeff. Co. Adult Jail Fund	. 11.00	78,663.27	205.37	155,478.28	0.00	0.00	0.00	(232,703.43)	0.00	00.00	(1,573.68)	(60.00)	20.81
1814 Jeff Co Emergency Reserve Fund	683,094.25	3,298.95	0.00	109,161.79	00'0	00'0	0.00	0.00	(405,860.00)	00.0	00.0	0.00	389,694.99
1815 * Jeff Co Hosp Insurance	14,002.04	3,171.15	0.00	8.59	0.00	0.00	0.00	(3,009.25)	0.00	0.00	(0.17)	0.00	14,172.36
1816 Stop-Loss Insurance	2,436.21	0.00	0.00	0.00	0.00	0.00	0.00	0.00	0.00	0.00	0.00	0.00	2,436.21
1817 * Jeff Co Workers Comp	17,624.77	0.00	0.00	11.00	0.00	0.00	0.00	0.00	0.00	0.00	(0.22)	0.00	17,635.55
1818 * Jeff Co Unemploy Insurance	466.06	0.00	0.00	0.29	0.00	0.00	0.00	0.00	0.00	0.00	(0.01)	0.00	466.34
1819 * District Court Fund	0.76	0.00	0.00	31,757.80	00.00	0.00	00'0	(31,727.12)	0.00	0.00	(0.63)	0.00	30.81
1900 ** Tri-Co Drug Task Force Grant Fund	62,465.60	3,809.68	0.00	0.00	00:00	0.00	0.00	(4,455.79)	00'0	0.00	00:0	0.00	61,819.49
1901 ** Fins & Truancy Grant Fund	73,783.50	00'0	0.00	00.0	0.00	00'0	0.00	(17,829.13)	00'0	0.00	00.0	0.00	55,954.37
1910 **Tri-Co Drug Task Force Seized Assets	110,574.83	0.00	00.00	00'0	00'0	0.00	0.00	0.00	0.00	00'0	00.0	0.00	110,574.83
2000 * County Road	1,630,804.79	249,837.52	00'0	357,550,23	54,165.31	00'0	0.00	(692,544.41)	0.00	00'0	(5,763.82)	00'0	1,594,049.62
2003 County Wholesale Fuel Tax	391,942.16	20,672.76	0.00	0.00	00'0	0.00	0.00	0.00	0.00	0.00	(413.46)	0.00	412,201.46
3000 * Co. Treasurers Automation Fund	115,512.53	0.00	0.00	3,563,64	00:00	0.00	0.00	(305,15)	00'0	0.00	(1.44)	0.00	118,769,58
3001 *Collectors Auto Fund	232,774.65	0.00	0.00	143.74	0.00	0.00	0.00	(6,251.68)	0.00	00'0	(2.87)	00.00	226,663,84

General Ledger Balances by Fund -- Month 9 (FY2021)

1				ĺ		•							
Parameters: Date Kange: 9/1/2021-9/30/2021	9/30/2021	Selected Funds: 150	150	✓ Summary									
Fund - Revenue Code	Beginning Balance	Cash Receipts	Void Checks	Transfer Tax Transfer	c Transfer In	Com	Void Receipts W	Void Receipts Warrants Paid	Transfer Out	Tax Transfer Out	Com	Other	Ending Balance
3002 * Circuit Court Automation Fund	38,926,44	314.96	0.00	24.48	00'0	0.00	0.00	00'0	0.00	0.00	(6.79)	00'0	39,259.09
3004 Assessor's Amendment 79 Fund	71,833.31	00.00	0.00	44,83	0.00	0.00	00'0	0.00	0.00	0.00	(06.0)	0.00	71,877.24
3005 County Clerks Cost Fund	26,014.43	1,530.45	00:0	17.14	0.00	0.00	0.00	0.00	0.00	0.00	(30.95)	00'0	27,531.07
3006 "Recorders Cost Fund	355,869.81	32,634.00	0.00	239.12	00'0	0.00	0.00	(8,036,89)	(9,704.24)	0.00	(657.46)	00'0	370,344.34
3008 * Co Library	1,265,845.56	00.00	0.00	704.12	17,494.84	0.00	00.0	(187,759.76)	00.00	0.00	(363.97)	00'0	1,095,920.79
3012 Child Support Cost Fund	6,044.04	27.00	0.00	0.00	0.00	0.00	0.00	00'0	0.00	0.00	(0.54)	00'0	6,070,50
3017 Detention Facilities M & O Fund	3,503,174.68	235,553,58	0.00	2,186.75	0.00	0.00	0.00	0.00	(155,457.05)	0.00	(4,754.80)	00'0	3,580,703.16
3019 * Boating Sffy & Enforcement	10,679.27	00'0	00'0	6.67	0.00	0.00	0.00	0.00	0.00	0.00	(0.13)	00'0	10,685.81
3020 * Emergency 9-1-1 Fund	0.22	14,067.83	0.00	1.38	0,00	0.00	0.00	0.00	(13,786.69)	0.00	(281.39)	00.0	1.35
3022 * Еmergency Vehicle Fund	12,726.17	605,00	0.00	8.15	0.00	0.00	0.00	0.00	00:00	0.00	(12.26)	00.0	13,327.06
3025 * Pros Atty Victim Witness	247,908.59	1,938.71	0.00	4,837.88	00.00	0.00	00.00	(2,093.59)	0.00	0.00	(41.91)	00'0	252,549.68
3026 "Indigent Criminal Defense Fund	241,786,79	4,369.73	0.00	538.56	0.00	0.00	0.00	(2,090.48)	00:0	0.00	(90.43)	00.00	244,514.17
3027 District Court Cost	41,393.31	1,189.82	00.0	4,710.57	0.00	0.00	00.00	0.00	0.00	0.00	(24.37)	00'0	47,269.33
3028 * Adult Drug Ct Fund	38,496,15	30.00	00'0	23,47	0.00	0.00	00.00	(1,607.66)	00'0	0.00	(1.07)	0.00	36,940.89
3031 Circuit Ct Juve Div/Juve Pro Fee Fund	2,247.24	510.00	0.00	1.58	00.00	0.00	00'0	0.00	0.00	0.00	(10.23)	00'0	2,748.59
3032 Juvenile Ct Representation	4,904.60	00'0	0.00	0.00	0.00	0.00	0.00	00'0	0.00	0.00	00:00	0.00	4,904.60
3036 *Recycling Fund	29,528.70	7,531.11	0.00	17.58	0.00	0.00	0.00	(16,259.03)	00.00	0.00	(150.97)	0.00	20,667,39
3039 Circuit Clerk Commission Fund	4,158.36	60.00	00'0	2.63	0.00	0.00	0.00	00'0	0.00	0.00	(1.25)	0.00	4,219.74
3042 Assessor's Late Assessment Fee Fund	5,316.27	0.00	0.00	0.00	266.50	0.00	0.00	0,00	00.00	0.00	(5.34)	0.00	5,577.43
3046 ** American Rescue Plan Fund	1,338,002.61	0.00	9,265.25	0.00	0.00	0.00	00:00	(263,860.26)	00.00	0.00	00'0	0.00	1,083,407.60
3401 * Juvenile Justice Education	570,062.46	00'0	0.00	338.97	00'0	0.00	0.00	(51,192.64)	0.00	00.0	(6.78)	00.00	519,202.01
3402 * Reserve Fund-Rural Fire Protection	60,010.00	00'0	00'0	0.00	00'0	0.00	0.00	0.00	00:00	00.00	00'0	00.00	60,010.00
3403 * MECA (Metro Emer Comm Assn)	704,475.79	75,852.00	131.70	39,898.13	0.00	0.00	00.00	(370,445.21)	0.00	0.00	(6.03)	00'0	449,906.38
3404 9-1-1 Emergency Sys Reserve	13,939.57	0.00	00'0	8.70	0.00	0,00	00:00	00'0	00.00	0.00	(0.17)	0.00	13,948.10
3405 9-1-1 CMRS Fund	351,871.62	317,886.58	0.00	264.98	00.0	0.00	0.00	0.00	00.00	0.00	(6,363.03)	0.00	663,660.15
3406 * Insurance Reimbursement Fund	9,671.59	0.00	0.00	0.00	0.00	0.00	00.00	0.00	0.00	0.00	0.00	00'0	9,671.59
3409 Jail Operation Fund	83,701,45	10,527.23	0.00	197.99	00'0	0.00	0.00	0.00	0.00	00.00	(211.66)	00'0	94,215.01
3410 Judicial Enhancement	0.00	0.00	00'0	0.00	0.00	0.00	0.00	0.00	0.00	0.00	00'0	00'0	00'0
3411 * Economic Development Sales Tax	00:00	0.00	0.00	0.00	0.00	0.00	0.00	0.00	00.00	0.00	0.00	0.00	0.00

)		•				•							
Parameters: Date Range: 9/1/2021-9/30/2021		Selected Funds: 150	150	✓ Summary									
Fund - Revenue Code	Beginning Balance	Cash	Void	Transfer Ta	Tax Transfer	Com	Void Receipte W	Void Receipts Warrants Daid	Transfer Out	Tax Transfer	Charged	Other	Ending
3412 1st Div Crt Ct Jury Assess Fee	00:00	0.00	0.00	0.00	0.00	0.00	00'B	0.00	0.00	0.00	0.00	0.00	0.00
3414 Waste Tire Folty Closure Cost Fund	3,740.00	0.00	0.00	0.00	0.00	0.00	0.00	0.00	0.00	0.00	00'0	0.00	3,740.00
3501 * Courthouse Sec Fund	16.72	0.00	0.00	0.01	0.00	0.00	0.00	00.00	0.00	0.00	00.0	0.00	16.73
3502 * Victims Of Crime Fund	24,525.87	16,330,11	00'D	00'0	0.00	0.00	00'0	(11,562.37)	0.00	00.00	00'0	0.00	29,293,61
3505 ** JC Drug Ct Accountability Grnt Fund	4,135.46	00:0	0.00	00'0	0.00	0.00	0.00	(1,555.31)	0.00	00'0	00.0	00'0	2,581.15
3506 **Fire Prevention & Safety Fund	0.68	00:0	0.00	0.00	0.00	0.00	0.00	0.00	00'0	00'0	00.0	0.00	0.68
3507 "Treasury Equitable Sharing Grant Program	m 0.00	0.00	00'0	0.00	0.00	0,00	0.00	0.00	00'0	00.00	00'0	0.00	0.00
3508 * Organized Crime Enf (Old LLEBG)	97,799.04	1,177.88	0,00	0.00	0.00	0.00	00'0	0.00	00.0	0.00	00.0	0.00	98,976,92
3509 *Justice Equitable Sharing Program Grant	16,574.69	0.00	0.00	0.00	0.00	0.00	0.00	0.00	00.0	0.00	00'0	0.00	16,574.69
3510 * Recycling Res Recovery Grant Fund	133,308.28	00'0	25.00	0.00	0.00	0.00	0.00	(10,639.03)	0.00	0.00	00.0	0.00	122,694.25
3512 *E-Waste Grant Fund	0.00	0.00	0.00	0.00	00'0	0.00	0.00	0.00	00'0	0.00	00'0	0.00	0.00
3513 **Opioid Program Category 2	00:0	468.86	00'0	14,663.20	0.00	00.00	0.00	(15,132.06)	00.0	00'0	00.00	0.00	0.00
3514 **Opiod Program Category 4	00.0	0.00	0.00	5,286.85	0.00	0.00	0.00	(5,286.85)	00'0	00'0	00.0	0.00	0.00
3515 "Hazard Mitigation Grant Program	0.00	0.00	0.00	00.00	0.00	00:0	0.00	0.00	0.00	0.00	0.00	00.00	0.00
3516 ™Flood Mitigation Assistance Grant	00'0	0.00	0.00	00.00	0.00	0.00	00'0	00.00	00:00	00'0	0.00	0.00	00.00
3517 "Flood Mitigation Buy-Out Grant	0.00	00:00	0.00	0.00	0.00	0.00	0.00	00'0	00.00	0.00	0.00	00'0	00:00
3518 *Coronavirus Relief Fund Grant	00'0	0.00	0.00	00.0	0.00	0.00	0.00	0.00	0.00	0.00	0.00	00:0	0.00
3519 *Coronavirus Emergency Supp Funding (C	00.00	0.00	00'0	0.00	0.00	0.00	0.00	0.00	0.00	0.00	0.00	0.00	0.00
3520 * Tucker Community Grant Fund	2,917.00	0.00	0.00	0.00	0.00	0.00	0.00	0.00	0.00	0.00	0.00	0.00	2,917.00
4800 * Jeff Co Construction	38,359.59	0.00	0.00	23.94	0.00	0.00	0.00	00.00	0.00	0.00	(0.48)	0.00	38,383.05
4801 * Jeff Co Courthouse Bldg	533.03	00'0	00'0	0.33	0.00	0.00	0.00	00'0	00.00	0.00	(0.01)	0.00	533.35
4802 Municipal Special Projects	0.00	0.00	0.00	0.00	0.00	0.00	0.00	00'0	00.00	0.00	00'0	00.0	0.00
5800 Co Library - Capt Imp	0.00	0.00	0.00	0.00	3,332.34	00'0	00.0	00'0	00'0	00.00	(66.65)	(3,265.69)	0.00
6000 Treasurer's Commission	0.00	0.00	0.00	00'0	0.00	40,063.67	0.00	0.00	(40,063.67)	0.00	0.00	0.00	0.00
6002 10% Holdback	1,704,254.05	0.00	0.00	1,136.26	158,572.31	00'0	0.00	00'0	0.00	0.00	00.0	0.00	1,863,962.62
6003 Property Tax Relief Fund	0.00	0.00	0.00	00:0	0.00	0.00	0.00	0.00	0.00	0.00	0.00	00'0	0.00
6004 Definquent Personal Tax	00'0	0.00	0.00	0.00	59,902.32	0.00	0.00	00'0	00'0	(59,902.32)	0.00	00.00	0.00
6005 Delinquent Real Estate Tax	0.00	0.00	0.00	00'0	40,035.54	0.00	00'0	0.00	0.00	(40,035.54)	0.00	00'0	0.00
6007 State Land Redemption	0.00	46,721.24	0.00	0.00	00'0	0.00	0.00	00'0	00.0	(46,721.24)	0.00	0.00	00'0

General Ledger Balances by Fund -- Month 9 (FY2021)

							•							
Parameters: Date Range:	Date Range: 9/1/2021-9/30/2021		Selected Funds:	150	✓ Summary	٠								
Fund - Revenue Code	Begi	Beginning Balance	Cash	Void	Transfer 1	Transfer Tax Transfer	Com	Void Receipte W	Void Pereinfe Warrants Daid	Transfer Out	Tax Transfer	Charred	Other	Ending
6009 * Law Library	122,	122,146.42	5,491.40	0.00	669.31	0.00	0.00	0.00	(6,462.90)	0.00	0.00	(111.34)	0.00	121,732,89
6010 Jefferson Co. Admin Of Justice	fice	147.00	27,671.35	0.00	0.00	00:00	0.00	0.00	0.00	(21,032.12)	0.00	(553.43)	(6,232.80)	0.00
6011 Interest Earned		00.00	9,632.09	00.0	00.00	0.00	0.00	0.00	0.00	(9,632.09)	0.00	0.00	0.00	0.00
6013 Common School - Unapportioned	ioned	00'0	0.00	0.00	0.00	00'0	0.00	0.00	0.00	0.00	00.0	0.00	0.00	0.00
6016 County Fire Protection Premium Tax Fund	nium Tax Fund	0.00	0.00	00:00	00'0	00'0	00'0	00'0	00'0	0.00	0.00	00'0	0.00	0.00
6017 Co Sheriff's Office Fund		0.00	41,960.38	00'0	00.0	00'0	0.00	0.00	00'0	00'0	0.00	00'0	(41,960.38)	00.00
6400 Advance Tax Collector	250,	250,000.00	4,997,068,06	0.00	00.00	1,591,968.86	0.00	0.00	00.00	00:0	(3,284,036.92)	0.00	0.00	3,555,000.00
6407 Delinquent Lot Clearance		0.00	0.00	00.00	0.00	13,39	00.0	0.00	0.00	0.00	(13.39)	0.00	0.00	0.00
6408 Delinquent Utility Tax		00'0	0.00	0.00	00:00	00'0	0.00	0.00	0.00	0.00	00'0	0.00	0.00	00'0
6409 Delinquent Improvement Tax	×	0.00	0.00	0.00	0.00	147.95	0.00	0.00	0.00	0.00	(147.95)	0.00	0.00	0.00
6410 Tax Protest Fund		0.00	0.00	00.00	0.00	0.00	0.00	0.00	0.00	0.00	0.00	0.00	0.00	0.00
6600 Pine Bluff - General		2.47	376.93	0.00	10.70	75,425.07	0.00	0.00	0.00	0.00	0.00	(189.55)	(75,238.96)	386.66
6601 Pine Bluff - Road		0.68	113.08	00'0	3.20	22,372.70	0.00	0.00	00'0	0.00	0.00	(56.23)	(22,317.44)	115.99
6602 Pine Bluff - Library		0.73	120.62	0.00	3.41	23,935.46	00'0	0.00	00'0	00.00	0.00	(60.15)	(23,876.35)	123.72
6603 Pine Bluff - Policemen		0.45	60.31	0.00	2.13	14,909.71	0.00	0.00	0.00	0.00	0.00	(37.44)	(14,872.88)	62.28
6604 Pine Bluff - Firemen		0.45	60.31	0.00	2.13	14,909.71	0.00	0.00	0.00	00'0	0.00	(37.44)	(14,872.88)	62.28
6605 Pine Bluff - Bonds		0.00	0.00	00'0	00.00	00'0	0.00	0.00	00'0	00.0	00'0	0.00	0.00	0.00
6606 Pine Bluff Lib - Capt Imp		0.00	0.00	00.0	0.00	43,921.63	0.00	0.00	0.00	0.00	00.00	(109.80)	(43,811.83)	0.00
6610 Altheimer - General		0.02	0.00	00:00	0.05	398.87	0.00	0.00	0.00	00.00	00'0	(1.00)	(397.89)	0.05
6611 Altheimer - Road		0.01	0.00	0.00	0.01	119.77	0.00	0.00	0.00	00.00	0.00	(0.29)	(119.49)	10.0
6620 Humphrey - General		0.01	0.00	00.00	0.03	210.12	0.00	0.00	0.00	00'0	0.00	(0.52)	(209.61)	0.03
6630 Redfield - General		0.11	0.00	00:0	0.33	2,254.10	0.00	0.00	00'0	00.00	0.00	(5.63)	(2,248.58)	0.33
6631 Redfield - Road		0.03	0.00	0.00	0.10	676.38	0.00	0.00	00'0	00'0	0.00	(1.69)	(674.72)	0.10
6640 Sherrill - General		00'0	0.00	00:00	0.05	314.33	0.00	0.00	00'0	00.00	0.00	(0.79)	(313.54)	0.05
6650 Wabbaseka - General		00'0	0.00	0.00	0.11	49.03	0.00	0.00	00'0	0.00	0.00	(0.12)	(48.91)	0.11
6660 White Hall - General		0.43	0.00	00:00	2.34	16,136.78	0.00	0.00	0.00	00.00	0.00	(40.35)	(16,096.87)	2.33
6661 White Hall - Road		0.13	0.00	0.00	0.70	4,841.58	0.00	0.00	0.00	00'0	0.00	(12.09)	(4,829.62)	0.70
6700 Pine Bluff SD 3		14.83	300,513.04	0.00	71.19	500,789.05	0.00	0.00	(299,491.37)	0.00	0.00	(1,254.69)	(499,551.92)	1,090.13
6710 Dollarway SD 2		3.79	102,770.19	00'0	24.07	166,713.58	0.00	0.00	(101,899.85)	0.00	0.00	(419.03)	(166,300.58)	892.17


General Ledger Balances by Fund -- Month 9 (FY2021)

				ĺ	•	•							
Parameters: Date Range:	9/1/2021-9/30/2021	Selected Funds:	: 150	✓ Summary	>								
Fund - Revenue Code	Beginning	Cash	Void	Transfer 1	Transfer Tax Transfer	Com	PioV.			Tax Transfer	Com	Other	Ending
6720 Altheimer Unified SD 22	0.08	veceipus 0.04	O.00	0.00	00:0	0.00	Receipts M	neceipts warrants Paid	ranster Out	Oat	Charged	(0.06)	Balance
6730 Watson Chapel SD 24	4.94	108,922.60	0.00	21.12	147,652.70	0.00	0.00	(107,982.80)	0,00	0.00	(371.53)	(147,288.51)	958,52
6740 White Hall SD 27	9.13	180,920,39	00.0	41.07	284,385.05	00'0	0.00	(180,920.39)	0,00	0.00	(711.07)	(283,683.21)	40.97
6750 Humphrey-DeWitt SD	0.21	4,624.79	00:00	1.02	7,047.09	00.0	0.00	(4,624.79)	0.00	0.00	(17.62)	(7,029.68)	1.02
6760 Arkansas Co SD 1	0.00	00'0	00'0	0.00	0.00	0.00	0.00	00.0	0.00	00'0	0.00	0.00	00'0
6800 Cousart Bayou	9.04	0.00	00.00	0.18	1,229.58	0.00	0.00	00.0	0.00	00'0	(1.60)	(1,228.02)	0.18
6801 Drainage District #4	0.01	00:00	00'0	0.00	0.00	0.00	0.00	00'0	0.00	00'0	0.00	0.00	0.01
6802 Drainage District #7	90'0	0.00	00'0	00'0	0.00	0.00	0.00	00.0	0.00	0.00	00'0	0.00	0.06
6803 Farrelly Lake Levee Dst	0.03	0.00	0.00	0,00	4.21	00'0	0.00	0.00	0.00	0.00	(0.01)	0.00	4.23
6804 Five Forks Drainage Dst	90.0	0.00	00'0	00'0	4.82	00'0	0.00	00'0	0.00	0.00	(0.01)	0.00	4.87
6805 Flat Bayou Drainage Dst	0.01	0.00	00'0	0.33	2,298.53	0.00	0.00	00'0	0.00	0.00	(2.99)	(2,295.55)	0.33
6806 Frenchtown-Auburn Levee	0.02	0.00	0.00	0.07	508.82	0.00	0.00	00'0	0.00	0.00	(0.66)	(508.18)	0.07
6807 Grady-Gould Watershed	0.01	0.00	0.00	0.04	301.14	0.00	0.00	00'0	0.00	0.00	(0.39)	(300.76)	0.04
6808 Harding Drainage Imp Dst	0.02	0.00	00'0	0.20	1,407.25	00.00	0.00	00'0	00.0	00'0	(1.83)	(1,405.44)	0.20
6810 Levee District #3	1.70	00.00	00'0	00'0	0.00	0.00	0.00	0.00	00.0	0.00	0.00	0.00	1.70
6811 New Gascony Levee Dst	0.01	0.00	00'0	0.01	71.24	0.00	0.00	0.00	0.00	0.00	(0.09)	(71.16)	0,01
6812 Pinewood Sewer Imp Dst	0,00	0.00	0.00	0.05	320.32	00.00	0.00	0.00	0.00	0.00	(0.40)	(319.92)	0,05
6813 Plum Bayou Levee Dst	0.05	0.00	00'0	0.73	5,006.07	00.0	0.00	0.00	0.00	00:00	(6.51)	(4,989.61)	0.73
6814 Plum Bayou Irrigation Dst	0.25	00.00	0.00	0.06	414.23	0.00	0.00	0.00	0.00	0.00	(0.54)	(413.94)	90.0
6815 Salt Bayou Drainage Dst	0.00	0.00	00'0	0.04	278.14	00'0	0.00	0.00	0.00	0.00	(0.36)	(277.78)	0.04
6817 Sub Dst 1 - Bradley Slough	0.01	0.00	00.00	0.04	248.02	0.00	0.00	00:00	00.00	0.00	(0.32)	(247.71)	0,04
6818 Suburbia Sewer Imp #11	9,273,02	0.00	0.00	5.93	310.05	0.00	0.00	00.00	00.00	0.00	(0.41)	0.00	9,588.59
6819 Timber Tax	0.03	00.00	00:00	0.33	2,282.01	0.00	0.00	00.00	00.00	0.00	(2.97)	(2,279.07)	0.33
6820 Waterloo Drainage Ost	0.02	0.00	00'0	0.07	505.87	0.00	0.00	00'0	00.00	0.00	(0.66)	(505.23)	0.07
6821 Bayou Meto Water Mgmt Imp Dist	Dist 0.05	0.00	2,764.05	0.40	2,767.61	00'0	0.00	00'0	00.0	0.00	(3.60)	(5,528.11)	0,40
6822 Country Estates POI Dist	0.00	0.00	00'0	0.00	00.00	0.00	0.00	00'0	0.00	0.00	0.00	00:00	0.00
6823 Sewer Improvement Dst #39	0.00	0.00	0.00	00'0	0.00	0.00	00.00	0.00	0.00	0.00	0.00	0.00	0.00
6824 Village At Redfield Project	1.11	0.00	00.00	0.04	258.31	00.00	0.00	0.00	0.00	0.00	(0.34)	(259.08)	0.04
6825 Long Lake Drn Dst	0.00	0.00	0.00	0.00	00'0	0.00	0.00	0.00	0.00	0.00	0.00	0.00	0.00

General Ledger Balances by Fund -- Month 9 (FY2021)

Parameters: Date Range:	9/1/2021-9/30/2021	Selected Funds: 150	150	✓ Summary	ary								
Fund - Revenue Code	Beginning	ng Cash	Void	Transfer	Transfer Tax Transfer	Com	Void			Tax Transfer	Com	Other	Ending
	Balance	ce Receipts	Checks	E	Ξ	Earned	Receipts Warrants Paid Transfer Out	ants Paid	Transfer Out	Out	Charged	Checks	Balance
6826 Linwood Moscow FD Residential		0.00 0.00	00:00	0.00	362,25	0.00	00'0	00:00	0.00	0.00	(0.47)	(361.78)	0.00
6827 Linwood Moscow FD Commercial		0.00 0.00	0.00	0.00	135.00	0.00	0.00	0.00	0.00	0.00	(0.18)	(134.82)	0.00
6828 Southeast FD Residential	o	0.00 0.00	0.00	0.00	478.00	0.00	0,00	0.00	00'0	0.00	(0.62)	(477.38)	0.00
6829 Southeast FD Commercial	Ó	0.00 0.00	0.00	0.00	90.00	0.00	0.00	00'0	0.00	0.00	(0.12)	(89.88)	0.00
6830 Tucker Lake Levee Drainage Dist		0.00 0.00	0,00	0.00	499,95	00'0	00'0	0.00	00'0	0.00	(0.65)	(499.30)	0.00
		\$7,637,737.03	₩.	\$1,031,543.73		\$40,063.67	9'8\$)	(\$3,600,650.78)	_	(\$3,430,857.36)	\$)	(\$1,411,442.54)	
lotals for All Funds	19,327,530.61		\$13,861.43		\$3,430,857.36		(\$706.12)	_	(\$1,031,543.73)		(\$40,063.67)		21,966,329.63

Jefferson County Treasurer



Vonysha Goodwin

Jefferson County Treasurer

TREASURER'S CERTIFICATION

I, Vonysha Goodwin, Treasurer of Jefferson County, Arkansas, do hereby certify that the following report is true and correct to the best of my knowledge and belief.

Vonepho Modern, Subscribed and sworn to before me this the 2nd day of November, 2021.

E-MAIL: jeffersontrevgoodw@sbcglobal.net

JEFFERSON COUNTY TREASURER'S REPORT Financial Highlights

October, 2021

** NEW COLUMN

		1/1/2021	10/31/2021	10/31/2020	2021	2020	DIFF(-)+ AT A GLANCE
1	ALL FUNDS COMBINED						
2	BALANCE	16,568,741.33	36,059,161.26	30,669,650.98			
3	RECEIPTS		25,658,610.45	26,668,056.41	91,876,170.57	81,086,018.91	10,790,151.66
4			11,565,778.82	9,529,631.86	65,602,405.07	59,830,475.62	5,771,929.45
5				30,669,650.98			
6	CO. GENERAL FUND-1000						
	BALANCE	3,498,583.94	2,642,856.70	1,497,679.29			
	REVENUE PROJECTIONS	10,517,712.00	10,517,712.00	9,613,112.00			
9		9,140,367.35	9,219,814.21	8,570,575.44			
	RECEIPTS		888,018.06	800,439.64	5,835,285.51	5,408,236.27	427,049.24
	EXPENDITURES	.	863,236.56	571,190.50	7,427,300.15	7,437,971.40	(10,671.25)
13	AVAILABLE FOR APPROPRIATION	V	306,810.52	956,049.29			
14		2 246 602 85	4 672 502 70	1 201 042 52			
	BALANCE REVENUE PROJECTIONS	2,246,693.85	1,673,502.79	1,381,948.63			
	APPROPRIATION	6,307,100.00 5,228,426.93	6,307,100.00	5,266,800.00			
	RECEIPT\$	3,220,420.55	5,557,986.71 546,475.41	4,416,934.39 491,275.32	3,852,402.28	3,417,841.38	434,560.90
	EXPENDITURES		467,022.24	366,739.54	4,270,445.99	4,319,105.52	(48,659.53)
20		v	118,403.29	323,185.61	4,270,445.55	4,015,105.52	(40,003,00)
21			,				
22	CO. ADULT JAIL FUND-1813						
23	BALANCE	13,418.93	11.72	7.78			
24	REVENUE PROJECTIONS	5,000,000.00	5,000,000.00	3,547,050.00			
25	APPROPRIATION	4,135,856.97	4,248,097.36	3,138,185.33			
26	RECEIPTS	,	239,492.88	385,254.89	2,153,110.46	2,993,687.40	(840,576.94)
27	EXPENDITURE\$		239,501.97	385,272.05	2,166,484.87	3,144,046.29	(977,561.42)
28	AVAILABLE FOR APPROPRIATION	<i>i</i>	251,902.64	54,159.67			
29							
30	DISTRICT COURT FUND-181	9					
31	BALANCE	4.46	4,304.21	1.03			
32	REVENUE PROJECTIONS	585,000.00	585,000.00	785,000.00			
	APPROPRIATION	520,734.70	534,113.84	671,067.07			
	RECEIPTS		41,988.64	32,024.55	354,639.45	394,697.37	(40,057.92)
	EXPENDITURES		37,715.24	32,025.85	350,339.36	549,605.21	(199,265.85)
	AVAILABLE FOR APPROPRIATION	1	0.00	35,432.93			
37 38							
	JUVENILE JUSTICE FUND-18	no					
			4 770	425 470 72			
	BALANCE REVENUE PROJECTIONS	28,613.66	4.78	125,179.73			
	APPROPRIATION	1,224,267.00 1,604.961.85	1,224,267.00 2,560,197.90	1,194,500.00			
	RECEIPTS	1,004,501.63	82,548.09	1,075,002.03 207,520.87	985,588.37	1,478,323.00	(492,734.63)
-	EXPENDITURES		82,562.51	82,353.46	888,101.91	1,303,561.99	(415,460.08)
	AVAILABLE FOR APPROPRIATION	ľ	0.00	47.97	000,101.51	1,505,501.55	(425,400.00)
46							
47	DETENTION FACILITIES M &	O FUND-3017					
48	BALANCE	2,720,836.80	3,664,304.54	2,579,599.52			
49	REVENUE PROJECTIONS	4,633,000.00	4,633,000.00	2,633,000.00			
50	APPROPRIATION	4,135,856.97	4,135,856.97	2,302,200.00			
51	RECEIPTS		259,447.60	230,369.32	1,968,971.74	2,072,610.69	(103,638.95)
52	EXPENDITURES		175,846.22	294,202.61	1,181,513.70	1,713,819.78	(532,306.08)
	AVAILABLE FOR APPROPRIATION	Ī	33,843.03	0.00			
54							
	PUBLIC SAFETY SALES TAX F						
	BALANCE	995,787.88	1,270,602.83	738,032.63			
	REVENUE PROJECTIONS	2,930,500.00	2,930,500.00	2,800,000.00			
	APPROPRIATION	2,458,133.94	2,566,362.82	2,675,178.97			
	RECEIPTS		277,876.86	239,058.07	2,270,777.70	2,142,143.67	128,634.03
	EXPENDITURES	,	282,806.81	175,830.64	1,717,138.88	2,122,431.56	(405,292.68)
62 61	AVAILABLE FOR APPROPRIATION		71,087.18	0.00			
	INTEREST EARNED-6011		B 000 11	7765 20	74.061.10	40 000 0 7	00 474 50
JJ	LILLOI LAMALD-UUII		9,899.11	7,765.28	74,061.10	48,889.87	25,171.23

Bank Ledger

Jefferson Countv Treasurer

Jefferson County Treasurer Bank Name	Account Num	Last Transaction Date	Balance (10/31/2021)
5001 - Simmons Bank	5001	10/29/2021	23,436,594.81
5003 - Relyance Bank @ .8%	5003	10/29/2021	8,413,458.05
5005 - SFNB Federal Grants Acc	5005	10/28/2021	1,259,108.40
5021 - SFNB Check/Warrant Acc	5021	11/1/2021	0.00
5067 - SFNB T-Note; 7/26/24 @	5067		0.00
5075 - SFNB T-Note; 2/26/2021	5075		0.00
5076 - SFNB T-Note; 3/30/21@	5076		0.00
5077 - SFNB T-Note; 3/30/21@	5077		0.00
5078 - SFNB T-Note; 4/28/21 @	5078	A STATE OF THE STA	0.00
5079 - SFNB T-Note; 4/28/23 1	5079		0.00
5080 - SFNB T-Note; 9/12/2021	5080		0.00
5081 - SFNB T-Note; 9/3/2021	5081	9/29/2021	0.00
5082 - SFNB T-Note; 9/9/2021	5082		0.00
5083 - SFNB T-Note; 11/15/2021	5083	1/1/2021	245,000.00
5084 - SFNB T-Note; 11/15/2021	5084	1/1/2021	215,000.00
5085 - SFNB T-Note; 11/15/2021	5085	1/1/2021	245,000.00
5086 - SFNB T-Note; 11/19/202	5086	1/1/2021	245,000.00
5087 - SFNB T-Note; 1/18/2022	5087	1/1/2021	200,000.00
5088 - SFNB T-Note; 1/18/2022	5088	1/1/2021	200,000.00
5089 - SFNB T-Note; 1/31/2022	5089	1/1/2021	200,000.00
5090 - SFNB T-Note; 1/28/2022	5090	1/1/2021	200,000.00
5091 - SFNB T-Note; 01/31/2022	5091	1/1/2021	200,000.00
5092 - SFNB T-Note; 3/28/2022	5092	1/1/2021	245,000.00
5093 - SFNB T-Note; 4/21/22 @	5093	1/1/2021	10,000.00
5094 - SFNB T-Note; 5/12/22 @	5094		0.00
5095 - SFNB T-Note; 5/16/22 @	5095	3/31/2021	0.00
5096 - SFNB T-Note; 5/19/22 @	5096	1/1/2021	55,000.00
5097 - SFNB T-Note; 12/2/2020	5097	1/1/2021	245,000.00
5098 - SFNB T-Note; 3/25/2021	5098	3/31/2021	200,000.00
5099 - SFNB T-Note; 9/20/21 @	5099	9/29/2021	245,000.00
			Tot: \$36,059,161.26

Page 1 of 1 Printed: 11/1/2021 1:25:21 PM

General Ledger Balances by Fund -- Month 10 (FY2021)

Parameters: Date Range:	10/1/2021-10/31/2021	Selected Funds:	150	✓ Summary	<u>~</u>								
Fund - Revenue Code	Beginning		Void	Transfer	Tax Transfer	Con	Void			Tax Transfer	Co	Other	n Guifean
	Balance	Receipts	Checks	п	u!	Earned	Receipts M	Receipts Warrants Paid	Transfer Out	Out	Charged	Checks	Balance
1000 * County General Fund	2,642,856.70	147,062.80	00'0	104,694.61	637,389.07	0.00	(1,128.42)	(795,093.44)	(53,792.61)	00'0	(14,350.51)	0.00	2,667,638,20
1005 **Coronavirus Relief Fund	183,323.72	00.00	0.00	0.00	0.00	0.00	0.00	(183,000.00)	0.00	0.00	0.00	0.00	323,72
1006 "Coronavirus Relief Cares ACT	0.00	0.00	0.00	0.00	0.00	0.00	0.00	0.00	00.0	0.00	0.00	0.00	0.00
1801 Mtg Revenue Bond	13,615.44	0.00	0.00	0.00	0.00	0.00	00'0	0.00	00'0	0.00	0.00	0.00	13,615.44
1802 County Casino Revenue	0.00	126,693,04	0.00	0.00	0.00	0.00	0.00	0.00	(124,159.18)	0.00	(2,533.86)	0.00	0.00
1803 * Juvenile Justice Center	19.20	28,707.93	63.74	53,840.16	00:00	0.00	0.00	(82,132.23)	00.0	0.00	(494.02)	0.00	4.78
1804 * Solid Waste Contract Fund	0.00	00'00	0.00	114,636.85	0,00	0.00	0.00	(114,636.85)	0.00	0.00	0.00	0.00	0.00
1805 * Sales Tax/Public Safety Fund	1,275,532.78	277,175.97	0.00	700.89	0.00	00.00	0.00	(185,832.14)	(91,519.62)	0.00	(5,455.05)	0.00	1,270,602.83
1806 * Jeff Co Adult Jail Medical Fund	d 49,854.88	0.00	0.00	29.81	0.00	00.00	0.00	0.00	0.00	0.00	(0.60)	0.00	49,884.09
1807 RMC - District Court		8,592.50	0.00	0.00	0.00	00.00	0.00	0.00	00:00	00'0	00'0	(8,592.50)	0.00
1808 * Environmental Enforcement Officer		0.00	0.00	26,005.69	0.00	00.00	0.00	(5,561.72)	0.00	0.00	(0.11)	0.00	29,865.13
1809 * FINS & Truancy Fund	43,080.30	41,458.16	0.00	33.96	0.00	0.00	0.00	(11,919.09)	00.00	0.00	(0.68)	0.00	72,652.65
1810 * Jury Fees Fund	75.14	00'0	0.00	1,986.56	0.00	0.00	00.0	(2,061.70)	00'0	0.00	0.00	0,00	0.00
1811 * Postage Fund	3,940.88	00'0	0.00	0.00	0.00	0.00	0.00	00'0	00.00	0.00	00'0	0.00	3,940,88
1812 * Solid Waste	141,239,55	242,553.18	0.00	102.73	0.00	00.0	0.00	(21,718.97)	(140,636.85)	0.00	(4,853.11)	0.00	216,686.53
1813 * Jeff, Co. Adult Jail Fund		68,823.65	268,00	170,669.23	0.00	00'0	0.00	(237,958.26)	0.00	0.00	(1,363.71)	(448.00)	11.72
1814 Jeff Co Emergency Reserve Fund	m	80.60	0.00	93,119.39	0.00	0.00	0.00	0.00	00:00	0.00	00.0	0.00	482,894.98
1815 * Jeff Co Hosp Insurance	14,172.36	3,116.73	0.00	8.24	00'0	00:00	0.00	(3,267.13)	0.00	0.00	(0.16)	0.00	14,030.04
1816 Stop-Loss Insurance	2,436.21	0.00	0.00	0.00	0.00	0.00	0.00	0.00	0.00	0.00	00.00	0.00	2,436.21
1817 * Jeff Co Workers Comp	17,635.55	0.00	0.00	10.54	0.00	00.00	0.00	00.00	0.00	00.0	(0.21)	00:00	17,645.88
1818 * Jeff Co Unemploy Insurance	466.34	0.00	0.00	0.28	0.00	00.0	0.00	0.00	00:00	0.00	(0.01)	0.00	466.61
1819 * District Court Fund	30.81	4,300.00	0.00	37,688.64	0.00	0.00	00'0	(37,715.15)	0.00	0.00	(60.0)	0.00	4,304.21
1900 ** Tri-Co Drug Task Force Grant Fund	Fund 61,819.49	3,809.68	0.00	0.00	0.00	0.00	0.00	(3,816.08)	0,00	0.00	00:00	0.00	61,813.09
1901 ** Fins & Truancy Grant Fund	55,954.37	0.00	0.00	00.00	0.00	00'0	0.00	(9,789.43)	00:00	00'0	00.0	00:0	46,164.94
1910 **Tri-Co Drug Task Force Seized Assets	1 Assets 110,574.83	0.00	0.00	0.00	0.00	0.00	00:00	0.00	00'0	0.00	00.0	00.0	110,574.83
2000 * County Road	1,594,049.62	261,054.55	0.00	1,033.02	284,387.84	0.00	0.00	(456,504.23)	00'0	0.00	(10,518.01)	0.00	1,673,502.79
2003 County Wholesale Fuel Tax	412,201.46	19,272.71	0.00	0.00	0.00	0.00	0.00	00'0	0.00	00'0	(385.45)	00.0	431,088.72
3000 * Co. Treasurers Automation Fund	nd 118,769.58	0.00	0.00	4,077.56	0.00	0.00	0.00	(659.97)	00'0	00:00	(1.42)	0.00	122,185.75
3001 *Collectors Auto Fund	226,663.84	0.00	0.00	133.67	0.00	0.00	0.00	(6,696.90)	0.00	0000	(2.67)	0.00	220,097.94

Parameters: Date Range: 10/1/20	10/1/2021-10/31/2021	Selected Funds:	: 150	✓ Summary	>								
Fund - Revenue Code	Beginning	Cash	Void	Transfer F	nsfer Tax Transfer	Com	Void		·	Tax Transfer	Com	Other	Ending
3002 * Circuit Court Automation Fund	39.259.09	157.50	O 00	23.55	00.0	0.00	veceipis v	necelpts warrants Pata 0.00 0.00	ransrer Cut	0.00	(3.62)	0.00	39.436.52
3004 Assessor's Amendment 79 Fund	71,877.24	00'0	0.00	42.97	0.00	00.0	00'0	0.00	0.00	0.00	(0.86)	00'0	71,919.35
3005 County Clerks Cost Fund	27,531.07	1,221.43	0.00	17.06	0.00	0.00	0.00	0.00	0.00	00.0	(24.77)	00.00	28,744.79
3006 *Recorders Cost Fund	370,344.34	31,689.50	0.00	229.30	0.00	0.00	0.00	(22,112.24)	0.00	0.00	(638.38)	0.00	379,512.52
3008 * Co Library	1,095,920.79	0.00	0.00	677.91	110,546.66	0.00	0.00	(115,000.00)	0.00	0.00	(2,224.48)	0.00	1,089,920.88
3012 Child Support Cost Fund	6,070.50	44.00	0.00	0.00	0.00	0.00	0.00	0.00	0.00	0.00	(0.88)	0.00	6,113.62
3017 Detention Facilities M & O Fund	3,580,703.16	257,315.03	0.00	2,132.57	0.00	0.00	0.00	0.00	(170,657.27)	0.00	(5,188.95)	0.00	3,664,304.54
3019 * Boating Sffy & Enforcement	10,685.81	1,451.25	0.00	7.00	0.00	0.00	0.00	(167.18)	0.00	0.00	(0.14)	0.00	11,976.74
3020 * Emergency 9-1-1 Fund	1.35	843.49	0.00	0.25	0.00	0.00	0.00	0.00	(827.97)	0.00	(16.88)	00'0	0.24
3022 * Emergency Vehicle Fund	13,327.06	1,505.00	0.00	8.54	00'0	0.00	0.00	00'0	0.00	0.00	(30.27)	0.00	14,810.33
3025 * Pros Atty Victim Witness	252,549.68	1,980.86	00'0	3,642.42	0.00	00.00	0.00	(2,257.13)	0.00	00'0	(42.67)	0.00	255,873.16
3026 *Indigent Criminal Defense Fund	244,514.17	4,381,66	0.00	435.05	0.00	0.00	0.00	(4,304.75)	0.00	00'0	(30.57)	0.00	244,935.56
3027 District Court Cost	47,269.33	1,189.82	0.00	3,520.94	00'0	0,00	0.00	0.00	0.00	00:00	(24.41)	0.00	51,955.68
3028 * Adult Drug Ct Fund	36,940.89	0.00	0.00	22.01	0.00	0.00	0.00	(301.64)	0.00	0.00	(0.44)	0.00	36,660.82
3031 Circuit Ct Juve Div/Juve Pro Fee Fund	2,748.59	1,355.00	0.00	2.10	0.00	0.00	0.00	00.0	0.00	0.00	(27.14)	00:00	4,078.55
3032 Juvenile Ct Representation	4,904.60	0.00	00'0	0.00	0.00	0.00	0.00	00.00	0.00	00:00	00'0	00.00	4,904.60
3036 *Recycling Fund	20,667.39	5,522,40	00.00	8.42	0.00	0.00	0.00	(18,933.61)	0.00	00'0	(110.62)	0.00	7,153.98
3039 Circuit Clerk Commission Fund	4,219.74	30.00	0.00	2.54	0.00	0.00	0.00	0.00	0.00	0.00	(0.65)	0.00	4,251.63
3042 Assessor's Late Assessment Fee Fund	5,577.43	0.00	0.00	0.00	377.25	0.00	0.00	0.00	0.00	0.00	(7.55)	0.00	5,947.13
3046 **American Rescue Plan Fund	1,083,407.60	0.00	00.0	0.00	0.00	0.00	0.00	(46,035.24)	0.00	0.00	0.00	00'0	1,037,372.36
3401 * Juvenile Justice Education	519,202.01	0.00	0.00	296.70	00'0	00'0	0.00	(47,738.58)	00.0	0.00	(5.93)	00:00	471,754.20
3402 * Reserve Fund-Rural Fire Protection	60,010.00	0.00	0.00	0.00	0.00	0.00	0.00	0.00	0.00	00'0	00'0	0.00	60,010.00
3403 * MECA (Metro Emer Comm Assn)	449,906.38	86,198.00	114.28	26,885.35	00.0	0.00	0.00	(169,834.77)	00.0	00'0	(4.95)	0.00	393,264.29
3404 9-1-1 Emergency Sys Reserve	13,948.10	0.00	0.00	8.34	0.00	0.00	0.00	0.00	0.00	00:00	(0.17)	00'0	13,956.27
3405 9-1-1 CMRS Fund	663,660.15	00'0	00.00	396.78	0.00	0.00	0.00	00.00	0.00	00.00	(7.94)	00.00	664,048.99
3406 * Insurance Reimbursement Fund	9,671.59	00'0	00.0	0.00	0.00	0.00	00'0	00'0	0.00	00'0	00'0	0.00	9,671.59
3409 Jail Operation Fund	94,215.01	10,548.30	00.0	166.25	0.00	00'0	0.00	0.00	0.00	0.00	(212.17)	0.00	104,717.39
3410 Judicial Enhancement	0.00	0.00	0.00	0.00	00.0	0.00	0.00	0.00	0.00	0.00	0.00	00'0	0.00
3411 * Economic Development Sales Tax	0.00	0.00	0.00	0.00	0.00	0.00	0.00	0.00	0,00	0.00	0.00	0.00	0.00

Parameters: Date Range: 10/1/2021-10/31/2021	10/31/2021	Selected Funds:	150	✓ Summary									
Fund - Revenue Code	Beginning	Cash	Void		Tax Transfer	Com	Void			Tax Transfer	Com	Other	Ending
	Bafance	Receipts	Checks	u.	디	Earned	Receipts W.	Receipts Warrants Paid	Transfer Out	Out	Charged	Checks	Balance
3412 1st Div Crt Ct Jury Assess Fee	0.00	0.00	0.00	00'0	0.00	00'0	0.00	0.00	00'0	0.00	0.00	00:0	00.00
3414 Waste Tire Folty Closure Cost Fund	3,740.00	0.00	0.00	00:0	0,00	0.00	00'0	0.00	0.00	0.00	00'0	0.00	3,740.00
3501 * Courthouse Sec Fund	16.73	0.00	0.00	0.01	0.00	0.00	00'0	0.00	0.00	0.00	0.00	0.00	16.74
3502 * Victims Of Crime Fund	29,293,61	14,619.24	0.00	0.00	0.00	0.00	0.00	(12,639.86)	00.00	00.0	0.00	0.00	31,272.99
3505 ** JC Drug Ct Accountability Grnt Fund	2,581,15	0.00	0.00	0.00	0.00	0.00	00.00	(183.37)	0.00	0.00	00.00	0.00	2,397.78
3506 **Fire Prevention & Safety Fund	0.68	0.00	0.00	0.00	0.00	0,00	00'0	00.00	0.00	0.00	00'0	00'0	0.68
3507 *Treasury Equitable Sharing Grant Program	0.00	0.00	0.00	00'0	0.00	0.00	0.00	0.00	0.00	0.00	00'0	0.00	00'0
3508 * Organized Crime Enf (Old LLEBG)	98,976.92	680.88	00'0	0.00	0.00	0.00	0.00	0.00	0.00	00'0	00:00	0.00	99,657.80
3509 *Justice Equitable Sharing Program Grant	16,574.69	0.00	0.00	0.00	0.00	0.00	0.00	0.00	0.00	0.00	00.00	00'0	16,574.69
3510 * Recycling Res Recovery Grant Fund	122,694.25	0.00	0.00	0.00	0.00	0.00	0.00	(2,038.98)	0.00	0.00	0.00	0.00	120,655.27
3512 *E-Waste Grant Fund	0.00	0.00	00'0	00.0	0.00	0.00	00'0	0.00	0.00	0.00	0.00	00'0	0.00
3513 **Opioid Program Category 2	0.00	0.00	00'0	17,333.17	0.00	0.00	00'0	(16,872.17)	0.00	0.00	0.00	0.00	461.00
3514 **Opiod Program Category 4	0.00	0.00	00'0	4,656.51	0.00	0.00	0.00	(4,656.51)	0.00	0.00	0.00	0.00	00.00
3515 "Hazard Mitigation Grant Program	0.00	0.00	00.0	0.00	0.00	0.00	0.00	0.00	0.00	0.00	0.00	0.00	00'0
3516 **Flood Mitigation Assistance Grant	0.00	0.00	0.00	0.00	0.00	0.00	0.00	0.00	0.00	0.00	0.00	0.00	0.00
3517 **Flood Mitigation Buy-Out Grant	0.00	0.00	0.00	0.00	0.00	0.00	0.00	0.00	00.00	0.00	00.0	0.00	00:00
3518 *Coronavirus Relief Fund Grant	0.00	00.0	0.00	0.00	0.00	0.00	0.00	0.00	00.00	00'0	00:00	00'0	00:00
3519 *Coronavirus Emergency Supp Funding (C	0.00	0.00	00'0	00'0	0.00	0.00	0.00	0.00	00.00	00.00	00:00	0.00	0.00
3520 * Tucker Community Grant Fund	2,917.00	0.00	00'0	0.00	0.00	0.00	0.00	00'0	0.00	00'0	0.00	0.00	2,917.00
4800 * Jeff Co Construction	38,383.05	0.00	0.00	22.95	0,00	0.00	0.00	0.00	0.00	00.00	(0.46)	0.00	38,405.54
4801 * Jeff Co Courthouse Bldg	533.35	0.00	0.00	0.32	00.00	0.00	0.00	0.00	0.00	00.00	(0.01)	00'0	533.66
4802 Municipal Special Projects	0.00	0.00	0.00	0.00	0.00	0.00	0.00	00.0	00.00	0.00	00.00	0.00	0.00
5800 Co Library - Capt Imp	0.00	7,185.72	0.00	0.00	19,733.92	0.00	00'0	0.00	00'0	0.00	(538.39)	(19,339.24)	7,042.01
6000 Treasurer's Commission	0.00	0.00	0.00	0.00	0.00	64,213.88	0.00	0.00	(64,213.88)	00.00	00.0	0.00	00'0
6002 10% Holdback	1,863,962.62	0.00	0.00	1,309.34	721,990.51	0.00	00:0	0.00	00'0	0.00	0.00	0.00	2,587,262.47
6003 Property Tax Relief Fund	0.00	0.00	0.00	00.00	0.00	0.00	0.00	0.00	0.00	0.00	0.00	0.00	0.00
6004 Delinquent Personal Tax	0.00	0.00	00.00	0.00	58,746.07	0.00	00.00	00'0	0.00	(58,746.07)	0.00	00'0	0.00
6005 Delinquent Real Estate Tax	0.00	0.00	0.00	0.00	55,833.07	0.00	0.00	0.00	0.00	(55,833.07)	00:0	00.00	0.00
6007 State Land Redemption	0.00	99,653.18	00'0	0.00	0,00	0.00	0.00	0.00	00:00	(99,653.18)	0.00	0.00	0.00
lefferson County Treasurer													

Jefferson County Treasurer

Page 3 of 6

)		•			•	•							
Parameters: Date Range:	Date Range: 10/1/2021-10/31/2021	Selected Funds:	150	✓ Summary	ıry								
Fund - Revenue Code	Beginning Balance	Cash Receipts	Void Checks	Transfer In	Tax Transfer In	Com	Void Receipts W	Void Receipts Warrants Paid	Transfer Out	Tax Transfer Out	Charged	Other Checks	Ending Balance
6009 * Law Library	121,732.89		00:00	516.20	00.00	00'0	0.00	(3,857.63)	00:00	0.00	(111.55)	0.00	123,783.96
6010 Jefferson Co. Admin Of Justice	0.00	20,480.00	0.00	0.00	0.00	00'0	0.00	0.00	(15,680.00)	0.00	(409.60)	(4,390.40)	0.00
6011 interest Earned	0.00	9,899.11	0.00	0.00	0.00	00'0	0.00	0.00	(9,899.11)	0.00	0.00	00.00	0.00
6013 Common School - Unapportioned	0.00	727.42	0.00	0.00	0.00	00'0	0.00	0.00	00:00	(727.42)	0.00	0.00	0.00
6016 County Fire Protection Premium Tax Fund	Im Tax Fund 0.00	0.00	0.00	0.00	0.00	0.00	0.00	0.00	00'0	0.00	0.00	0.00	00.0
6017 Co Sheriff's Office Fund	00'0	69,375.97	00'0	0.00	0.00	0.00	0.00	00'0	00'0	0.00	0.00	(69,375.97)	0.00
6400 Advance Tax Collector	3,555,000.00	20,490,469.51	0.00	0.00	7,230,546.10	00.00	0.00	00'0	00'0	(14,576,015.61)	0.00	0.00	16,700,000.00
6407 Delinquent Lot Clearance	00'0	00'0	00:0	0.00	28.62	0.00	0.00	0.00	0.00	(28.62)	0.00	0.00	00.0
6408 Delinquent Utility Tax	0.00	0.00	00'0	0.00	0.00	0.00	0.00	0.00	00:00	00'0	0.00	0.00	00.00
6409 Delinquent Improvement Tax	0.00	0.00	00:00	0.00	315.65	0.00	0.00	0.00	0.00	(315.65)	0.00	0.00	00.00
6410 Tax Protest Fund	0.00	0.00	00'0	0.00	0.00	0.00	0.00	0.00	00'0	00'0	00.00	0.00	00.00
6600 Pine Bluff - General	386.66	15,908.54	00.00	11.12	215,538.63	0.00	0.00	00'0	00.0	00'0	(578.65)	(219,308.94)	11,957.36
6601 Pine Bluff - Road	115.99	4,772.56	00:00	3.31	64,470.03	0.00	0.00	0.00	0.00	00.0	(173.12)	(65,601,59)	3,587.18
6602 Pine Bluff - Library	123.72	5,090.73	0.00	3.57	69,071.59	0.00	0.00	0.00	0.00	0.00	(185.43)	(70,277.81)	3,826.37
6603 Pine Bluff - Policemen	62.28	3,181.71	0.00	2.20	42,963.26	0.00	0.00	0.00	0.00	0.00	(115.37)	(43,702.64)	2,391.44
6604 Pine Bluff - Firemen	62.28	3,181.71	00'0	2.20	42,963.26	00'0	00'0	0.00	0.00	0.00	(115.37)	(43,702.64)	2,391.44
6605 Pine Bluff - Bonds	0.00	0.00	0.00	0.00	0.00	00:0	0.00	0.00	00'0	0.00	00.0	00'0	00:00
6606 Pine Bluff Lib - Capt Imp	0.00	794.62	00.0	0.00	126,223.79	0.00	0.00	0.00	0.00	00'0	(317.55)	(126,700.86)	00'0
6610 Altheimer - General	0.05	0.00	0.00	0.30	7,541.77	0.00	0.00	0.00	0.00	00.00	(18.84)	(7,522.98)	0.30
6611 Aftheimer - Road	0.01	0.00	0.00	0.09	2,262.73	00'0	0.00	0.00	00:0	00.0	(5.65)	(2,257.09)	60.0
6620 Humphrey - General	0.03	0.00	0.00	0.02	610.26	00:0	0.00	0.00	00'0	0.00	(1.52)	(608.77)	0.02
6630 Redfield - General	0.33	0.00	0.00	0.32	8,321,57	00'0	0.00	0.00	0.00	00.00	(20.81)	(8,301.09)	0.32
6631 Redfield - Road	0.10	00:00	0.00	0.10	2,496.85	0.00	0.00	0.00	0.00	00'0	(6.24)	(2,490.71)	0.10
6640 Sherrill - General	0.05	0.00	0.00	0.01	179.46	0.00	0.00	0.00	0.00	0.00	(0.45)	(179.06)	0.01
6650 Wabbaseka - General	0.11	0.00	0.00	0.02	493.53	0.00	0.00	0,00	0,00	0.00	(1.22)	(492.42)	0.02
6660 White Hall - General	2.33	0.00	00'0	1.54	40,067.83	0.00	0.00	00.00	00'0	0.00	(100.17)	(39,969.99)	1.54
6661 White Hall - Road	0.70	00'0	00'0	0.46	12,021,52	0.00	0.00	00.0	00.00	00'0	(30.05)	(11,992,17)	0.46
6700 Pine Bluff SD 3	1,090.13	958,119.76	00'0	67.11	1,569,886.76	0.00	0.00	(938,711.20)	0.00	00.00	(3,973.41)	(1,586,412.21)	66.94
6710 Dollarway SD 2	892.17	396,302.11	0.00	27.77	635,858.00	0.00	0.00	(388,614.36)	0.00	0.00	(1,608.92)	(642,829.07)	27.70
Jefferson County Treasurer	J.												


General Ledger Balances by Fund -- Month 10 (FY2021)

Parameters: Date Range:	10/1/2021-10/31/2021	Selected Funds:	150	✓ Summary	ıry								
Fund - Revenue Code	Beginning	Cash	Void	Transfer	Tax Transfer	Com	Void			Tax Transfer	Com	Other	Endina
	Balance	Receipts	Checks	미	'n	Earned	Receipts W	Receipts Warrants Paid	Transfer Out	ont	Charged	Checks	Bajance
6720 Altheimer Unified SD 22	00:0	10.73	00'0	0.01	45.67	0.00	0.00	(10.73)	0.00	00.0	(0.11)	(45.56)	0.01
6730 Watson Chapel SD 24	958.52	326,997.96	00'0	18.97	441,111.55	0.00	0.00	(322,476.03)	0.00	00'0	(1,114.11)	(445,477.94)	18.92
6740 White Hall SD 27	40.97	1,548,934.73	0.00	101.00	2,276,453.07	0.00	0.00	(1,448,095.06)	0.00	00'0	(5,943.49)	(2,270,802.90)	100,688.32
6750 Humphrey-DeWitt SD	1.02	39,713.89	0.00	2.34	60,515.36	0.00	0.00	(39,713.89)	0.00	0.00	(151.30)	(60,365.09)	2.33
6760 Arkansas Co SD 1	00.00	00:00	0.00	0.00	0.00	0.00	00'0	0.00	0.00	00'0	0.00	0.00	0.00
6800 Cousart Bayou	0.18	00'0	0.00	0.22	5,693.67	0.00	00'0	0.00	0.00	00'0	(7.39)	(5,686.46)	0.22
6801 Drainage District #4	0.01	0.00	0.00	00'0	0.00	0.00	0.00	0.00	0.00	00'0	0.00	00.00	0.01
6802 Drainage District #7	90'0	0.00	0.00	0.01	206.48	0.00	0.00	0.00	0.00	00'0	(0.27)	(206.27)	0.01
6803 Farrelly Lake Levee Dst	4.23	0.00	0.00	0.08	2,036.42	0.00	0.00	0.00	0.00	0.00	(2.65)	(2,038.00)	0.08
6804 Five Forks Drainage Dst	4.87	0.00	0.00	00.00	26.64	0.00	0.00	0.00	0.00	00'0	(0.03)	(31.48)	0.00
6805 Flat Bayou Drainage Dst	0.33	0.00	00.0	0.08	2,001.09	0.00	0.00	00.00	0.00	00:00	(2.60)	(1,998.82)	80:0
6806 Frenchtown-Auburn Levee	0.07	0.00	00.0	0.17	4,415.11	0.00	0.00	0.00	0.00	00'0	(5.74)	(4,409.44)	0.17
6807 Grady-Gould Watershed	0.04	00.00	0.00	0.03	899.40	0.00	0.00	00'0	0.00	00'0	(1.17)	(898.27)	0.03
6808 Harding Drainage Imp Dst	0.20	0.00	0.00	0.09	2,338.64	0.00	0.00	0.00	0.00	00:00	(3.04)	(2,335.80)	0.09
6810 Levee District #3	1.70	00'0	0.00	0.00	86.74	0.00	00'0	00'0	0.00	00'0	(0.11)	(88.33)	00'0
6811 New Gascony Levee Dst	0.01	00'0	00:0	0.02	549,89	0.00	0.00	0.00	0.00	0.00	(0.70)	(549.20)	0.02
6812 Pinewood Sewer Imp Dst	0.05	00'0	0.00	0.02	553.50	0.00	0.00	0.00	0.00	00'0	(0.69)	(552.86)	0.02
6813 Plum Bayou Levee Dst	0.73	00'0	0.00	0.54	13,933.61	0.00	0.00	0.00	0.00	0.00	(18.11)	(13,916.23)	0.54
6814 Plum Bayou Irrigation Dst	90.0	0.00	0.00	0.06	1,685.57	0,00	0.00	0.00	0.00	0.00	(2.19)	(1,683.44)	0.06
6815 Salt Bayou Drainage Dst	0.04	00.00	0.00	0.03	759.11	0.00	0.00	00.00	0.00	0.00	(0.98)	(758.17)	0.03
6817 Sub Dst 1 - Bradley Slough	0.04	00:00	00'0	0.03	654.56	0,00	0.00	0.00	0.00	0.00	(0.85)	(653.75)	0.03
6818 Suburbia Sewer Imp #11	9,588.59	00.0	0.00	5.77	155.03	0.00	0.00	0.00	0.00	0.00	(0.21)	00'0	9,749.18
6819 Timber Tax	0.33	0.00	0.00	0.17	4,315.88	0.00	0.00	00'0	0.00	0.00	(5.62)	(4,310.59)	0.17
6820 Waterloo Drainage Dst	20.0	0.00	0.00	0.10	2,492.68	0.00	0.00	00'0	0.00	0.00	(3.24)	(2,489.51)	0.10
6821 Bayou Meto Water Mgmt Imp Dist	Dist 0.40	0.00	0.00	0.23	5,916.53	0.00	0.00	00.0	0.00	0.00	(7.69)	(5,909.24)	0.23
6822 Country Estates POI Dist	0000	0.00	00.00	0.00	0.00	0.00	0.00	00'0	0.00	0.00	0.00	0.00	00:00
6823 Sewer Improvement Dst #39	00.0	0.00	0.00	0.00	0.00	0.00	0.00	0.00	0.00	0.00	00'0	0.00	00'0
6824 Village At Redfield Project	0.04	0.00	0.00	0.00	0.00	0.00	0.00	0.00	00.0	0.00	00'0	0.00	0.04
6825 Long Lake Drn Dst	0.00	0.00	0.00	0,00	11.52	0.00	0.00	0.00	0.00	0.00	(0.01)	(11.51)	0.00
T - 4 C	;												
Jellelson County Heasurer	Ē												6

General Ledger Balances by Fund -- Month 10 (FY2021)

11/1/2021 1:23 PM Report Code; 3 - Full

					•	•							
Parameters: Date Range: 10/1/2021-10/31/2021	10/1/2021-10/31/2021	Selected Funds: 150	150	✓ Summary	Ž.								
Fund - Revenue Code	Beginning	Cash	Void	Transfer	Transfer Tax Transfer	Сош	Void			Tax Transfer	Com	Other	Ending
	Balance	Receipts	Checks	<u>=</u>	<u>.</u>	Earned	Receipts Warran	its Paid	Transfer Out	Ont	Charged	Checks	Balance
6826 Linwood Moscow FD Residential	tial 0.00	00'0	0.00	0.00	633.50	00.00	0.00 0.00 0.00	0.00	0.00	0.00	(0.83)	(632.67)	0.00
6827 Linwood Moscow FD Commercial	cial 0.00	0.00	0.00	0.00	615.00	0.00	00:00	0.00	0.00	0.00	(0.80)	(614.20)	0.00
6828 Southeast FD Residential	0.00	00'0	0.00	0.00	1,882.50	0.00	0.00	0.00	00'0	0.00	(2.45)	(1,880.05)	0.00
6829 Southeast FD Commercial	0.00	0.00	0.00	0.00	450.00	0.00	0.00	0.00	00.0	0.00	(0.59)	(449.41)	0.00
6830 Tucker Lake Levee Drainage Dist)ist 0.00	0.00	00.00	00'0	15.30	0.00	0.00	0.00	00.00	0.00	(0.02)	(15.28)	0.00
Totale for All Eunde		\$25,659,738.87		\$671,386.49		\$64,213.88	(\$5,762	\$5,762,918.22)	•	(\$14,791,319.62)	25	(\$5,803,306.62)	
	21,966,329.63		\$446.02	•	\$14,791,319.62		(\$1,128.42)		(\$671,386.49)		(\$64,213.88)		36,059,161.26



Vonysha Goodwin

Jefferson County Treasurer

TREASURER'S CERTIFICATION

I, Vonysha Goodwin, Treasurer of Jefferson County, Arkansas, do hereby certify that the following report is true and correct to the best of my knowledge and belief.

Vonusha Mooduyn, Subscribed and sworn to before me this the 7th day of December, 2021.

101 West Barraque – P.O. Box 6645 – Pine Bluff, AR – 71611 **PHONE:** 870-541-5302 – **FAX:** 870-541-5303

E-MAIL: jeffersontrevgoodw@sbcglobal.net

JEFFERSON COUNTY TREASURER'S REPORT Financial Highlights November, 2021

** NEW COLUMN

		1/1/2021	11/30/2021	11/30/2020	2021	2020	DIFF(-)+ AT A GLANCE
1	ALL FUNDS COMBINED						
2	BALANCE	16,568,741.33	24,234,633.76	18,138,562.74			
3	RECEIPTS		12,852,085.04	12,559,481.77	104,728,255.61	87,028,081.17	17,700,174.44
4	EXPENDITURES		24,676,612.54	25,090,130.47	90,279,017.61	77,087,191.59	13,191,826.02
5			,	•			
6	CO. GENERAL FUND-1000						
7	BALANCE	3,498,583.94	3,833,299.85	2,531,478.99			
8	REVENUE PROJECTIONS	10,517,712.00	10,517,712.00	9,613,112.00			
	APPROPRIATION	9,140,367.35	9,226,689.25	8,605,575.44			•
	RECEIPTS		1,967,841.35	2,016,503.34	7,803,126.86	6,748,043.23	1,055,083.63
	EXPENDITURES		802,179.70	982,703.64	8,229,479.85	7,540,839.69	688,640.16
	AVAILABLE FOR APPROPRIATION	,	299,935.48	106,909.29			
13	CO. 00 A D. FUND 2000						
	CO. ROAD FUND-2000	2 246 602 05	2 202 545 00	2 4 4 5 0 0 7 4 4			
	BALANCE REVENUE PROJECTIONS	2,246,693.85 6,307,100.00	2,083,616.09	2,148,097.44			
	APPROPRIATION	5,228,426.93	6,307,100.00 5,533,752.03	5,266,800.00 4,416,934.39			
	RECEIPTS	5,220,420.55	1,119,161.49	1,137,991.24	4,971,563.77	4,212,558.06	759,005.71
	EXPENDITURES		709,048.19	371,402.89	4,979,494.18	3,448,501.56	1,530,992.62
	AVAILABLE FOR APPROPRIATION	i	142,637.97	323,185.61	1,575,151120	5,110,552.55	2,200,252.02
21			•	•			
22	CO. ADULT JAIL FUND-1813						
23	BALANCE	13,418.93	28.77	19.87			
24	REVENUE PROJECTIONS	5,000,000.00	5,000,000.00	3,547,050.00			
25	APPROPRIATION	4,135,856.97	4,248,097.36	3,138,185.33			
26	RECEIPTS		223,008.97	228,372.62	2,376,119.43	2,579,753.98	(203,634.55)
	EXPENDITURES		222,991.92	228,360.53	2,389,476.79	2,594,423.49	(204,946.70)
	AVAILABLE FOR APPROPRIATION	1	251,902.64	54,159.67			
29		_					
30						•	
	BALANCE	4.46	5,155.54	3.59			
	REVENUE PROJECTIONS	585,000.00	585,000.00	785,000.00			
	APPROPRIATION	520,734.70	534,113.84	671,067.07	200 402 45	405 300 53	(1C 00C 07)
	RECEIPTS EXPENDITURES		33,764.00	52,158.03 52,155.47	388,403.45 383,252.03	405,289.52 405,287.07	(16,886.07) (22,035.04)
	AVAILABLE FOR APPROPRIATION	, .	32,912.67 0.00	35,432.93	363,232.03	403,267.07	(22,033.04)
37	AVAILABLE FOR ALT THE MATTER		0.00	33,432.33			
38							
39	JUVENILE JUSTICE FUND-180	03					
40	BALANCE	28,613.66	12.36	67,698.43			
41	REVENUE PROJECTIONS	1,224,267.00	1,224,267.00	1,194,500.00			
42	APPROPRIATION	1,604,961.85	2,560,197.90	1,075,002.03			
43	RECEIPTS		73,727.82	39,288.56	1,059,316.19	1,117,435.91	(58,119.72)
	EXPENDITURES		73,720.24	96,769.86	961,822.15	1,059,695.11	(97,872.96)
	AVAILABLE FOR APPROPRIATION	!	0.00	47.97		•	
46			-				
	DETENTION FACILITIES M &		0.703.045.50	2 632 623 53			
	BALANCE	2,720,836.80	3,792,017.78	2,679,687.28			
	REVENUE PROJECTIONS	4,633,000.00	4,633,000.00	2,633,000.00			
	APPROPRIATION RECEIPTS	4,135,856.97	4,135,856.97 240,536.43	2,302,200.00 247,243.98	2,209,508.17	2,259,234.84	(49,726.67)
	EXPENDITURES		112,823.19	147,156.22	1,294,336.89	1,558,451.44	(264,114.55)
	AVAILABLE FOR APPROPRIATION	,	33,843.03	0.00	1,254,550.65	1,000,701.77	(204)114.55)
54			22,040.00	0.00			
	PUBLIC SAFETY SALES TAX F	UND-1805					•
	BALANCE	995,787.88	1,353,311.12	839,662.21			
	REVENUE PROJECTIONS	2,930,500.00	2,930,500.00	2,800,000.00			÷
	APPROPRIATION	2,458,133.94	2,566,362.82	2,675,178.97			
59	RECEIPTS		253,216.47	261,503.56	2,523,994.17	2,322,815.44	201,178.73
	EXPENDITURES		170,508.18	159,873.98	1,887,647.06	1,982,342.64	(94,695.58)
	AVAILABLE FOR APPROPRIATION		71,087.18	0.00			
62	MITTERPET CERSIES CO.C.		4				/
63	INTEREST EARNED-6011		16,873.39	18,482.14	90,934.49	109,926.03	(18,991.54)

Bank Ledger

Jefferson County Treasurer

Jefferson County Treasurer Bank Name	Account Num	Last Transaction Date	Balance (11/30/2021)
5001 - Simmons Bank	5001	12/6/2021	10,983,731.19
5003 - Relyance Bank @ .8%	5003	12/1/2021	9,098,199.86
5005 - SFNB Federal Grants Acc	5005	12/3/2021	1,202,702.71
5021 - SFNB Check/Warrant Acc	5021	12/6/2021	0.00
5067 - SFNB T-Note; 7/26/24 @1	5067		0.00
5075 - SFNB T-Note; 2/26/2021	5075		0.00
5076 - SFNB T-Note; 3/30/21@ 1	5076		0.00
5077 - SFNB T-Note; 3/30/21@ 1	5077		0.00
5078 - SΓNB T-Note; 4/28/21 @1	5078		0.00
5079 - SFNB T-Note; 4/28/23 1	5079		0.00
5080 - SFNB T-Note; 9/12/2021	5080		0.00
5081 - SFNB T-Note; 9/3/2021 @	5081	9/29/2021	0.00
5082 - SFNB T-Note; 9/9/2021 @	5082		0.00
5083 - SFNB T-Note; 11/15/2021	5083	1/1/2021	245,000.00
5084 - SFNB T-Note; 11/15/2021	5084	1/1/2021	215,000.00
5085 - SFNB T-Note; 11/15/2021	5085	1/1/2021	245,000.00
5086 - SFNB T-Note; 11/19/2021	5086	1/1/2021	245,000.00
5087 - SFNB T-Note; 1/18/2022	5087	1/1/2021	200,000.00
5088 - SFNB T-Note; 1/18/2022	5088	1/1/2021	200,000.00
5089 - SFNB T-Note; 1/31/2022	5089	1/1/2021	200,000.00
5090 - SFNB T-Note; 1/28/2022	5090	1/1/2021	200,000.00
5091 - SFNB T-Note; 01/31/2022	5091	1/1/2021	200,000.00
5092 - SFNB T-Note; 3/28/2022	5092	1/1/2021	245,000.00
5093 - SFNB T-Note; 4/21/22 @	5093	1/1/2021	10,000.00
5094 - SFNB T-Note; 5/12/22 @	5094		0.00
5095 - SFNB T-Note; 5/16/22 @	5095	3/31/2021	0.00
5096 - SFNB T-Note; 5/19/22 @	5096	1/1/2021	55,000.00
5097 - SFNB T-Note; 12/2/2020	5097	1/1/2021	245,000.00
5098 - SFNB T-Note; 3/25/2021	5098	3/31/2021	200,000.00
5099 - SFNB T-Note; 9/20/21 @	5099	9/29/2021	245,000.00
		general Marchaella (1904 - 1904 - 1905) Santan Marchaella (1905 - 1905)	Tot : \$24,234,633.76

Page 1 of 1 Printed: 12/6/2021 2:54:22 PM

		•			•	•							
Parameters: Date Range: 11/1/2021-11/30/2021		Selected Funds:	: 151	Summary Summary	Ę,								
Fund - Revenue Code	Beginning	Cash	Void	Transfer	Tax Transfer	Com	Void	Void	ļ.	Tax Transfer	Com	Other	Ending
1000 * County General Fund	2,667,638,20	149,630.06	6,025.00	206,669.52	1,612,062.66	0.00	(520.89)		(47,745.55)	0.00	(34,194.54)	0.00	3,833,299.85
1005 **Coronavirus Relief Fund	323.72	0.00	0.00	00:00	0.00	0.00	0.00	0.00	0.00	0.00	0.00	00'0	323.72
1006 **Coronavirus Relief Cares ACT	00.00	0.00	0.00	00'0	0.00	0.00	0.00	0.00	00.0	0.00	00.00	0.00	0.00
1801 Mtg Revenue Bond	13,615.44	0.00	00.00	00'0	0.00	00'0	0.00	0.00	00.00	0.00	00'0	0.00	13,615.44
1802 County Casino Revenue	0.00	135,366.32	0.00	00'0	0.00	00'0	0.00	0.00	(132,658.99)	0.00	(2,707.33)	0.00	00:0
1803 * Juvenile Justice Center	4.78	41,055.20	4,016.70	32,672.62	0.00	00'0	00.00	(77,134.22)	0.00	00'0	(602.72)	0.00	12.36
1804 * Solid Waste Contract Fund	0.00	00:00	0.00	0.00	00'0	0.00	0.00	0.00	0.00	0.00	00'0	0.00	0.00
1805 * Sales Tax/Public Safety Fund	1,270,602.83	252,405.02	5,522,40	811.45	0.00	0.00	0.00	(105,411.20)	(65,568.36)	0.00	(5,051.02)	0.00	1,353,311,12
1806 * Jeff Co Adult Jail Medical Fund	49,884.09	00'0	0.00	33.42	00:00	0.00	00.00	0.00	0.00	00.00	(0.67)	0.00	49,916.84
1807 RMC - District Court	0.00	17,994,40	00.00	00.00	0.00	0.00	00.0	00'0	0.00	00.00	00.00	(17,994.40)	0.00
1808 * Environmental Enforcement Officer	29,865.13	00'0	00'00	18,58	0.00	0.00	00'0	(5,297.77)	0.00	00.00	(0.37)	0.00	24,585.57
1809 * FINS & Truancy Fund	72,652.65	7,553.54	0.00	44.44	0,00	0.00	00'0	(19,737.29)	00'0	00.0	(0.89)	0.00	60,512.45
1810 * Jury Fees Fund	0.00	00'0	0.00	0.00	00:00	0.00	0.00	00:00	00.0	00.0	00'0	0.00	00:0
1811 * Postage Fund	3,940.88	0.00	00.00	00.0	0.00	0.00	00'0	00'0	00'0	00.00	00:00	0.00	3,940.88
1812 * Solid Waste	216,686,53	141,228.52	1,338.90	177.39	0.00	0.00	00'0	(19,970.94)	00'0	00:00	(2,828.12)	00.00	336,632,28
1813 * Jeff. Co. Adult Jail Fund	11.72	114,967.15	10,631.09	108,041.82	0.00	0.00	00'0	(231,031.08)	00.00	00:00	(2,299.93)	(292.00)	28.77
1814 Jeff Co Emergency Reserve Fund	482,894.98	92.25	0.00	99,494.24	0,00	0.00	00.0	00'0	(42,182.50)	00.00	0.00	0.00	540,298.97
1815 * Jeff Co Hosp insurance	14,030.04	3,116.73	0.00	9.10	0.00	0.00	00.0	(3,009.25)	0.00	0.00	(0.18)	0.00	14,146.44
1816 Stop-Loss Insurance	2,436,21	0.00	0.00	0.00	00'0	0.00	0.00	00:00	0.00	00.00	0.00	00'0	2,436.21
1817 * Jeff Co Workers Comp	17,645.88	0.00	0.00	11.82	0.00	0.00	00'0	0.00	00'0	0.00	(0.23)	00.0	17,657.47
1818 * Jeff Co Unemploy Insurance	466.61	0.00	00.00	0,32	0.00	0.00	0.00	0.00	0.00	0.00	0.00	0.00	466.93
1819 * District Court Fund	4,304,21	850.00	2,798.94	32,914.00	0.00	0.00	0.00	(35,711.50)	0.00	0.00	(0.11)	0.00	5,155.54
1900 ** Tri-Co Drug Task Force Grant Fund	61,813.09	3,809,68	00'0	0.00	0.00	0.00	0.00	(4,373.78)	0.00	0.00	0.00	00.0	61,248.99
1901 ** Fins & Truancy Grant Fund	46,164.94	0.00	0.00	0.00	0.00	0.00	0.00	(9,692.53)	0.00	0.00	00.00	0.00	36,472,41
1910 **Tri-Co Drug Task Force Seized Assets	110,574.83	0.00	0.00	0.00	0.00	0.00	00.00	0.00	0.00	0.00	00.00	0.00	110,574.83
2000 * County Road	1,673,502.79	451,873.09	12,297.65	1,430.15	665,858.25	0.00	0.00	(699,252.70)	0.00	0.00	(22,093.14)	0.00	2,083,616.09
2003 County Wholesale Fuel Tax	431,088.72	19,529.44	0.00	0.00	00'0	0.00	00'0	0.00	0.00	0.00	(330.59)	0.00	450,227.57
3000 * Co. Treasurers Automation Fund	122,185.75	0.00	00'0	6,507.04	0.00	0.00	0.00	(967.27)	0.00	0.00	(1.72)	0.00	127,723.80
3001 *Collectors Auto Fund	220,097.94	0.00	446.30	145.95	0.00	0.00	0.00	(6,144.86)	0.00	0.00	(2.91)	0.00	214,542.42

General Ledger Balances by Fund -- Month 11 (FY2021)

ange:	11/1/2021-11/30/2021	Selected Funds;	15	mmn	>-								
rund - Revenue Code	Beginning Balance	Cash Receipts	Void Checks	Transfer Ta	Tax Transfer In	Com	Void Receipts W	Void Receipts Warrants Paid	Transfer Out	Tax Transfer Out	Charged	Other Checks	Ending Balance
3002 * Circuit Court Automation Fund	11,436.52	697.50	00.0	8.11	00.00	0.00	0.00	00.0	0.00	0.00	(14.11)	00'0	12,128.02
3004 Assessor's Amendment 79 Fund	71,919.35	0.00	0.00	48.18	00.00	00:00	0.00	0.00	0.00	00.00	(0.96)	0.00	71,966.57
3005 County Clerks Cost Fund	28,744.79	1,428.70	0.00	20.11	0.00	00:00	0.00	0.00	0.00	0.00	(28.98)	0.00	30,164.62
3006 *Recorders Cost Fund	407,512.52	36,817.00	892.60	293.66	00.0	0.00	0.00	(8,042.45)	0.00	0.00	(742.21)	0.00	436,731.12
3008 * Co Library	1,089,920.88	0.00	00'0	852,33	242,407.87	00'0	0.00	0.00	0.00	00'0	(4,865.22)	0.00	1,328,315.86
3012 Child Support Cost Fund	6,113.62	18.00	00.0	0.00	00.00	00'0	0.00	00.00	00'0	00'0	(0.36)	0.00	6,131.26
3017 Detention Facilities M & O Fund	3,664,304.54	238,103.26	0.00	2,433.17	00.00	00'0	0.00	0.00	(108,012.46)	0.00	(4,810.73)	00'0	3,792,017.78
3019 * Boating Sfty & Enforcement	11,976.74	0.00	0.00	8.02	00.00	0.00	0.00	0.00	0.00	00.0	(0.16)	00'0	11,984.60
3020 * Emergency 9-1-1 Fund	0.24	31,760.43	0.00	11.75	0.00	0.00	0.00	00'0	(31,125.46)	0.00	(635.44)	0.00	11.52
3022 * Emergency Vehicle Fund	14,810.33	402.62	00'0	10.11	00'0	0.00	0.00	00.00	0.00	C.00	(8.25)	0.00	15,214.81
3025 * Pros Atty Victim Witness	255,873.16	1,938.71	0.00	3,818.23	00.00	00.00	0.00	(2,328.36)	0.00	00.0	(42.25)	0.00	259,259,49
3026 *Indigent Criminal Defense Fund	244,935.56	4,896.47	0.00	466.59	00'0	0.00	00'0	(2,939.29)	00.00	C.00	(90.70)	0.00	247,268.63
3027 District Court Cost	51,955.68	1,189.82	0.00	3,683.06	00.00	0.00	0.00	00'0	0.00	C.00	(24.55)	0.00	56,804.01
3028 * Adult Drug Ct Fund	36,660.82	289.80	0.00	24.74	00.00	0.00	0.00	0.00	00:00	C.00	(6.30)	00:00	36,969.06
3031 Circuit Ct Juve Div/Juve Pro Fee Fund	4,078.55	536.00	0.00	2,98	00'0	00.00	0.00	0.00	00.00	C.00	(10.78)	0.00	4,606.75
3032 Juvenile Ct Representation	4,904.60	0.00	0.00	00'0	0.00	00:0	0.00	00'0	0.00	00'3	00'0	0.00	4,904.60
3036 *Recycling Fund	7,153.98	68,963.71	1,338.90	30.08	0.00	0.00	0.00	(14,074.81)	0.00	00:0	(1,379.88)	0.00	62,031.98
3039 Circuit Clerk Commission Fund	4,251.63	374.00	0.00	3.07	0.00	00.00	0.00	0.00	0.00	00.0	(7.54)	0.00	4,621.16
3042 Assessor's Late Assessment Fee Fund	5,947.13	0.00	0.00	00'0	779.50	00'0	0.00	0.00	0.00	0.00	(15.59)	00.00	6,711.04
3046 ""American Rescue Plan Fund	1,037,372.36	0.00	0.00	00'0	00'0	00'0	0.00	(44,330.20)	00:00	0.00	00.00	00.00	993,042.16
3401 * Juvenije Justice Education	471,754.20	51,544.31	3,318.77	331,45	0.00	00.0	0.00	(57,465.90)	00.00	00'0	(6.63)	0.00	469,476.20
3402 * Reserve Fund-Rural Fire Protection	60,010.00	0.00	0.00	00.00	00'0	0.00	0.00	0.00	0.00	00'0	00:00	0.00	60,010.00
3403 * MECA (Metro Emer Comm Assn)	393,264.29	76,100.84	7,587.10	57,183.89	0.00	0.00	0.00	(158,667.03)	0.00	0.00	(4.97)	00'0	375,464.12
3404 9-1-1 Emergency Sys Reserve	13,956.27	00'0	0.00	9.35	0.00	0.00	0.00	00.00	0.00	0.00	(0.19)	00'0	13,965.43
3405 9-1-1 CMRS Fund	664,048,99	00'0	0.00	444.95	0.00	0.00	0.00	00:00	00'0	0.00	(8.89)	00:00	664,485.05
3406 * Insurance Reimbursement Fund	9,671.59	0.00	0.00	00'0	0.00	00.0	0.00	00'0	00'0	00'0	0.00	0.00	9,671.59
3409 Jail Operation Fund	104,717.39	10,527.23	0.00	185,66	0.00	0.00	0.00	00:0	00'0	0.00	(212.05)	0.00	115,218.23
3410 Judicial Enhancement	0.00	0.00	0.00	00'0	0.00	0.00	0.00	00'0	0.00	0.00	0.00	0.00	00.00
3411 * Economic Development Sales Tax	0.00	0.00	0.00	0.00	0.00	0.00	0.00	0.00	0.00	0.00	0.00	0.00	0.00

Parameters: Date Range: 11/1/2021-1	11/1/2021-11/30/2021	Selected Funds:	: 151	✓ Summary	<u>≻</u>								
Fund - Revenue Code	Beginning	Cash	Void		Tax Transfer	Com	Void			Tax Transfer	Com	Other	Ending
	Balance	Receipts	Checks	'n	п	Earned	Receipts W	Receipts Warrants Paid	Transfer Out	Out	Charged	Checks	Balance
3412 1st Div Crt Ct Jury Assess Fee	0.00	00.00	00.00	00.0	0.00	0.00	00'0	00.00	0.00	00'0	00.00	00.00	0.00
3414 Waste Tire Fcity Closure Cost Fund	3,740.00	00'0	0.00	0.00	00.00	0.00	0.00	0.00	0.00	00'0	0.00	0.00	3,740.00
3501 * Courthouse Sec Fund	16.74	0.00	0.00	0.01	0.00	0.00	0.00	0,00	0.00	0.00	0.00	0.00	16.75
3502 * Victims Of Crime Fund	31,272.99	8,203.91	892.60	0.00	00.00	0.00	0.00	(11,485.90)	0.00	0.00	0.00	0.00	28,883,60
3505 ** JC Drug Ct Accountability Grnt Fund	2,397.78	132.14	00.00	0.00	00.00	0.00	0.00	(1,490.00)	0.00	0.00	0.00	0,00	1,039.92
3506 "Fire Prevention & Safety Fund	0.68	0.00	00'0	00.0	00.00	0.00	00'0	00'0	0.00	00'0	0.00	0.00	0.68
3507 *Treasury Equitable Sharing Grant Program	00:00	0.00	0.00	00'0	0.00	0.00	0.00	00:00	0.00	0.00	0.00	00'0	00.00
3508 * Organized Crime Enf (Old LLEBG)	99,657.80	226.96	00'0	0.00	00:00	0.00	0.00	0.00	0.00	0.00	00.00	0,00	99,884.76
3509 *Justice Equitable Sharing Program Grant	16,574.69	0.00	0.00	0.00	00.00	0.00	0.00	00.00	0.00	0.00	0.00	0.00	16,574.69
3510 * Recycling Res Recovery Grant Fund	120,655.27	0.00	0.00	0.00	00.00	00.00	0.00	(4,510.69)	0.00	0.00	00.0	0.00	116,144.58
3512 *E-Waste Grant Fund	00'0	00.0	00'0	0.00	00.00	0.00	0.00	00.0	0.00	0.00	00.00	0.00	00.00
3513 **Opioid Program Category 2	461,00	0.00	446,30	12,062.96	00.00	0.00	0.00	(12,970.26)	0.00	00.00	00.00	0.00	00'0
3514 **Opiod Program Category 4	00.00	0.00	00:00	3,451.20	00'0	00'0	0.00	(3,451,20)	00'0	00.0	0.00	0.00	00.00
3515 **Hazard Mitigation Grant Program	00:00	0.00	00.0	0.00	00.00	0.00	00.00	0.00	00.00	0.00	0.00	0.00	00:00
3516 **Flood Mitigation Assistance Grant	0.00	00.00	0.00	0.00	00'0	00'0	0.00	00'0	00.00	0.00	00.00	00.00	0.00
3517 **Flood Mitigation Buy-Out Grant	00'0	00'0	00'0	0.00	00:00	00.00	00.00	0.00	00:00	00'0	00'0	00.00	00'0
3518 *Coronavirus Relief Fund Grant	00'0	0.00	0.00	0.00	00'0	0.00	0.00	0.00	0.00	00.0	00'0	0.00	00'0
3519 *Coronavirus Emergency Supp Funding (C	0.00	0.00	0.00	0.00	00'0	00.00	0.00	00'0	0.00	00:00	0.00	0.00	0.00
3520 * Tucker Community Grant Fund	2,917.00	0.00	0.00	0.00	0.00	00'0	0,00	0.00	0.00	0.00	0.00	00.00	2,917.00
3525 * G.R.I.P. State Grant Fund	0.00	175,000.00	00.0	0.00	00.00	00'0	0.00	0.00	0.00	00.00	0.00	00.00	175,000.00
4800 * Jeff Co Construction	38,405.54	0.00	0.00	25.73	00'0	0.00	0.00	0.00	00.00	00.00	(0.51)	00'0	38,430.76
4801 * Jeff Co Courthouse Bldg	533.66	0.00	0.00	0.36	00'0	0.00	0.00	0.00	00.00	00'0	0.00	00'0	534.02
4802 Municipal Special Projects	00.00	0.00	00'0	00.00	00.00	0.00	0.00	0.00	0.00	0.00	00'0	00'0	0.00
5800 Co Library - Capt Imp	7,042.01	0.00	0.00	00.0	43,270.81	0.00	0.00	00.00	00.00	00'0	(865.41)	(49,447.41)	0.00
6000 Treasurer's Commission	0.00	0.00	0.00	00.0	0.00	120,603.07	0.00	00.00	(120,603.07)	00'0	0.00	00'0	0.00
6002 10% Holdback	2,587,262.47	00'0	00'0	2,691.30	1,864,352,42	00'0	0.00	00:0	00.00	00'0	0.00	00'0	4,454,306.19
6003 Property Tax Relief Fund	0.00	00'0	00.0	00'0	00'0	00'0	0.00	00.00	0.00	0.00	0.00	0.00	00'0
6004 Delinguent Personal Tax	0.00	00:00	00'0	0.00	47,406,06	00'0	0.00	0.00	0.00	(47,406.06)	0.00	0.00	00:00
6005 Delinquent Real Estate Tax	0.00	00'0	00'0	0.00	160,812.22	0.00	0.00	0.00	00'0	(160,812.22)	0.00	0.00	0.00
Jefferson County Treasurer													

Jefferson County Treasurer

Parameters: Date Range: 11/1/200	11/1/2021-11/30/2021	Selected Funds:	151	✓ Summary	ıry								
Fund - Revenue Code	Beginning	Cash	Void		Tax Transfer	Com	Void			Tax Transfer	Com	Other	Ending
	Balance	Receipts	Checks	<u>-</u>	믹	Earned	Receipts W	Receipts Warrants Paid	Transfer Out	Out	Charged	Checks	Balance
6007 State Land Redemption	00:00	36,069.76	0.00	0.00	0.00	0.00	0.00	0.00	20'0	(36,069.76)	0.00	00.00	00'0
6009 * Law Library	123,783.96	5,491.40	0.00	547.67	00:00	00.0	00'0	(1,264.37)	0.00	0.00	(111.54)	0.00	128,447.12
6010 Jefferson Co. Admin Of Justice	0.00	21,990.00	0.00	00.00	0.00	0.00	0.00	00'0	(16,375.80)	0.00	(439.80)	(5,174.40)	00.00
6011 interest Earned	00.00	16,873.39	0.00	00'0	00'0	00.00	00'0	00'0	(16,873.39)	0.00	0.00	00'0	0.00
6013 Common School - Unapportioned	00'0	00'0	0.00	00'0	00'0	0.00	00'0	00'0	0.00	0.00	0.00	00.00	0.00
6016 County Fire Protection Premium Tax Fund	nd 0,00	20,066.63	0.00	00'0	00'0	0.00	00'0	00'0	0.00	0.00	0.00	(20,066.63)	0.00
6017 Co Sheriff's Office Fund	00,0	36,467,28	0.00	00'0	00'0	00.00	0.00	00'0	0.00	0.00	0.00	(36,467.28)	0.00
6400 Advance Tax Collector	16,700,000.00	2,951,283.23	0.00	00'0	18,712,783,37	00:00	0.00	00'0	0.00	(37,634,066.60)	0.00	0.00	730,000.00
6407 Delinquent Lot Clearance	0.00	0.00	0.00	0.00	93.88	00'0	0.00	00.00	0.0C	(93.88)	0.00	0.00	0.00
6408 Delinquent Utility Tax	00.0	00:0	0.00	00.00	00'0	0.00	00'0	00'0	0.00	0.00	0.00	00.0	00'0
6409 Delinquent Improvement Tax	00.00	0.00	0.00	00.00	187.70	00:00	00'0	00.00	0.00	(187.70)	0.00	00.0	0.00
6410 Tax Protest Fund	0.00	0.00	0.00	0.00	00.00	00:00	00'0	0.00	0.00	00'0	0.00	00.00	0.00
6600 Pine Bluff - General	11,957.36	00'0	0.00	164.97	653,530.91	00'0	0.00	0.00	0.00	00'0	(1,634,23)	(663,854.45)	164.56
6601 Pine Bluff - Road	3,587.18	0.00	00.00	49.23	194,977.88	00'0	0.00	00.00	0.00	0.00	(487.57)	(198,077.61)	49.11
6602 Pine Bluff - Library	3,826.37	0.00	0.00	52.51	207,957,63	00:00	0.00	00.00	0.00	0.00	(520.02)	(211,264.11)	52.38
6603 Pine Bluff - Policemen	2,391,44	0.00	0.00	32.81	129,949,60	00'0	00.00	00.00	0.00	00'0	(324.97)	(132,016.18)	32.72
6604 Pine Bluff - Fíremen	2,391.44	0.00	0.00	32.81	129,949.60	0.00	00'0	00'0	0.00	00.0	(324.97)	(132,016.16)	32.72
6605 Pine Bluff - Bonds	00'0	00:00	0.00	0,00	00'0	00:00	00.00	00'0	0.00	00:00	00'0	0.00	00:00
6606 Pine Bluff Lib - Capt Imp	00'0	0.00	0.00	00.00	388,908,10	00.00	0.00	00:00	0.00	00'0	(972.28)	(387,935.82)	0.00
6610 Altheimer - General	0:30	0.00	0.00	1.22	4,995.05	00.00	00.00	00'0	0.00	0.00	(12.48)	(4,982.87)	1.22
6611 Altheimer - Road	00'0	0.00	0.00	0.37	1,498.98	00'0	00:00	00'0	0.00	0.00	(3.74)	(1,495.33)	0.37
6620 Humphrey - General	0.02	0.00	0.00	0.26	1,062.96	00'0	00'0	0.00	0.00	0.00	(2.66)	(1,060.32)	0.26
6630 Redfield - General	0.32	00.00	0.00	3.74	15,246.70	00.0	00:00	0.00	0.00	0.00	(38.13)	(15,208.90)	3.73
6631 Redfield - Road	0.10	00'0	0.00	1.12	4,574.73	0.00	00'0	0.00	0.00	0.00	(11.43)	(4,563.40)	1.12
6640 Sherrill - General	0.01	00.00	0.00	0.14	602.82	0.00	0.00	00.00	0.00	0.00	(1.51)	(601.32)	0.14
6650 Wabbaseka - General	0.02	0.00	0.00	0.37	1,538.20	0.00	00'0	0.00	J0:0	0.00	(3.84)	(1,534.38)	0.37
6660 White Hall - General	1.54	0.00	0.00	34.71	141,637.78	00'0	0.00	0.00	0.00	00.0	(354.18)	(141,285.23)	34.62
6661 White Hall - Road	0,46	00'0	0.00	10.42	42,494.95	00.00	0.00	0.00	0.00	00'0	(106.26)	(42,389.17)	10.40
6700 Pine Bluff SD 3	66.94	3,351,844.64	0.00	1,373.60	5,604,825.57	0.00	0.00	(3,351,844.64)	0.00	0.00	(14,015.52)	(5,590,880.43)	1,370.16
H													

Jefferson County Treasurer

General Ledger Balances by Fund -- Month 11 (FY2021)


		•			_	•							
Parameters: Date Range:	Date Range: 11/1/2021-11/30/2021	Selected Funds:	151	Summary Summary	2								
Fund - Revenue Code	Beginning Balance	Cash Receipts	Void Checks	Transfer In	Tax Transfer In	Com	Void Receipts V	Void Receints Warrants Daid	Tranefor Out	Tax Transfer	Com	Other	Ending
6710 Dollarway SD 2	27.70	1,315,502.27	00.00	527.47	2,152,252.98	0.00	0.00	(1,315,502.27)	0.00	0.00	(5,381.96)	(2,146,900.04)	526.15
6720 Aitheimer Unified SD 22	0.01	0.01	0.00	00.00	0.00	0.00	0.00	(0.01)	0.00	00'0	0.00	(0.01)	0.00
6730 Watson Chapel SD 24	18,92	631,062.65	0.00	211.48	862,907.59	0.00	0.00	(631,062.65)	00.0	0.00	(2,157.79)	(860,769,25)	210.95
6740 White Hall SD 27	100,688,32	2,289,054.60	0.00	922.27	3,598,132.77	0.00	0.00	(2,289,054.60)	00.0	0.00	(8,997.65)	(3,689,825.75)	919.96
6750 Humphrey-DeWitt SD	2.33	128,277.26	0.00	47.90	195,467.69	0.00	0.00	(128,277,26)	00.0	00.0	(488.78)	(194,981.36)	47.78
6760 Arkansas Co SD 1	00'0	0.00	00.00	0.00	0.00	00'0	0.00	0.00	0.00	00.0	0.00	00.00	00:00
6800 Cousart Bayon	0.22	0.00	0.00	4.19	17,055.14	0.00	0.00	00'0	0.00	0.00	(22.17)	(17,033.19)	4.19
6801 Drainage District #4	0.01	0.00	0.00	0.64	2,578.73	0.00	0.00	00:00	00.00	00'0	(3.35)	(2,575.39)	0,64
6802 Drainage District #7	0.01	0.00	0.00	0.35	1,434.24	00'0	0.00	00:00	0.00	00.00	(1.85)	(1,432.39)	0.35
6803 Farrelly Lake Levee Dst	0.08	00:00	00.0	3,43	13,968.64	00:0	00'0	00'0	00.0	00.00	(18.16)	(13,950.56)	3.43
6804 Five Forks Drainage Dst	0.00	00.00	0.00	1.07	4,372.65	00'0	00'0	00'00	00.0	00.00	(5.47)	(4,367.18)	1.07
6805 Flat Bayou Drainage Dst	0.08	0.00	00.00	1.26	5,145,46	0.00	0.00	00'0	00'0	0.00	(69.9)	(5,138.85)	1.26
6806 Frenchtown-Auburn Levee	0.17	0.00	00'0	3.12	12,736.14	0.00	00.00	0.00	0.00	0.00	(16.56)	(12,719.75)	3.12
6807 Grady-Gould Watershed	0.03	0.00	00'0	0.17	691.77	00'0	00'0	00'0	00.00	0.00	(0.90)	(690.90)	0.17
6808 Harding Drainage Imp Dst	0.09	0.00	00.00	1.40	5,677.70	0.00	0.00	0.00	00.0	00'0	(7.38)	(5,670,41)	1.40
6810 Levee District #3	0.00	0.00	00'0	0.50	2,029.22	00'0	00'0	0.00	0.00	0.00	(2.64)	(2,025.58)	0.50
6811 New Gascony Levee Dst	0.02	0.00	00'0	1.45	5,923.16	00'0	0.00	00.00	0.00	0.00	(7.70)	(5,915.48)	1.45
6812 Pinewood Sewer Imp Dst	0.02	0.00	0.00	0.53	2,167.92	0.00	0.00	00.0	0.00	0.00	(2.71)	(2,165.23)	0.53
6813 Plum Bayou Levee Ost	0.54	0.00	00:00	8.59	35,006.12	0.00	0.00	0.00	00.00	0.00	(45.52)	(34,961.15)	8.58
6814 Plum Bayou Irrigation Dst	90'0	0.00	00:00	0.48	1,957.41	0.00	0.00	0.00	0.00	0.00	(2.54)	(1,954.93)	0.48
6815 Salt Bayou Drainage Dst	0.03	0.00	0.00	0.91	3,694.12	0.00	0.00	00.0	0.00	0.00	(4.80)	(3,689.35)	0.91
6817 Sub Dst 1 - Bradley Slough	0.03	0.00	00:00	0.80	3,286.81	0.00	0.00	0.00	00:00	00.0	(4.27)	(3,282.57)	08'0
6818 Suburbia Sewer Imp #11	9,749.18	00'0	0.00	6.02	1,240.20	0.00	0.00	0.00	0.00	C.00	(1.61)	(5,703.00)	5,290.79
6819 Timber Tax	0.17	00:0	00.0	5.06	20,641.14	0.00	0.00	0.00	00'0	00.0	(26.84)	(20,614.47)	5.06
6820 Waterloo Drainage Dst	0.10	0.00	0.00	1.57	6,398.96	0.00	0.00	0.00	0.00	00.0	(8.32)	(6,390.74)	1.57
6821 Bayou Meto Water Mgmt Imp Dist	Dist 0.23	0.00	00.00	5.93	24,169.45	0.00	0.00	00'0	0.00	00.0	(31.42)	(24,138.26)	5.93
6822 Country Estates POI Dist	0.00	0.00	0.00	0.00	0.00	0.00	0.00	0,00	00:0	0.00	0.00	0,00	00.00
6823 Sewer Improvement Dst #39	00'00	0.00	0.00	0.00	00'00	0.00	00'0	0.00	0.00	0.00	0.00	0,00	00.00
6824 Village At Redfield Project	0.04	0.00	00.0	0.13	516.62	0.00	0.00	0.00	0.00	0.00	(0.67)	(515.99)	0.13
Jefferson County Treasurer	Tēr												

12/6/2021 1:23 PM Report Code; 3 - Full

General Ledger Balances by Fund -- Month 11 (FY2021)

Parameters: Date Range:	11/1/2021-11/30/2021	Selected Funds: 151	: 151	✓ Summary								
Fund - Revenue Code	Beginning		Void	Transfer Tax Transfer	nsfer Com	n Void	ā		Tax Transfer	Con	Other	Ending
	Balance	Receipts	Checks	드	In Earned		Receipts Warrants Paid Transfer Out	Transfer Out	Out	Charged	Checks	Balance
6825 Long Lake Drn Dst	0.00	00.0	00'0	0.00	11.52 0.00		00.0	0.00	0.00	(0.01)	(11.51)	0.00
6826 Linwood Moscow FD Residential	al 0.00	0.00	0.00	0.00 2,5	2,575.57 0.0	0	00.0	0.00	0.00	(3.35)	(2,572.22)	0.00
6827 Linwood Moscow FD Commercial	iai 0.00	0.00	0.00	0.00	,350.00 0.0	0	00.00	0.00	0.00	(1.76)	(1,348.24)	0.00
6828 Southeast FD Residential	0.00	0.00	0.00	0.00	2,740.50 0.0	0	00.00	0.00	0.00	(3.56)	(2,736.94)	00.00
6829 Southeast FD Commercial	0,00	00.0	00.00	0.00 2,5	2,520.00 0.00	_	0.00 0.00	0.00	0.00	(3.28)	(2,516.72)	0.00
6830 Tucker Lake Levee Drainage Dist	5t 0.00	00:00	00.00	0.00	16,219.80 0.00	ō 0	00'0 00'0	0.00	0.00	(21.09)	(16,198.71)	0.00
Totale for All Errode		\$12,852,605.93		\$581,145.58	\$120,603.07	7	(\$9,982,760.89)		\$37,878,636.22)	<u>(\$)</u>	(\$14,751,404.90)	
	36,059,161.26		\$57,553.25	\$37,878,636.22	36.22	(\$520.89)	(6	(\$581,145.56)	~	(\$120,603.07)		24,234,633.76

Jefferson County Treasurer



Vonysha Goodwin

Jefferson County Treasurer

TREASURER'S CERTIFICATION

I, Vonysha Goodwin, Treasurer of Jefferson County, Arkansas, do hereby certify that the following report is true and correct to the best of my knowledge and belief.

Vonus ha boodwer, Subscribed and sworn to before me this the 10th day of January, 2022.

E-MAIL: jeffersontrevgoodw@sbcglobal.net

JEFFERSON COUNTY TREASURER'S REPORT Financial Highlights December, 2021

** NEW COLUMN

		1/1/2021	12/31/2021	12/31/2020	2021	2020	DIFF(-)+ AT A GLANCE
2	ALL FUNDS COMBINED BALANCE	16,568,741.33	20,161,357.17	16,568,741.33	100 150 047 05	00 042 055 05	17 240 001 20
3 4 5	RECEIPTS EXPENDITURES		3,434,791.45 7,508,068.04	3,884,974.69 5,454,796.10	108,163,047.06 97,787,085.65	90,913,055.86 82,541,987.69	17,249,991.20 15,245,097.96
6	CO. GENERAL FUND-1000						
	BALANCE REVENUE PROJECTIONS	3,498,583.94	4,602,626.33	3,498,583.94			
	APPROPRIATION	10,517,712.00 9,140,367.35	10,517,712.00° 9,400,217.72	9,613,112.00 8,636,672.76			
	RECEIPTS	.,,	2,778,757.18	2,389,010.48	10,581,884.04	9,137,053.71	1,444,830.33
	EXPENDITURES		2,009,430.70	1,421,918.02	10,238,910.55	8,962,757.71	1,276,152.84
12 13	AVAILABLE FOR APPROPRIATION	1	126,407.01	75,811.97			
14	CO. ROAD FUND-2000						
	BALANCE	2,246,693.85	1,493,338.70	2,246,693.85			
	REVENUE PROJECTIONS	6,307,100.00	6,307,100.00	5,266,800.00			
	APPROPRIATION	5,228,426.93	5,557,986.71	4,416,934.39	F 707 000 07	4 672 920 10	720 050 04
	RECEIPTS EXPENDITURES		421,334.26 1,011,611.65	460,281.13 361,684.72	5,392,898.03 5,991,105.83	4,672,839.19 3,810,186.28	720,058.84 2,180,919.55
	AVAILABLE FOR APPROPRIATION	I	118,403.29	323,185.61	3,332,203.03	5,020,200,20	2,200,220,00
21			·	•			
22	CO. ADULT JAIL FUND-1813						
	BALANCE	13,418.93	14,590.24	13,418.93			
	REVENUE PROJECTIONS APPROPRIATION	5,000,000.00 4,135,856.97	5,000,000.00 4,248,097.36	3,547,050.00 3,142,435.36			
	RECEIPTS	4,233,030,37	285,359.75	262,841.68	2,661,479.18	2,842,595.66	(181,116.48)
27	EXPENDITURES		270,798.28	249,442.62	2,660,275.07	2,843,866.11	(183,591.04)
	AVAILABLE FOR APPROPRIATION	1	251,902.64	49,909.64			
29 30	DISTRICT COURT FUND-1819	3			•		
	BALANCE	4.46	5,429.35	4.46			
32	REVENUE PROJECTIONS	585,000.00	585,000.00	785,000.00			
	APPROPRIATION	520,734.70	534,113.84	671,067.07			(n. n. n
	RECEIPTS		45,798.52	31,186.74	434,201.97	436,476.26 436,472.94	(2,274.29) (7,696.20)
	EXPENDITURES AVAILABLE FOR APPROPRIATION	r	45,524.71 <i>0.00</i>	31,185.87 <i>35,432.93</i>	428,776.74	450,472.54	(7,050.20)
37	7,77,12 1322 7 0117 11 11 11 11 11 11 11 11		5.55	25,722.25			
38							
	JUVENILE JUSTICE FUND-180		4 222 04	20 612 66			
	BALANCE REVENUE PROJECTIONS	28,613.66 1,224,267.00	4,332.84 1,224,267.00	28,613.66 1,194,500.00		•	
	APPROPRIATION	1,604,961.85	2,560,197.90	1,075,002.03			
43	RECEIPTS	, ,	88,492.58	70,821.98	1,147,808.77	1,188,257.89	(40,449.12)
	EXPENDITURES		84,172.10	109,882.75	1,045,994.25	1,169,577.86	(123,583.61)
45 46	AVAILABLE FOR APPROPRIATION	r	0.00	47.97			
	DETENTION FACILITIES M &	O FUND-3017					
	BALANCE	2,720,836.80	3,878,167.65	2,720,836.80			
	REVENUE PROJECTIONS	4,633,000.00	4,633,000.00	2,633,000.00			
	APPROPRIATION	4,135,856.97	4,135,856.97	2,302,200.00	2 402 727 02	2 540 620 07	(24.004.04)
	RECEIPTS EXPENDITURES		274,229.76 188,079.89	259,404.13 218,254.61	2,483,737.93 1,482,416.78	2,518,638.97 1,776,706.05	(34,901.04) (294,289.27)
	AVAILABLE FOR APPROPRIATION	•	33,843.03	0.00	1, .02, 420.70	2,2,	(== -,====== /)
54							
	PUBLIC SAFETY SALES TAX F			aan			
	BALANCE REVENUE PROJECTIONS	995,787.88	1,346,734.50	995,787.88			
	APPROPRIATION	2,930,500.00 2,458,133.94	2,930,500.00 2,566,362.82	2,800,000.00 2,675,178.97			
	RECEIPTS	.,,	287,911.81	265,602.16	2,811,905.98	2,588,417.60	223,488.38
	EXPENDITURES		294,488.43	109,476.49	2,182,135.49	2,091,819.13	90,316.36
61 62	AVAILABLE FOR APPROPRIATION	•	71,087.18	0.00			
	INTEREST EARNED-6011		9,144.89	7,302.47	100,079.38	117,228.50	(17,149.12)

Bank Ledger

Jefferson County Treasurer Bank Name	Account Num	Last Transaction Date	Balance (12/31/2021)
5001 - Simmons Bank	5001	12/31/2021	7,228,121.44
5003 - Relyance Bank @ .8%	5003	12/31/2021	9,099,745.31
5005 - SFNB Federal Grants Account	5005	12/28/2021	875,219.64
5021 - SFNB Check/Warrant Account	5021	12/30/2021	8,270.78
5067 - SFNB T-Note; 7/26/24 @1.500	5067		0.00
5075 - SFNB T-Note; 2/26/2021 @1	5075		0.00
5076 - SFNB T-Note; 3/30/21@ 1.00	5076		0.00
5077 - SFNB T-Note; 3/30/21@ 1.12	5077		0.00
5078 - SFNB T-Note; 4/28/21 @1.12	5078		0.00
5079 - SFNB T-Note; 4/28/23 1.25 St	5079		0.00
5080 - SFNB T-Note; 9/12/2021 @ 1	5080		0.00
5081 - SFNB T-Note; 9/3/2021 @ 1.8	5081	9/29/2021	0.00
5082 - SFNB T-Note; 9/9/2021 @ 1.8	5082		0.00
5083 - SFNB T-Note; 11/15/2021 @	5083	12/30/2021	0.00
5084 - SFNB T-Note; 11/15/2021 @1	5084	12/30/2021	0.00
5085 - SFNB T-Note; 11/15/2021 @	5085	12/30/2021	0.00
5086 - SFNB T-Note; 11/19/2021 @	5086	12/30/2021	0.00
5087 - SFNB T-Note; 1/18/2022 @ 1	5087	1/1/2021	200,000.00
5088 - SFNB T-Note; 1/18/2022 @ 1	5088	1/1/2021	200,000.00
5089 - SFNB T-Note; 1/31/2022 @ 1	5089	1/1/2021	200,000.00
5090 - SFNB T-Note; 1/28/2022 @ 1	5090	1/1/2021	200,000.00
5091 - SFNB T-Note; 01/31/2022 @	5091	1/1/2021	200,000.00
5092 - SFNB T-Note; 3/28/2022 @ 1	5092	1/1/2021	245,000.00
5093 - SFNB T-Note; 4/21/22 @ 1.05	5093	1/1/2021	10,000.00
5094 - SFNB T-Note; 5/12/22 @ 0.60	5094		0.00
5095 - SFNB T-Note; 5/16/22 @ .50	5095	3/31/2021	0.00
5096 - SFNB T-Note; 5/19/22 @ .35%	5096	1/1/2021	55,000.00
5097 - SFNB T-Note; 12/2/2020 @ .1	5097	1/1/2021	245,000.00
5098 - SFNB T-Note; 3/25/2021 @ .1	5098	3/31/2021	200,000.00
5099 - SFNB T-Note; 9/20/21 @ .35%	5099	9/29/2021	245,000.00
5100 - SFNB T-Note; 12/08/2021 @	5100	12/30/2021	245,000.00
5101 - SFNB T-Note; 11/17/2021 @	5101	12/30/2021	215,000.00
5102 - SFNB T-Note; 11/12/2021 @	5102	12/30/2021	245,000.00
5103 - T-Note; 11/12/2021 @ .45%	5103	12/30/2021	245,000.00
			Tot: \$20,161,357.17

Printed: 1/10/2022 10:53:13 AM Page 1 of 1

Parameters: Date Range: 12	12/1/2021-12/31/2021	Selected Funds:	151	✓ Summary	<u>~</u>								
Fund - Revenue Code	Beginning	Cash	Void	Transfer .	Tax Transfer	Com	Void			Tax Transfer	Сод	Other	Ending
	Balance	Receipts	Checks	_	u	Earned	Receipts V	Receipts Warrants Paid	Transfer Out	Ont	Charged	Checks	Balance
1000 * County General Fund	3,833,299.85	138,700,58	9,928.07	462,164.51	2,177,892.09	00.0	0.00	(1,330,026.45)	(544,797.13)	(101,413.78)	(42,989.05)	(132.36)	4,602,626.33
1005 **Coronavirus Relief Fund	323.72	00:00	0.00	0.00	0.00	0.00	00'0	00:00	0.00	0.00	0.00	00'0	323.72
1006 **Coronavirus Relief Cares ACT	0.00	0.00	0.00	00.00	0.00	0.00	00'0	00.00	0.00	0.00	0.00	00'0	0.00
1801 Mtg Revenue Bond	13,615,44	0.00	0.00	0.00	0.00	0.00	0.00	00.00	00:00	00'0	0.00	00'0	13,615.44
1802 County Casino Revenue	0.00	141,499.52	0.00	19,913.52	0.00	0.00	0.00	00'0	(138,669.53)	00.00	(2,829.99)	00'0	19,913.52
1803 * Juvenile Justice Center	12.36	52,311.60	0.00	36,180.98	00'0	0.00	00'0	(83,218.72)	0.00	0.00	(953.38)	00'0	4,332.84
1804 * Solid Waste Contract Fund	0.00	0.00	0.00	127,296.84	0.00	0.00	00'0	(114,007.25)	0.00	0.00	(0.19)	00:00	13,289.40
1805 * Sales Tax/Public Safety Fund	1,353,311.12	248,397.95	0.00	39,513.86	00'0	0.00	0.00	(212,987.96)	(76,522.65)	0.00	(4,977.82)	00.00	1,346,734.50
1806 * Jeff Co Adult Jail Medical Fund	49,916.84	0.00	0.00	22.99	0.00	0.00	00'0	0.00	0.00	0.00	(0.37)	0.00	49,939.46
1807 RMC - District Court	0.00	13,071.63	0.00	0.00	00'0	0.00	0.00	0.00	0.00	00.00	0.00	(13,071.63)	0.00
1808 * Environmental Enforcement Officer	cer 24,585.57	279.00	0.00	107.14	00'0	0.00	00'0	(7,109.66)	0.00	0.00	(5.74)	00.00	17,856.31
1809 * FINS & Truancy Fund	60,512.45	10,184.10	0.00	25.18	0.00	0.00	00'0	(25,931.09)	0.00	0.00	(0.38)	0.00	44,790.26
1810 * Jury Fees Fund	0.00	0.00	75.00	279.32	0.00	0.00	0.00	(354.23)	00'0	0.00	00.0	.0.00	0.09
1811 * Postage Fund	3,940.88	0.00	0.00	0.00	00'0	0.00	0.00	00'0	0.00	0.00	0.00	0.00	3,940.88
1812 * Solid Waste	336,632.28	0.00	0.00	22,704.84	0.00	0.00	0.00	(24,350.36)	(127,287.02)	0.00	(2.13)	0.00	207,697.61
1813 * Jeff. Co. Adult Jail Fund	28.77	87,425.46	8.96	197,934.29	0.00	0.00	00'0	(268,868.54)	00'0	0.00	(1,734.70)	(204.00)	14,590.24
1814 Jeff Co Emergency Reserve Fund	540,298.97	699,673.35	0.00	104,002.15	0.00	00'00	0.00	0.00	00:0	0.00	00'0	0,00	1,343,974.47
1815 * Jeff Co Hosp Insurance	14,146.44	3,145.55	0.00	6.96	0.00	0.00	0.00	(1,468.94)	00.00	00.00	(0.11)	0.00	15,829.90
1816 Stop-Loss insurance	2,436.21	0.00	0.00	0.00	0.00	0.00	00:0	0.00	0.00	00.00	0.00	0.00	2,436.21
1817 * Jeff Co Workers Comp	17,657.47	0.00	0.00	8.14	0.00	0.00	0.00	0.00	0.00	00.00	(0.13)	0.00	17,665.48
1818 * Jeff Co Unemploy Insurance	466.93	0.00	0.00	0.21	0.00	0.00	0.00	0.00	00.0	00.00	00.00	0.00	467.14
1819 * District Court Fund	5,155.54	1,118.17	, 0.00	44,680.35	0.00	0.00	0.00	(44,674.64)	00:00	00.0	(0.07)	(850,00)	5,429,35
1900 ** Tri-Co Drug Task Force Grant Fund	und 61,248.99	4,380.18	0.00	0.00	0.00	0.00	00'0	(4,932.46)	00.00	0.00	0.00	00'0	60,696.71
1901 ** Fins & Truancy Grant Fund	36,472.41	0.00	180.00	00'0	0.00	0.00	0.00	(23,477.51)	00.00	0.00	0.00	0.00	13,174.90
1910 **Tri-Co Drug Task Force Seized Assets	Assets 110,574.83	280.00	0.00	0.00	0.00	0.00	0.00	0.00	00.00	0,00	0.00	0.00	110,854.83
2000 * County Road	2,083,616.09	234,277.59	773.13	67,304.15	119,752.52	0.00	00.00	(947,062.60)	(58,534,12)	C.00	(6,748.51)	(39.55)	1,493,338.70
2003 County Wholesale Fuel Tax	450,227.57	18,818.21	0.00	3,098.22	00:00	0.00	00:0	0.00	0.00	0.00	(376.36)	0.00	471,767.64
3000 * Co. Treasurers Automation Fund	127,723.80	0.00	0.00	20,271.80	00'0	0.00	00'0	(7,198.43)	0.00	00'0	(0.93)	00.00	140,796.24
3001 *Collectors Auto Fund	214,542.42	00'0	0.00	99.65	101,413.78	0.00	00'0	(9,171.27)	0.00	00'0	(1.57)	0.00	306,883,01
Jefferson County Treasurer													

General Ledger Balances by Fund -- Month 12 (FY2021)

Tax Transfer Set Transfer Set Transfer
Void Receipts Warrants Paid
Com Void Earned Receipts
Transfer Tax Transfer In In
Void Tra Checks
Beginning Cash Balance Receipts
4

Parameters: Date Range: 12/1/2021-12/31/2021	2/31/2021	Selected Funds:	151	✓ Summary	×								
Fund - Revenue Code	Beginning	Cash	Void	Transfer Tax Transfer	ax Transfer	Com	Void			Tax Transfer	Com	Other	Ending
	Balance	Receipts	Checks	드	=	Earned	Receipts W	Receipts Warrants Paid	Transfer Out	Ont	Charged	Checks	Balance
3412 1st Div Crt Ct Jury Assess Fee	0.00	00'0	0.00	0.00	00'0	00.00	0.00	00'0	00'0	0.00	0.00	0.00	00'0
3414 Waste Tire Folly Closure Cost Fund	3,740.00	00'0	0.00	00'0	0.00	0.00	00:0	00'0	0.00	0.00	0.00	0.00	3,740.00
3501 * Courthouse Sec Fund	16.75	0.00	0.00	0.11	0.00	0.00	0.00	00.00	0.00	0.00	0.00	0.00	16.86
3502 * Victims Of Crime Fund	28,883.60	11,728.70	00'0	0.00	0.00	00'0	00'0	(12,544.57)	0.00	0.00	0.00	0.00	28,067.73
3505 ** JC Drug Ct Accountability Grnt Fund	1,039.92	0.00	0,00	0.00	0.00	0.00	00.0	(45.00)	0.00	00'0	00'0	00'0	994.92
3506 **Fire Prevention & Safety Fund	0.68	0.00	0.00	0.00	0.00	0.00	0.00	0.00	0.00	0.00	0.00	00'0	0.68
3507 *Treasury Equitable Sharing Grant Program	0.00	0.00	0.00	0.00	0.00	00'0	0.00	0.00	0.00	0.00	0.00	0.00	0.00
3508 * Organized Crime Enf (Old LLEBG)	99,884.76	00'0	0.00	0.00	0.00	0.00	0.00	0.00	0.00	0.00	0.00	0.00	99,884.76
3509 *Justice Equitable Sharing Program Grant	16,574.69	00.0	0.00	0.00	0.00	0.00	0.00	0.00	0.00	00'0	0.00	0.00	16,574.69
3510 * Recycling Res Recovery Grant Fund	116,144.58	0.00	0.00	00.0	0.00	0.00	0.00	00:00	00.00	0.00	0.00	0.00	116,144.58
3512 *E-Waste Grant Fund	00'0	00'0	0.00	00'0	00'0	0.00	00.00	0.00	0.00	00'0	0.00	0.00	0.00
3513 **Opioid Program Category 2	0.00	267.80	0.00	17,173.92	00.0	0.00	0.00	(17,173.92)	0.00	00:00	0.00	0.00	267.80
3514 **Opiod Program Category 4	0.00	00.0	0.00	3,463.61	0.00	0.00	0.00	(3,463.61)	0.00	0.00	0.00	0.00	0.00
3515 **Hazard Mitigation Grant Program	0.00	00'0	0.00	0.00	0.00	0.00	0.00	0.00	0.00	00'0	0.00	0.00	00.0
3516 **Flood Mitigation Assistance Grant	0.00	15,000.00	0.00	0.00	00.00	0.00	0.00	0.00	0.00	0.00	0.00	00.0	15,000.00
3517 **Flood Mitigation Buy-Out Grant	0.00	0.00	0.00	28,690.40	0.00	0.00	0.00	(28,690.40)	00.00	00.0	0.00	0.00	00:0
3518 *Coronavirus Relief Fund Grant	0.00	0.00	0.00	0.00	0.00	0.00	0.00	0.00	0.00	0.00	0.00	0.00	0.00
3519 *Coronavirus Emergency Supp Funding (C	0.00	00:00	0.00	0.00	0.00	0.00	0.00	0.00	0.00	00'0	0.00	0.00	0.00
3520 * Tucker Community Grant Fund	2,917.00	0.00	0.00	0.00	0.00	0.00	0.00	0.00	0.00	0.00	0.00	0.00	2,917.00
3525 * G.R.I.P. State Grant Fund	175,000.00	0.00	00'0	00.0	0.00	0.00	0.00	0.00	0.00	0.00	0.00	0.00	175,000.00
4800 * Jeff Co Construction	38,430.76	0.00	0.00	19.49	0.00	0.00	0.00	0.00	0.00	0.00	(0.29)	00.0	38,449.96
4801 * Jeff Co Courthouse Bidg	534.02	0.00	00'0	0.24	0.00	0.00	0.00	0.00	0.00	0.00	0.00	0.00	534.26
4802 Municipal Special Projects	00'0	0.00	0.00	00:00	0.00	0.00	0.00	0.00	0.00	00'0	0.00	0.00	0.00
5800 Co Library - Capt Imp	00'0	0.00	0.00	1,889.72	7,742.95	0.00	0.00	0.00	0.00	0.00	(155.34)	(9,477.33)	0.00
6000 Treasurer's Commission	00.00	0.00	0.00	00.00	0.00	81,558.60	0.00	0.00	(81,558.60)	0.00	0.00	00.00	0.00
6002 10% Holdback	4,454,306.19	0.00	0.00	1,626.72	31,358.59	0.00	0.00	0.00	(4,366,325.10)	(120,966.40)	00.0	00.0	0.00
6003 Property Tax Relief Fund	00:00	403.72	0.00	00'0	0.00	0.00	0.00	00:00	0.00	(403.72)	0.00	00'0	0.00
6004 Delinquent Personal Tax	00'0	0.00	0.00	0.00	373,410.18	0.00	00.00	0.00	0.00	(373,410.18)	00.0	00:0	0.00
6005 Delinquent Real Estate Tax	0.00	00:00	0.00	0.00	200,589.60	0.00	0.00	00'0	00.00	(200,589.60)	0.00	0.00	0.00
F													

Jefferson County Treasurer

Parameters: Date Range: 12/1	12/1/2021-12/31/2021	Selected Funds:	151	✓ Summary	2								
Fund - Revenue Code	Beginning Balance	Cash Receipts	Void Checks	Transfer In	Tax Transfer In	Com	Void Receipts M	Void Receipts Warrants Paid	Transfer Out	Tax Transfer Out	Com Charged	Other Checks	Ending Balance
6007 State Land Redemption	0.00	37,783.68	0.00	00.00	0.00	0.00	00.0	00'0	00.00	(37,783.68)	0.00	00.0	00'0
6009 * Law Library	128,447.12	6,002.21	0.00	1,488.76	0.00	0.00	0.00	(1,367.62)	0.00	0.00	(110.83)	00'0	134,459.64
6010 Jefferson Co. Admin Of Justice	0.00	25,455.68	0.00	3,910.94	0.00	0.00	0.00	0.00	(19,615.37)	0.00	(509.11)	(5,331.20)	3,910.94
6011 Interest Earned	0.00	9,144.89	0.00	00'0	0.00	0.00	(1,481.08)	0.00	(7,663.81)	0.00	0.00	00.0	0.00
6013 Common School - Unapportioned	0.00	00'0	0.00	00.00	0.00	0.00	0.00	00'0	0.00	00'0	0.00	0.00	0.00
6016 County Fire Protection Premium Tax Fund	x Fund 0.00	29,746.30	0.00	00:0	0.00	0.00	0.00	00'0	00'0	00.0	0.00	(29,746.30)	0.00
6017 Co Sheriff's Office Fund	0.00	28,494.69	0.00	00'0	0.00	0.00	00'0	00:00	00'0	0.00	0.00	(28,494.69)	0.00
6400 Advance Tax Collector	730,000.00	442,320.01	0.00	4,357,458.20	339,470.28	0.00	0.00	00.00	00:00	(5,619,248.49)	0.00	0.00	250,000.00
6407 Delinquent Lot Clearance	0.00	0.00	0.00	0.00	48.23	0.00	00.0	0.00	0.00	(48.23)	0.00	0.00	0.00
6408 Delinquent Utility Tax	0.00	00.0	0.00	00:00	0.00	0.00	00:0	0.00	00'0	00.00	0.00	0.00	0.00
6409 Delinquent Improvement Tax	0.00	00:0	0.00	00'0	1,249.72	0.00	00.0	0.00	0.00	(1,249.72)	00'0	00'0	0.00
6410 Tax Protest Fund	0.00	00'0	0.00	00:00	00'0	0.00	00:00	0.00	0.00	00'0	0.00	0.00	0.00
6600 Pine Bluff - General	164.56	0.00	0.00	3,597.69	128,432.88	0.00	00'0	0.00	00'0	0.00	(321.90)	(131,873.23)	00'0
6601 Pine Bluff - Road	49.11	0.00	0.00	1,070.35	38,961.19	0.00	0.00	0.00	0.00	0.00	(97.66)	(39,982.99)	0.00
6602 Pine Bluff - Library	52.38	0.00	0.00	1,142.12	41,195.57	0.00	0.00	0.00	0.00	0.00	(103.26)	(42,286.81)	0.00
6603 Pine Bluff - Policemen	32.72	00:00	0.00	712.62	25,629.23	00'0	00.00	0.00	0.00	0.00	(64.22)	(26,310.35)	0.00
6604 Pine Bluff - Firemen	32.72	0.00	0.00	712.62	25,629,23	0.00	00.00	0.00	00'0	0.00	(64.22)	(26,310.35)	0.00
6605 Pine Bluff - Bonds	0.00	0.00	0.00	0.00	0.00	00.00	0.00	00:00	00'0	00.00	0.00	0.00	0.00
6606 Pine Bluff Lib - Capt Imp	0.00	0.00	00'0	2,088.28	75,870.82	0.00	00'0	00:00	0.00	0.00	(190.14)	(77,768.96)	0.00
6610 Altheimer - General	1.22	0.00	0.00	57.70	4,763.51	00.00	00'0	0,00	0.00	00:00	(11.93)	(4,810.50)	0.00
6611 Altheimer - Road	0.37	0.00	0.00	17.29	1,432.80	0.00	00'0	0.00	(0.11)	00'0	(3.57)	(1,446.78)	0.00
6620 Humphrey - General	0.26	0.00	0.00	10.07	251.43	0.00	00'0	0.00	0.00	0.00	(0.63)	(261.13)	0.00
6630 Redfield - General	3.73	0.00	0.00	163.71	5,897.58	0.00	0.00	0.00	0.00	0.00	(14.79)	(6,050,23)	0.00
6631 Redfield - Road	1.12	0.00	0.00	49.13	1,783.27	0.00	0.00	0.00	0.00	0.00	(4.46)	(1,829.06)	0.00
6640 Sherrill - General	0.14	0.00	0.00	4.13	94.31	0.00	0.00	0.00	00:00	0.00	(0.23)	(98.35)	0.00
6650 Wabbaseka - General	0.37	0.00	0.00	8.75	181.93	00'0	0.00	00:00	0.00	00:00	(0.45)	(190.60)	0.00
6660 White Hall - General	34.62	0.00	0.00	832.52	28,675.98	00'0	00.00	0.00	0.00	00'0	(71.88)	(29,471.24)	0.00
6661 White Hall - Road	10,40	00'0	00'0	249.86	8,662.03	00'0	00'0	0.00	0.00	00.00	(21.72)	(8,900.57)	00'0
6700 Pine Bluff SD 3	1,370,16	109,391,54	00'0	27,399.69	974,507.42	0.00	00:00	(109,391,54)	0.00	0.00	(2,442.72)	(1,000,834.55)	0.00

Jefferson County Treasurer

Page 4 of 6

General Ledger Balances by Fund -- Month 12 (FY2021)

Parameters: Date Range:	12/1/2021-12/31/2021	Selected Funds:	. 151	✓ Summary	یَ								
Fund - Revenue Code	Beginning		Void		Tax Transfer	Com	Void	:		Tax Transfer	Com	Other	Ending
6710 Dollarway SD 2	526,15	42.446.80	Onecks 0.00	9.526.42	356.678.91	o.00	Receipts W	Receipts Warrants Paid 0.00 (42,446.80)	ranster Out	0.00	(894.02)	(365.837.46)	Balance
6720 Altheimer Unified SD 22	00'0		0.00	4.25	00'0	0.00	00.00	00'0	0.00	0.00	0.00	(4.25)	0.00
6730 Watson Chapel SD 24	210.95	42,372.10	0.00	7,111.87	237,300.78	0.00	0.00	(42,372.10)	00'0	0.00	(594.74)	(244,028.86)	0.00
6740 White Hall SD 27	919.96	188,799.27	0.00	24,626.42	1,048,503.21	0.00	00'0	(188,799.27)	0.00	0.00	(2,627.40)	(1,071,422.19)	00.00
6750 Humphrey-DeWitt SD	47.78	983.63	00'0	813.87	26,643.92	0.00	0.00	(983.63)	(0.51)	0.00	(66.81)	(27,438.25)	00.00
6760 Arkansas Co SD 1	00'0	00.00	00'0	0.00	00'0	0.00	0.00	00:00	0,00	0.00	0.00	0.00	00.00
6800 Cousart Bayou	4,19	00'0	0.00	35.08	2,152.02	0.00	0.00	0.00	0.00	0.00	(2.79)	(2,188.50)	00'0
6801 Drainage District #4	0.64	00.00	00'0	3.01	175.90	0.00	00.00	0.00	0.00	0.00	(0.23)	(179.32)	00'0
6802 Drainage District #7	0.35	0.00	00'0	2.65	158.90	0.00	0.00	0.00	0.00	0.00	(0.20)	(161.70)	00.0
6803 Farrelly Lake Levee Dst	3.43	00'0	0.00	20.07	1,168.87	0.00	0.00	0.00	0.00	0.00	(1.53)	(1,190.84)	00.0
6804 Five Forks Drainage Dst	1.07	0.00	00.00	5.10	307.17	0.00	00'0	0.00	0.00	00'0	(0.40)	(312.94)	00.0
6805 Flat Bayou Drainage Dst	1.26	0.00	0.00	12.89	750.19	0.00	0.00	0.00	0.00	0.00	(0.98)	(763.36)	0.00
6806 Frenchtown-Auburn Levee	3.12	0.00	00.00	24.54	1,444.04	0.00	0.00	0.00	0.00	0.00	(1.88)	(1,469.82)	0.00
6807 Grady-Gould Watershed	0.17	00.00	0.00	2.85	222.01	0.00	0.00	0.00	0.00	0.00	(0.29)	(224.74)	00.00
6808 Harding Drainage Imp Dst	1,40	0.00	0.00	18.12	1,269.48	0.00	0.00	0.00	0.00	00:00	(1.64)	(1,287.36)	00:00
6810 Levee District #3	0.50	0.00	00'0	3.20	186.54	0.00	0.00	0.00	0.00	00.0	(0.24)	(190.00)	00:00
6811 New Gascony Levee Dst	1.45	0.00	0,00	8.60	502.91	00.00	0.00	00.00	00.00	00:00	(0.65)	(512.31)	0.00
6812 Pinewood Sewer Imp Dst	0.53	0.00	0.00	13.40	877.41	0.00	0.00	0.00	00.00	00.00	(1.14)	(890.20)	0.00
6813 Plum Bayou Levee Dst	8.58	0.00	0.00	85.77	4,943.25	0.00	0.00	00.00	0.00	0.00	(6.45)	(5,031.15)	0.00
6814 Plum Bayou Irrigation Dst	0.48	1,923.16	0.00	7.79	358.63	0.00	0.00	00'0	00'0	(1,923.64)	(0.47)	(365.95)	0.00
6815 Salt Bayou Drainage Dst	0.91	0.00	0.00	12.80	2,322.78	0.00	0.00	00'0	0.00	00'0	(3.02)	(2,333.47)	0.00
6817 Sub Dst 1 - Bradley Slough	0.80	0.00	0.00	6.43	745.75	0.00	0.00	00'0	0.00	00'0	(0.97)	(752.01)	00'0
6818 Suburbia Sewer Imp #11	5,290.79	0.00	0.00	8.03	337.60	0.00	0.00	0.00	0.00	0.00	(0.44)	0.00	5,635.98
6819 Timber Tax	5.06	0.00	0.00	40.79	1,943.74	0.00	0.00	0.00	0.00	0.00	(2.54)	(1,987.05)	0.00
6820 Waterloo Drainage Dst	1.57	0.00	0.00	13.99	801.92	0.00	0.00	0.00	0.00	00.00	(1.04)	(816.44)	0.00
6821 Bayou Meto Water Mgmt Imp Dist	Dist 5.93	0.00	0.00	61.37	3,426.30	0.00	0.00	00.00	00'0	00'0	(4.46)	(3,489.14)	0.00
6822 Country Estates POI Dist	0,00	0.00	0.00	00.0	00.00	0.00	0.00	00'0	00'0	00'0	0.00	0.00	00:0
6823 Sewer Improvement Dst #39	0.00	00'0	0.00	00'0	0.00	0.00	0.00	00:0	0.00	0.00	0.00	0.00	0.00
6824 Village At Redfield Project	0.13	00'0	0.00	13.43	1,049,34	00.0	0.00	0.00	0.00	0.00	(1.35)	(1,061.55)	0.00
i .													

Jefferson County Treasurer

Parameters: Date Range: 12/1/2021-12/31/2021 Selected Funds: 151	12/1/2021-12/31/2021	Selected Funds:	151	✓ Summary								
Fund - Revenue Code	Beginning	Cash	Void	Transfer Ta	Tax Transfer	Com	Void		Tax Transfer	Сош	Other	Ending
	Balance	Receipts	Checks	드	ıı	Earned	Receipts Warrants Paid Transfer Out	Transfer Out	Ont	Charged	Checks	Balance
6825 Long Lake Drn Dst	00'0	0.00	24.58	0.02	1.54	0.00	0.00 0.00	00:0	0.00	00.00	(26.14)	0.00
6826 Linwood Moscow FD Residential	ial 0.00	0.00	0.00	5.99	577.50	0.00	0.00 0.00	0.00	0.00	(0.75)	(582.74)	0.00
6827 Linwood Moscow FD Commercial	cial 0.00	0.00	0.00	3.41	307.50	0.00	0.00	00'0	0.00	(0.40)	(310.51)	0.00
6828 Southeast FD Residential	0.00	0.00	0.00	11.78	1,018.50	0.00	0.00 0.00	0.00	0.00	(1.32)	(1,028.96)	0.00
6829 Southeast FD Commercial	00'0	0.00	0.00	5.17	470.00	0.00	0.00 0.00	0.00	0.00	(0.61)	(474.56)	0.00
6830 Tucker Lake Levee Drainage Dist	ist 0.00	00'0	0.00	21.58	1,475.36	0.00	0.00 0.00	00.00	0.00	(0.21)	(1,496.73)	0.00
Totale for All Europe		\$3,436,272.53	\$\$	\$5,780,869.61		\$81,558.60	(\$4,295,426.52)		(\$6,457,037.44)	\$)	(\$3,223,631.26)	
entin I III io	24,234,633.76		\$10,989.74	9\$	6,457,037.44		(\$1,481.08)	(\$5,780,869.61)		(\$81,558.60)		20,161,357.17

Jefferson County Treasurer